The Disaster Center is dedicated to the idea that disaster mitigation is cost effective and individuals pursuing their own interest are the greatest potential force for disaster reduction.

Please consider making a small donation to the Disaster Center



When disaster mitigation is cost effective, we are on the road to bringing disasters to an end.



FEMA

Daily Operations Briefing

Friday, November 23, 2018 8:30 a.m. EST

Significant Activity – Nov 22-23



Significant Events:

CA Wildfires

Tropical Activity:

- Atlantic Disturbance 1: Low (30%)
- Eastern Pacific No new tropical cyclones are expected during the next 5 days
- Central Pacific No new tropical cyclones are expected during the next 5 days
- Western Pacific No activity affecting U.S. interests

Significant Weather:

- Winter Storm Warning & Flash Flood Watch Northern CA and Pacific Northwest
- Debris Flow possible Northern CA and Pacific Northwest
- · Air Quality and Air Stagnation Alerts continue over portions of CA, WA, and ID
- Heavy Snow possible Sierra and Cascade mountains, Great Lakes, and the Northeast

Declaration Activity:

- Major Disaster Declaration request CT
- Amendment No. 1 to FEMA-4403-DR-KS

Wildfire Summary



Fire Name	FMAG	Acres	Percent	Evacuations	Structures (Fatalities		
(County)	Number	Burned	Contained	(Residents)	Threatened	Damaged	Destroyed	/ Injuries
California (2)								
Camp (Butte)	5278-FM-CA Nov 8, 2018	153,336	95% (+10%)	Mandatory (35,460)	0	750 (499 homes)	18,663 (13,917 homes)	84 / 3
Woolsey (FINAL) (Ventura / Los Angeles)	5280-FM-CA Nov 9, 2018	96,949	100%	Lifted	0	364 (284 homes)	1,643 (1,195 homes)	3/3

Wildfires – California



Current Situation:

Flash Flood Watches in effect: up to six inches of rain forecast through Saturday morning for burn scars areas from current and recent fires. Main focus of concern is debris flow through burn scar areas. Winter Storm Warning: 10-18 inches of snow, with localized areas up to 30 inches in higher elevations through today. Air Quality and Air Stagnation Alerts continue.

Lifeline Impacts:

Food, Water, and Sheltering:

- 18 shelters / 1,080 occupants (ARC Midnight Shelter Count, Nov 23)
- · Boil water notices remain

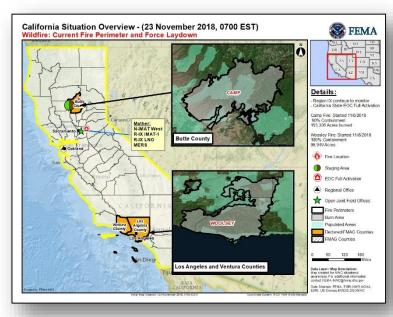
<u>Health & Medical:</u> HHS reports Norovirus appears to be under control

Energy (Power & Fuel): 14.2k customers without power*

<u>Communications:</u> Service unstable due to damaged infrastructure

<u>Hazardous Waste:</u> Cleanup complicated by hazardous household waste





*Customer outage data is provided by the Department of Energy's EAGLE-I system as of 6:00 a.m. EST. Comprehensive National coverage of service providers is not available.

Wildfires – California



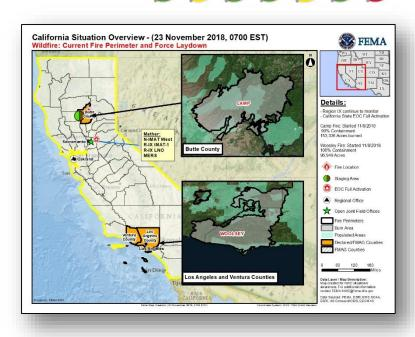
Response:

State/Local:

- Governor declared State of Emergency impacted counties
- National Guard and EMAC activated
- CA EOC at Full activation

FEMA Response:

- Declarations: Three FMAGs, EM-3409-CA, and DR-4407-CA approved
- NWC and Region IX RWC at Steady State, continue to monitor
- N-IMAT West, Region IX IMAT-1 and LNO deployed to CA EOC
- NVOADs, FBI, HHS, and NTSB: Advise & assist fatality management
- · HQ ISB team and MERS assets deployed
- DRC open; planning for two additional, and mobile DRCs
- IA Registrations: 18,176 (Open Disaster IA, as of 7:33 a.m. EST, Nov 23)



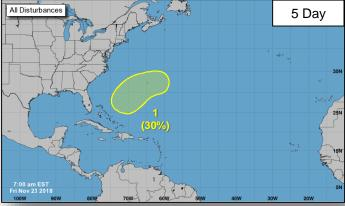
Tropical Outlook – Atlantic

Disturbance 1 (as of 7:00 a.m. EST)

- Expected to develop off the southwestern Atlantic by Saturday
- System will possibly acquire subtropical characteristics by Sunday
- Formation chance through 48 hours: Low (near 0%)
- Formation chance through 5 days: Low (30%)

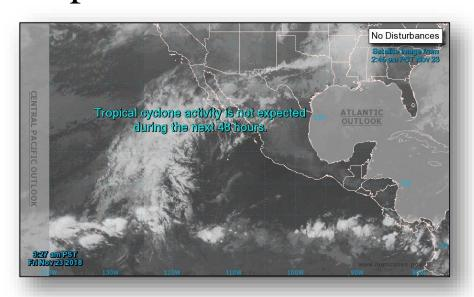






Tropical Outlook – Eastern Pacific





Central Pacific

No Disturbances


No Dis

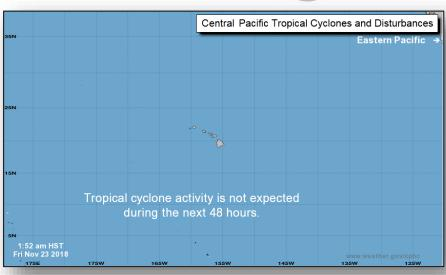
48 Hour Outlook

5 Day Outlook

Tropical Outlook – Central Pacific





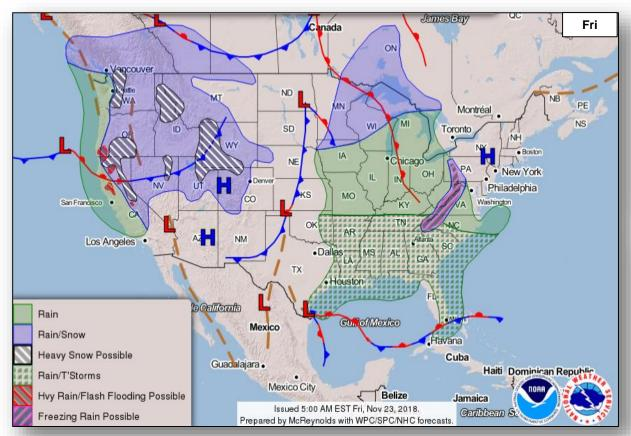


48 Hour Outlook

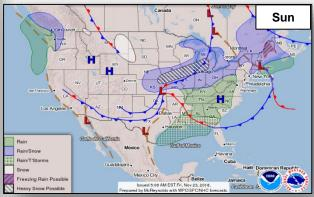
5 Day Outlook

National Weather Forecast



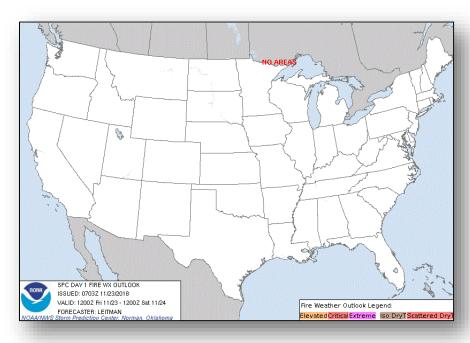


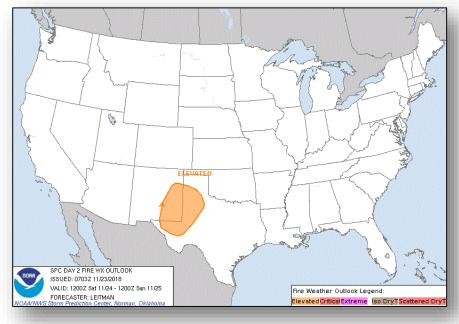




Fire Weather Outlook



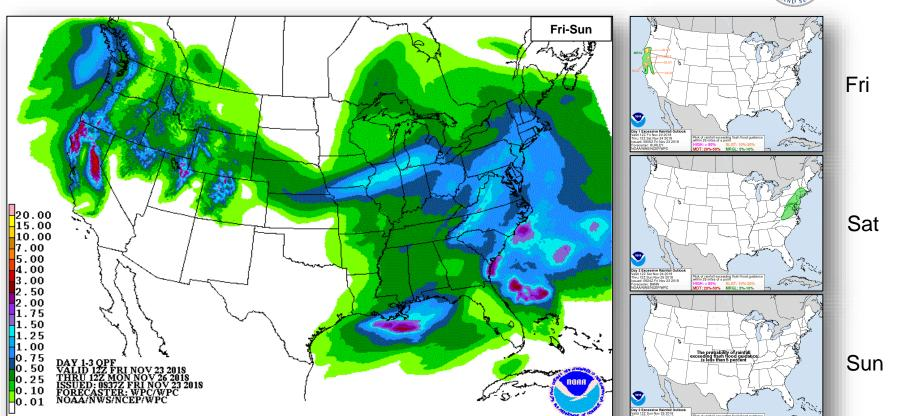




Friday Saturday

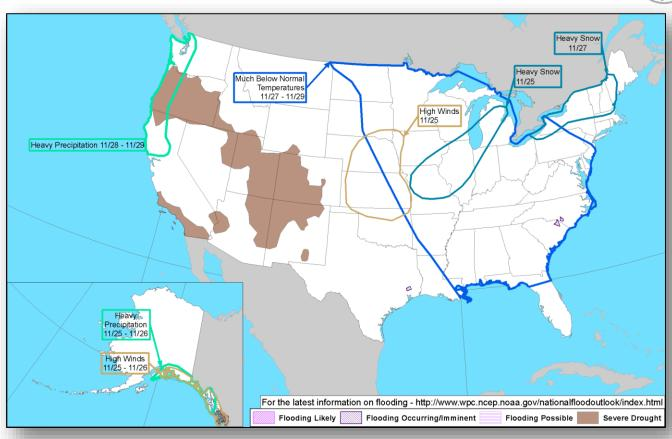
Precipitation / Excessive Rainfall Forecast





Hazards Outlook – Nov 25-29





Joint Preliminary Damage Assessments



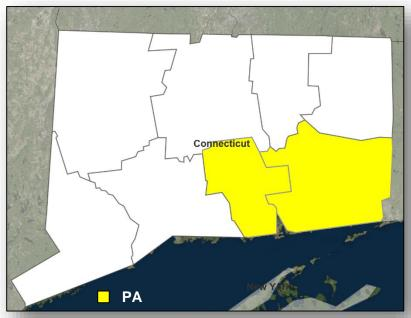
Region State / Location		Event	IA / PA	Number o	f Counties	Start – End
		Event	IA/PA	Requested	Completed	Start - End
	СТ	Severe Storms and Flooding	IA	0	0	N/A
ı	Ci	September 25, 2018		2	0	11/05 – TBD
III	VA	Hurricane Michael	IA	0	0	N/A
""	VA	October 10-11, 2018	PA	39	29	10/29 – TBD
1)/	NC	Hurricane Michael	IA	0	0	N/A
IV NC	October 10-12, 2018	PA	20	3 (+2)	11/19 – TBD	
VI	TX	Flooding	IA	3	3	10/31 – 11/05
VI	1/	September 10, 2018 and continuing	PA	54	19 (+2)	10/29 – TBD
\/II	IA	Flooding, Tornadoes, and Severe Weather	IA	0	0	N/A
VII	IA	August 28 to October 27, 2018	PA	17	0	TBD

Declaration Request

Connecticut

- The Governor requested a Major Disaster Declaration on November 20, 2018
- For Severe Storms and Flooding during the period of September 25-26, 2018
- Requesting:
 - Public Assistance for two counties
 - Hazard Mitigation statewide





Disaster Requests & Declarations



Declaration Requests in Pro	Requests APPROVED (since last report)	Requests DENIED (since last report)				
6	IA	PA	НМ	Date Requested	0	0
TX – DR Severe Storms and Flooding	Х	Х	Х	October 30, 2018		
PA – DR Severe Storms and Flooding	Х	х	Х	November 2, 2018		
Tohono O'odham Nation – DR Remnants of Tropical Storm Rosa		х	Х	November 8, 2018		
MA – EM Gas Explosion and Fire		х		November 9, 2018		
KS – DR Severe Storms, Straight-line Winds, and Flooding		х	Х	November 14, 2018		
CT – DR Severe Storms and Flooding		Х	X	November 20, 2018		

Disaster Amendments



Amendment	Date Issued	Action
Amendment No. 1 to FEMA-4403-DR-KS	November 21, 2018	Appoints a new FCO

Readiness – Deployable Teams and Assets



Resource	Force Strength	Available	Deployed	Other	Cadres with 25% or Less Availability
IM Workforce	12,462 🛕	2,230 🛦 18%	6,529 ▼		DSA 17% (146/851); EA 23% (127/555); EHP 6% (24/439); ER 0% (0/43); FL 17% (27/161); FM 21% (59/276); HM 11% (108/1,023); HR 10% (25/247); IT 11% (73/645); LOG 9% (110/1,247); OPS 14% (37/262); PA-NEW 7% (144/2,050); PLAN 11% (39/348); SAF 5% (3/58); SEC 3% (4/118)
National IMATs* (1-2 Teams)	East : Composite: West:	Available Available Deployed		JFO: Sacram IMATs: N-W	S. Samaniego Ento, CA JFO: James Stephenson JFO: Madison, WI JFO: Madison, WI JFO: Madison, WI JFO: Steven W. Johnson JFO: Steven S. Ward JFO: Steven S. Ward JFO: Steven S. Ward JFO: Albany, NY Staging Area JFOs: 16 DRs: 49 ENG. St.
Regional IMATs (≤ 3 Teams)	Assigned: Available: PMC / NMC: Deployed:	13 1 4 8			Deployed Teams (Location) 4374-DR-MD 4376-DR-MD FCO: Emily Bresili
National ISBs (0 Teams)	Team A Team B Team C	Deployed Deployed Deployed	4396-DR-CNMI		4401-DR-VA FCO: Donald Keldsen JFO: Glen Allen, VA
US&R (>66%)	Assigned: Available: PMC / NMC: Deployed:	28 20 8 0	4398-DR-GU 4404-DR-CNMI FCO: Benigno Be JFO: Saipan, MP Mangkhut / Yut IMATs: RVII, RIX ISB Teams; MER	u -2; RIX LNOs;	4393-DR-NC FCO: Albert Lewis JPO: Durham, NC IMATs: RIV-1, RVIIII 4394-DR-SC FCO: Elizabeth Turner
MERS (>66%)	Assigned: Available: PMC / NMC: Deployed:	36 33 0 3		ুহুঠার	FO: Columbia, SC 4400-DR-GA FCO: Manny J. Toro JFO: East Point, GA RV IMAT; RIV LNO
FCO (≥3 Type I)	Assigned: Available: PMC / NMC: Deployed:	30 7 0 23	300	uam	4395-DR-HI 4395-DR-HI 4396-DR-AL FCO: Gerard M. Stolar JFO: TSD JFO: TSD JFO: Orlando, FL IMATS: RII, RIV-2, RIV LNO MERS MESS MESS MESS MESS MESS MESS MESS
FDRC (≤1)	Assigned: Available: PMC / NMC: Deployed:	13 5 0 8	As of 3:00 a.m. E	ST Nov 23, 2018 Crea	JFO: Honolulu, HI

^{*} B-2 Status: Assemble ≤ 2-hrs, On Site ≤ 18-hrs; B-48 Status: Assemble and deploy ≤ 48hrs; Charlie Status: No team assemble time requirement

FEMA Readiness – Activation Teams



Status		Activated Team	Activation Level	Activation Times	Reason / Comments
NWC (5 Teams)	Steady State				
NRCC (2 Teams)	Steady State				
HLT	Activated				
RWC / MOCs (10 Regions)	Steady State				
RRCCs (10 Regions)	Steady State				

Backup Regions: VI, X, and VIII



FEMA's mission is helping people before, during, and after disasters.