The Disaster Center is dedicated to the idea that disaster mitigation is cost effective and individuals pursuing their own interest are the greatest potential force for disaster reduction.

Please consider making a small donation to the Disaster Center



When disaster mitigation is cost effective, we are on the road to bringing disasters to an end.



FEMA

Daily Operations Briefing

Tuesday, December 31, 2019

8:30 a.m. EST

National Current Operations & Monitoring



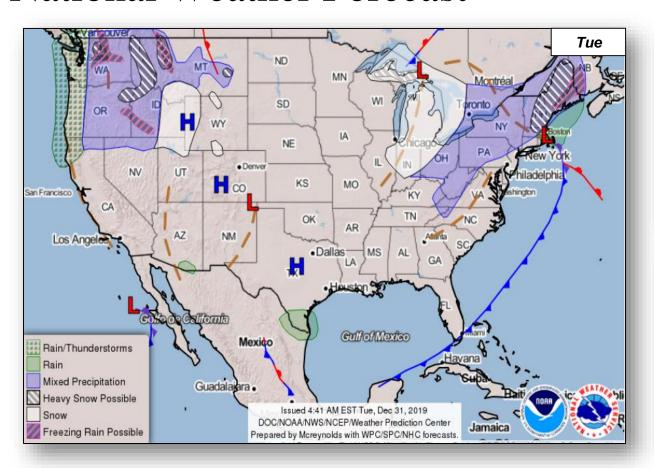
Significant Incidents or Threats:

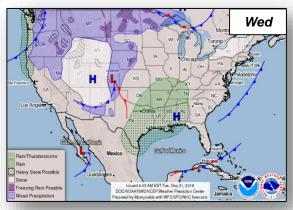
Major Winter Storm – Pacific Northwest, Great Lakes, Northeast, and New England

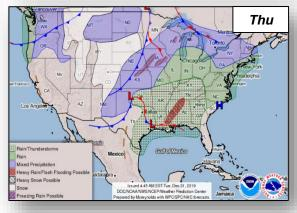
Declaration Activity: None

National Weather Forecast



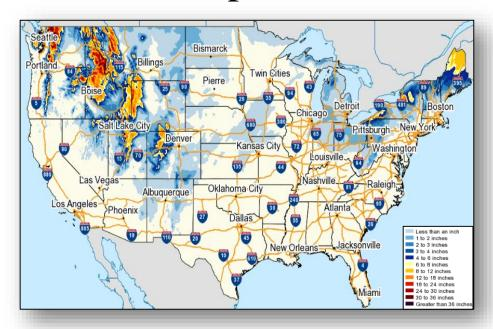






Winter Precipitation Outlook







Forecast Snowfall

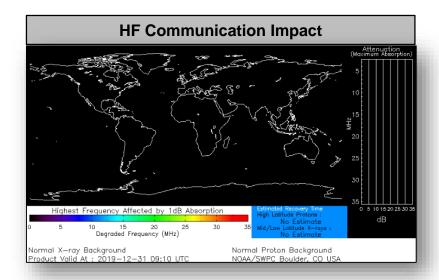
Forecast Ice Accumulation


Space Weather



	Space Weather Activity	Geomagnetic Solar Radiation		Radio Blackouts	
Past 24 Hours	None	None	None	None	
Next 24 Hours	None	None	None	None	

For further information on NOAA Space Weather Scales refer to: http://www.swpc.noaa.gov/noaa-scales-explanation





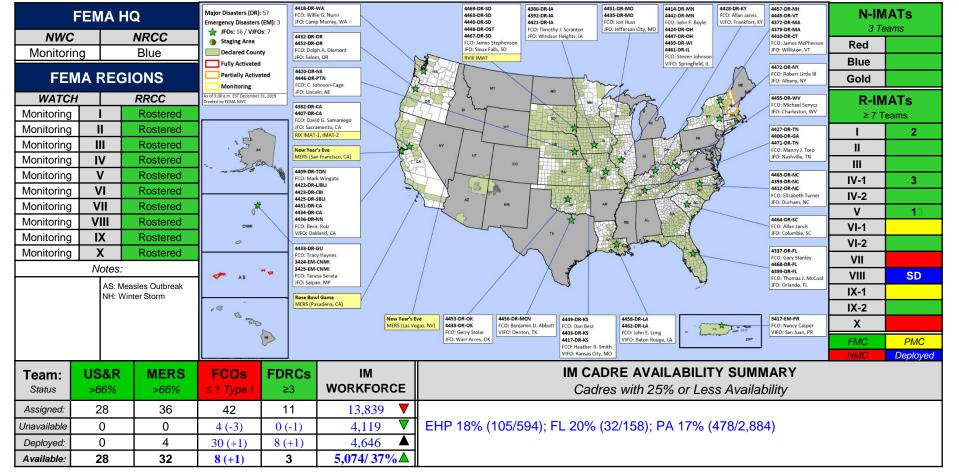
Declaration Requests in Process – 5



State / Tribe / Territory – Incident Description	Туре	IA	РА	НМ	Requested
AK – Swan Lake Fire	DR		Х	Х	Nov 25
NE – Severe storms, Tornados, Straight-line, Winds and Flooding (APPEAL)	DR	Х	Х	Х	Oct 21/Dec 4
ND – Flooding	DR		Х	Х	Dec 13
AR – Severe Storm, Straight-line Winds, and a Tornado	DR		Х	Х	Dec 18
VT – Severe Storm and Flooding	DR	Х	Х	Х	Dec 20

FEMA Common Operating Picture

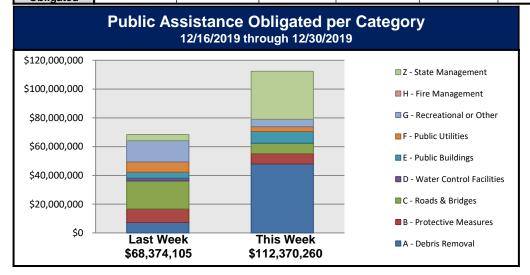




Public Assistance Grant Program



		PA Project Worksheets Obligated								
	Emerger	in past week, as of 12/30/19 at 1500 EDT Emergency Work Permanent Work								
PA Category	A - Debris Removal	B - Protective Measures	C - Roads & Bridges	D - Water Control Facilities	E - Public Buildings	F - Public Utilities	G - Recreational or Other	H - Fire Managemen t	Z - State Management	Total
Number Of PWs Obligated	22	26	45	1	19	10	8	0	20	151
Federal Share Obligated	\$47,979,550	\$7,184,047	\$7,281,923	\$8,498	\$8,033,117	\$3,432,919	\$5,111,231	\$0	\$33,338,974	\$112,370,260

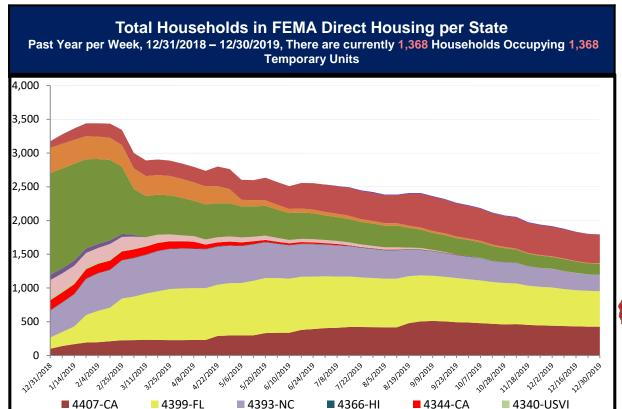


This weeks PA Highlights

- In 4337 FL
 - \$47 Million obligated for Category A Debris Removal
- In 4340 VI
 - \$19 Million obligated for Category Z State Management
- In 4339 PR
 - \$7 Million obligated for Category Z State Management

Direct Housing





DR	IA Declaration Date	IA Declaration Program End Date Date		
			(Weekly Change)	
4421-IA	3/23/2019	9/23/2020	1 (-1)	
4407-CA	11/12/2018	5/12/2020	427 (+1)	
4399-FL	10/11/2018	4/11/2020	526 (-5)	
4393-NC	9/14/2018	3/14/2020	241 (-3)	
4344-CA	10/10/2017	7/10/2019	1 (0)	
4339-PR	9/20/2017	9/20/2019	1 (0)	
4332-TX	8/25/2017	8/25/2019	163 (+2)	
4277-LA	8/14/2016	4/30/2019	8 (-1)	

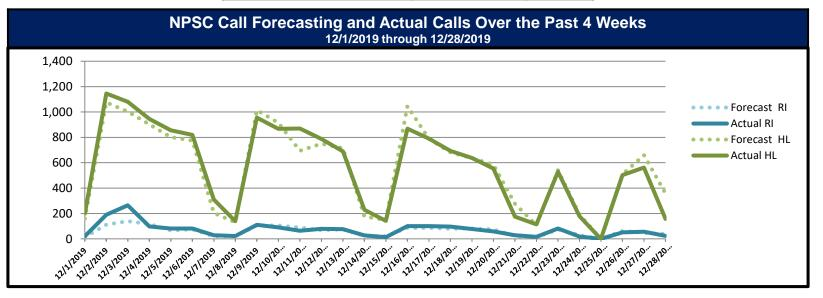


States with Currently Occupied Units

NPSC Call Activity



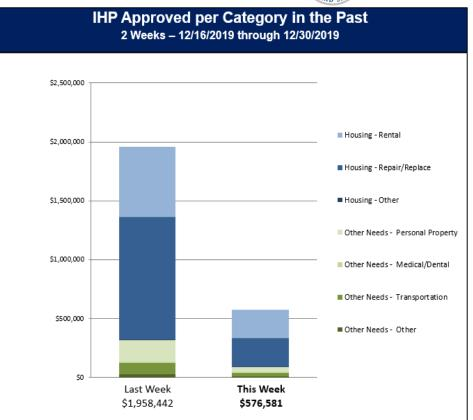
NPSC Call Activity in the Past Week					
12/22/2019 through 12/28/2019					
Call Type	Projected Calls Actual Ca				
Registration Intake:	265	247			
Helpline:	2,367	2,045			
Combined:	2,632	2,292			



Individual Assistance Activity



	Individuals and Households Program Activity As Of: 12/30/19						
		In Pas	t 7 Days	Cumi	ulative		
		Applicants Approved	Amount Approved	Applicants Approved	Amount Approved		
	4469-SD De	clared 11-18-	2019 End Of	Reg Period	01-17-2020		
	Housing Assistance		\$167,693.25	830	\$3,519,374.6 8		
Open	Other Needs Assistance		\$20,180.88	402	\$328,929.86		
Registratio	Total IHP	\$187	,874.13	\$3,848,304.54			
n Period	Average IHP			\$3,662			
	Total Max			HA	ONA		
	Grants			1	0		
	18 Declaration Open - C	ns IHP Progra Gosed Registr					
Other IHP Active	Housing Assistance		\$316,253.95				
Active	Other Needs Assistance		\$72,452.75				
	Total IHP	\$388,	706.70				
	Total IHP						
	Approved in Past Week	#F70	.580.83				





FEMA's mission is helping people before, during, and after disasters.