The Disaster Center is dedicated to the idea that disaster mitigation is cost effective and individuals pursuing their own interest are the greatest potential force for disaster reduction.

Please consider making a small donation to the Disaster Center



When disaster mitigation is cost effective, we are on the road to bringing disasters to an end.



## **FEMA**

## **Daily Operations Briefing**

Wednesday, February 6, 2019 8:30 a.m. EST

#### Significant Activity – Feb 5-6



**Significant Events: SOTUA** 

#### Significant Weather:

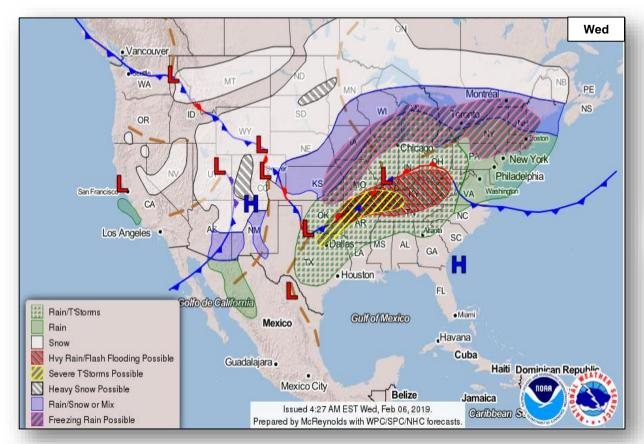
- Freezing rain possible Central Plains to Northeast
- Severe thunderstorms possible Southern Plains to Tennessee Valley
- Heavy rain and flash flooding possible Lower Mississippi Valley to Central Appalachians
- Critical and elevated fire weather Southern /Central Plains

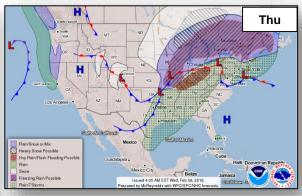
**Tropical Activity:** Western Pacific – No activity affecting U.S. interests

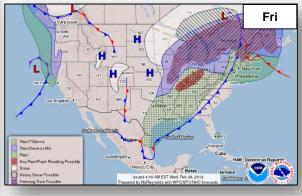
**Declaration Activity: None** 

#### National Weather Forecast



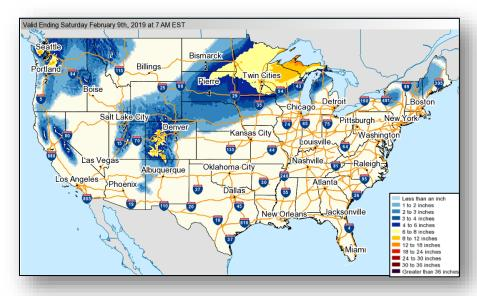






#### Winter Precipitation Outlook





Bismarck Billings. Portland Twin Cities Pierre Salt Lake City Pittsburgh New York Denver Las Vegas Oklahoma City Albuquerque Phoenix 0.01 to 0.10 inch 0.10 to 0.25 inch 0.25 to 0.50 inch 0.50 to 0.75 inch 0.75 to 1.0 inch 1.0 to 2.0 inch Greater than 2.0 inch

Valid Ending Saturday February 9th, 2019 at 7 AM EST

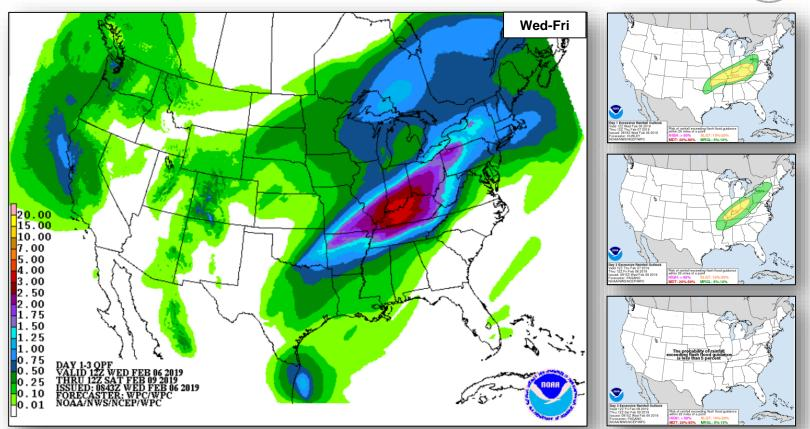
Seattle

Forecast Snowfall

Forecast Ice Accumulation

### **Precipitation Forecast**





Wed

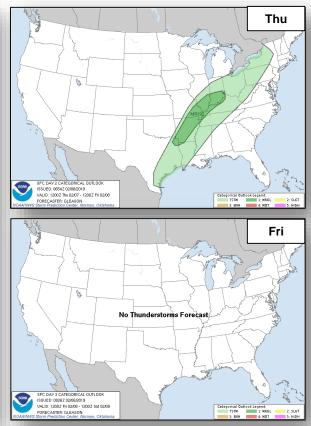
Thu

Fri

#### Severe Weather Outlook

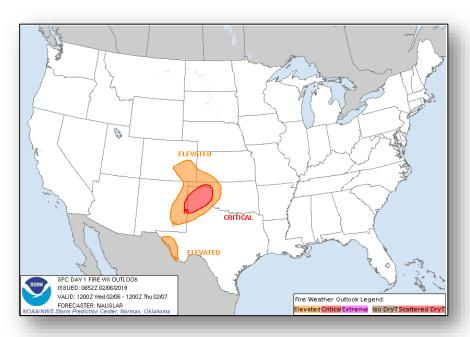


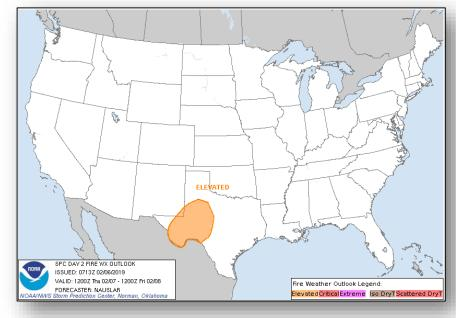




#### Fire Weather Outlook







Wednesday


Thursday


#### Space Weather



	Space Weather Activity	Geomagnetic Storms	Solar Radiation	Radio Blackouts
Past 24 Hours	None	None	None	None
Next 24 Hours	None	None	None	None

For further information on NOAA Space Weather Scales refer to: http://www.swpc.noaa.gov/noaa-scales-explanation





### Joint Preliminary Damage Assessments



Dogion	State / Location	Event	IA / PA	Number of Counties		Ctout Fuel
Region				Requested	Completed	Start – End
V	WA	Winter storms, high winds, flooding, mudslides, landslides, and tornado December 10 - 25, 2018	IA	0	0	N/A
X			PA	14	0	1/30 – TBD

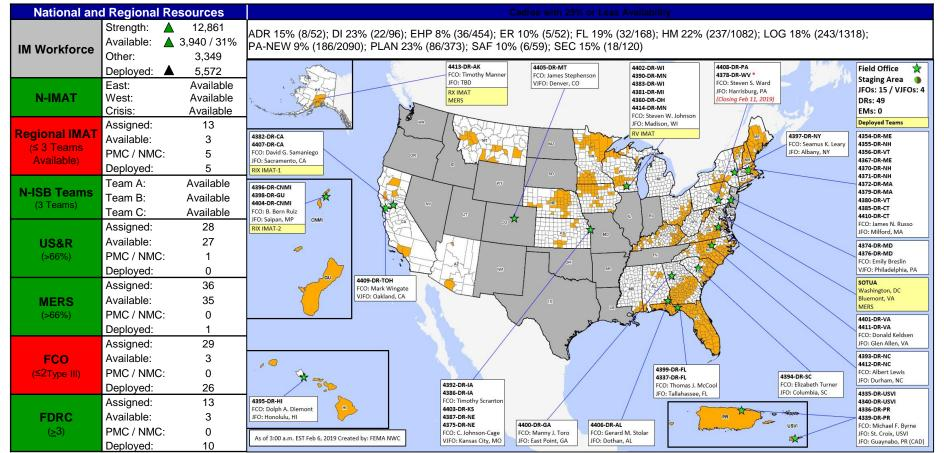
#### Disaster Requests & Declarations



Declaration Requests in Pr	Requests APPROVED (since last report)	Requests DENIED (since last report)				
4	IA	PA	НМ	Date Requested	0	0
LA – (Appeal) DR Flooding		Х	Х	October 26, 2018		
TX – DR Severe Storms and Flooding	Х	Х	Х	October 30, 2018		
KS – DR Severe Storms, Straight-line Winds, and Flooding		Х	Х	November 14, 2018		
VT – DR Severe Winter Storm		Х	Х	January 4, 2019		

#### Readiness – Deployable Teams and Assets





#### FEMA Readiness – Activation Teams



Status		Activated Team	Activation Level	Activation Times	Reason / Comments
<b>NWC</b> (5 Teams)	Steady State				
NRCC (2 Teams)	Available				Blue Team on standby
HLT	Available				
RWC / MOCs (10 Regions)	Steady State				
RRCCs (10 Regions)	Available				

Backup Regions: VI, VIII and I



# FEMA's mission is helping people before, during, and after disasters.