

# **FEMA**Daily Operations Briefing

Thursday, January 2, 2014 8:30 a.m. EST

#### Northeast Winter Storm

#### Situation

 Winter Storm Warnings/Watches/Advisories & Wind Chill Warnings/Advisories in effect from the Middle Mississippi Valley to the Northeast

#### Northeast:

- · 4-15 inches or more of snow forecast for most of the Northeast
- Snow totals of 10 inches or more are expected in parts of upstate New York and southern New England
- · Most of Long Island will experience blizzard conditions
- Low temperatures (near or below zero) & wind chill readings up to 20 below expected across much of upstate New York & New England
- Coastal Flooding & Storm Surge up to 1.5 feet forecast for New England

#### Mid-Atlantic:

4-8 inches expected throughout Pennsylvania

#### **Impacts**

Media reports numerous flight cancelations across impacted areas; FAA reporting normal operations

#### Response

#### State/Local

- NJ ROIC activated to Level II (Enhanced Operations) at 6:00 a.m. EST
- NY SEOC activating to Level III (Partial Activation) at 10:00 a.m. EST; NYC at 3:00 p.m. EST
- All other State EOCs at Normal Operations

#### FEMA

- NWC at Watch/Steady State; NRCC not activated
- RWCs at Watch/Steady State; RRCCs not activated
- · There are no request for FEMA Assistance





# Disaster Requests & Declarations



Declaration Requests in Process	Requests APPROVED (since last report)	Requests DENIED (since last report)	
3	Date Requested	0	0
AR – Winter Storm (December 5-8, 2013)	December 23, 2013		
IN – Severe Storms, Straight-line Winds & Tornadoes (Appeal) (November 17, 2013)	December 23, 2013		
AK – Flooding (October 27-28, 2013)	December 27, 2013		

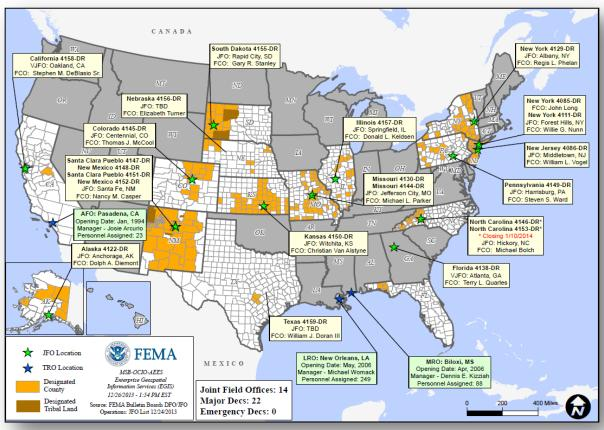
# Joint Preliminary Damage Assessments



Pagion	State /	Event	IA/PA	Number of	Start – End		
Region Location		Event	IAVFA	Requested	Complete	Start - End	
VI	OK	Winter Weather Dec 5, 2013 & continuing	PA	6	5	12/19-1/6	

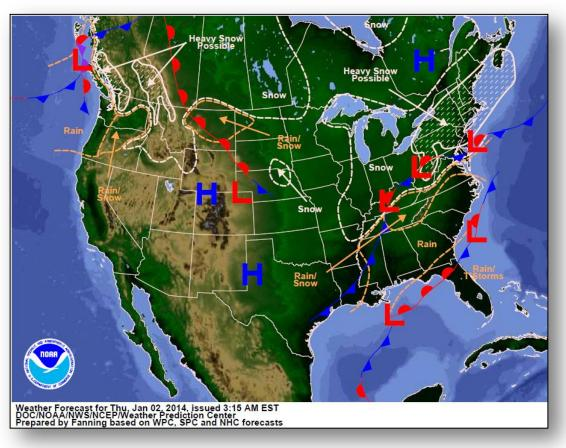
## Open Field Offices as of January 2, 2014





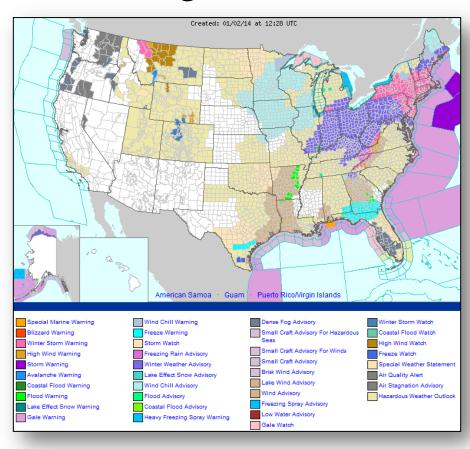
## National Weather Forecast





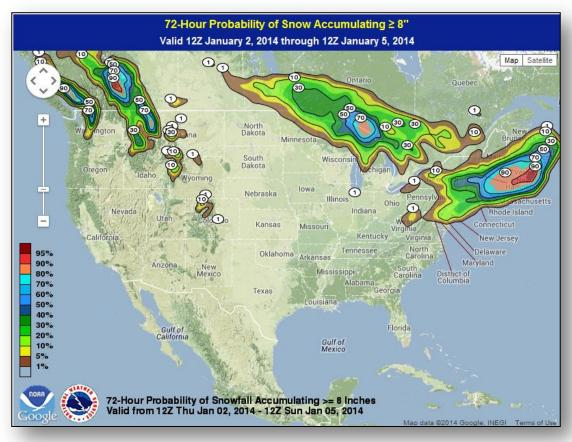
# Active Watches/Warnings





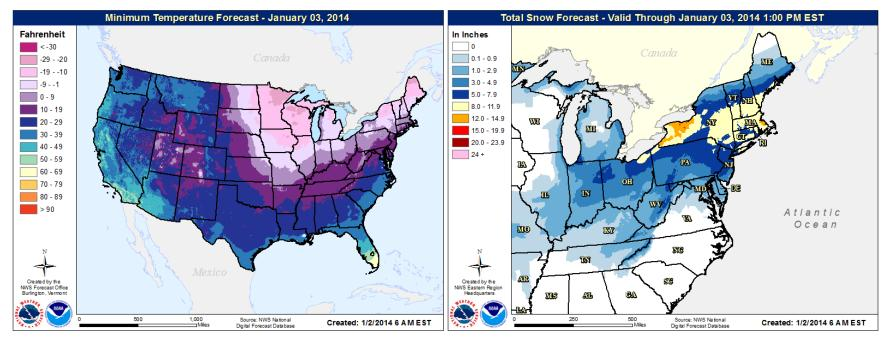
## 72–Hour Snow Probabilities





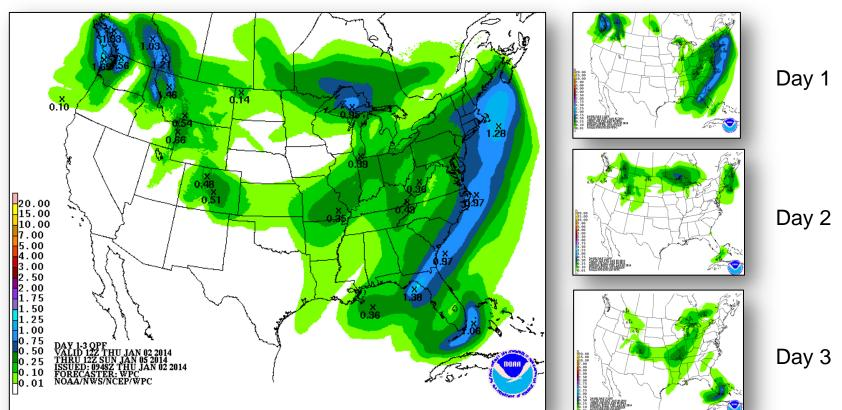
## Northeast Winter Storm





# Precipitation Forecast – 3 Day





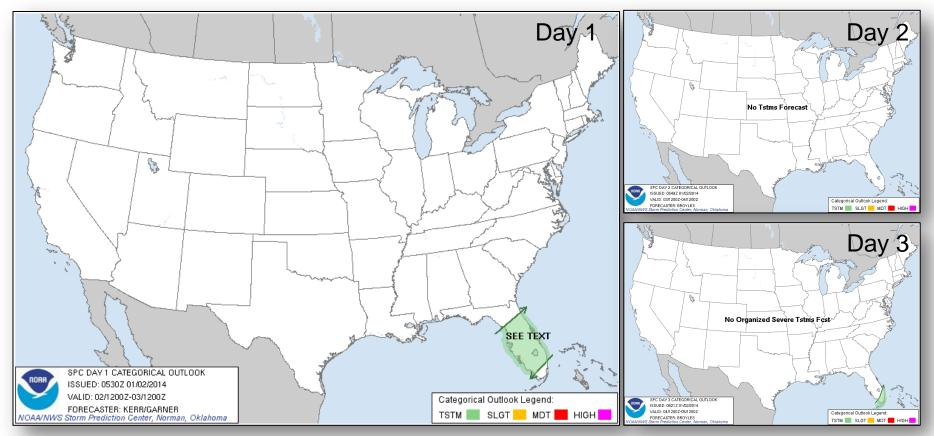
# River Forecast – 7 Day





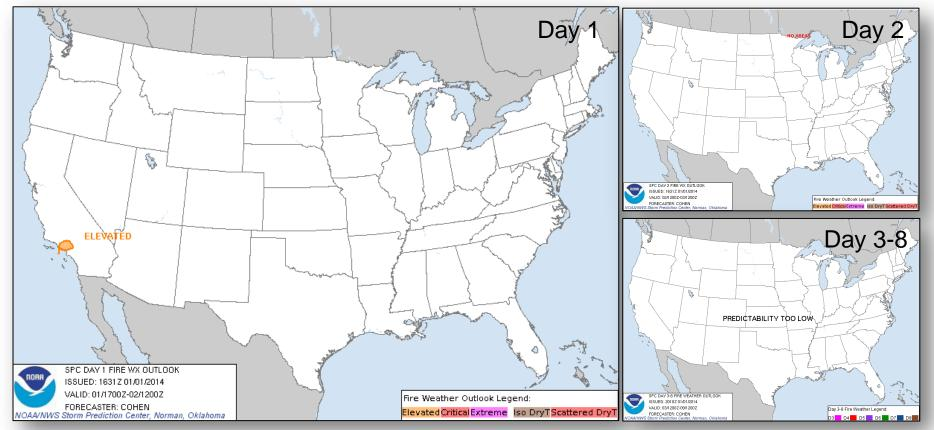
# Convective Outlooks Days 1-3





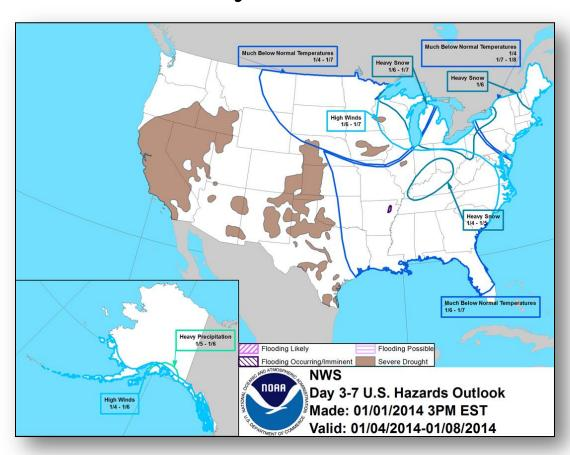
# Critical Fire Weather Areas Days 1 - 8





## Hazard Outlook: January 4 – 8

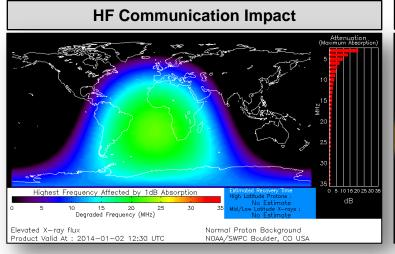





# Space Weather



NOAA Scales Activity (Range: 1/minor to 5/extreme)	Past 24 Hours	Current	Next 24 Hours	
Space Weather Activity:	Moderate	None	Minor	
Geomagnetic Storms	None	None	G1	
Solar Radiation Storms	None	None	None	
Radio Blackouts	R2	None	R1	





**Sunspot Activity** 

## FEMA Readiness – Deployable Teams/Assets



	Deployable Teams/Assets												
Resource	Status	Total	Available		Available		Available		Partially Available	Not Available	Deployed/ Activated	Comments	Rating Criterion
FCO		40	12	30%	N/A	2	26	FCOs - Red due to insufficient Type 1 FCOs     FDRCs – Yellow due to number available	OFDC Readiness:           FCO         Green         Yellow         Red           Type 1         3+         2         1           Type 2         4+         3         2				
FDRC		9	2	22%	0	0	7		Type 2 4+ 3 2 Type 3 4 3 2 FDRC 3 2 1				
US&R		28	26	92%	2	0	0	NV-TF1 (Yellow/Conditional)     NM-TF1 (Yellow/Conditional)	Green = Available/FMC     Yellow = Available/PMC     Red = Out-of-Service     Blue = Assigned/Deployed				
National IMAT		3	3	100%	0	0	0		Green: 3 avail Yellow: 1 avail Red: 0 avail Individual N-IMAT red if 50% of Section Chiefs and/or Team Leader is unavailable for deployment.				
Regional IMAT		13	6	46%	0	1	6	Deployed team locations: PA, NC, NM, SD, CO & CA     Region VII (KS) reconstituting	Green: > 6 avail Yellow: 4 - 6 teams available Red: > 8 teams deployed/unavailable R-IMAT also red if TL Ops/Log Chief is unavailable and has no qualified replacement.				
MCOV		55	52	95%	0	1	2	• 2 in CO	Green = Available/FMC Yellow = Available/PMC Red = Out-of-Service Blue = Assigned/Deployed				

## FEMA Readiness – National/Regional Teams



	National/Regional Teams									
Resource	Status	Total	Available		Partially Available	Not Available	Deployed/ Activated	Comments	Rating Criterion	
NWC		5	5	100%	0	0	Steady State			
NRCC		0	375	94%	0	0	Not Activated	NRCC# represents FEMA personnel on Roster	<ul><li>Green = FMC</li><li>Yellow = PMC</li></ul>	
HLT		1	1	100%	0	0	Not Activated		• Red = NMC	
DEST							Not Activated			
RRCCs		10	10	100%	0	0	Not Activated			
RWCs/MOCs		10	10	100%	0	0	24/7			



FEMA's mission is to support our citizens and first responders to ensure that as a nation we work together to build, sustain, and improve our capability to prepare for, protect against, respond to, recover from, and mitigate all hazards.