

# **FEMA**Daily Operations Briefing

Thursday, January 9, 2014 8:30 a.m. EST

# Disaster Requests & Declarations



Declaration Requests in Process	Requests APPROVED (since last report)	Requests DENIED (since last report)	
1	Date Requested	0	0
AK – DR Flooding	December 27, 2013		

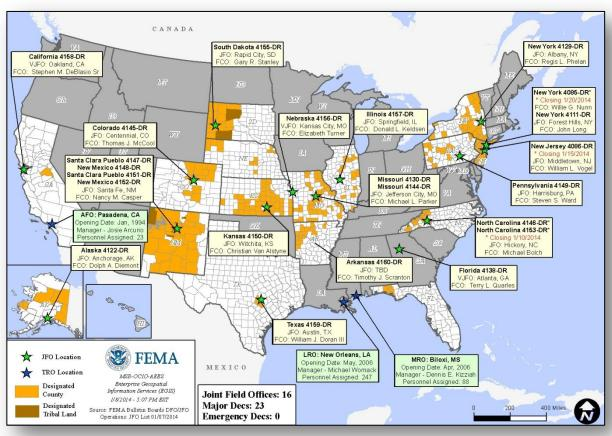
## Joint Preliminary Damage Assessments



Region	State /	Event	IA/PA	Number of	Start – End		
Region	Location	Event	IAIFA	Requested	Complete	Start - Liiu	
I	VT	Severe Winter Storms Dec 21-22, 2013	PA	7	0	1/2 -TBD	
VI	ОК	Winter Weather Dec 5, 2013 & continuing	PA	11(+5)	10 (+5)	12/19 - 1/17	
VI	TX	Winter Storms Dec 5-6, 2013	PA	15 (+1)	4	1/7 – 1/17	

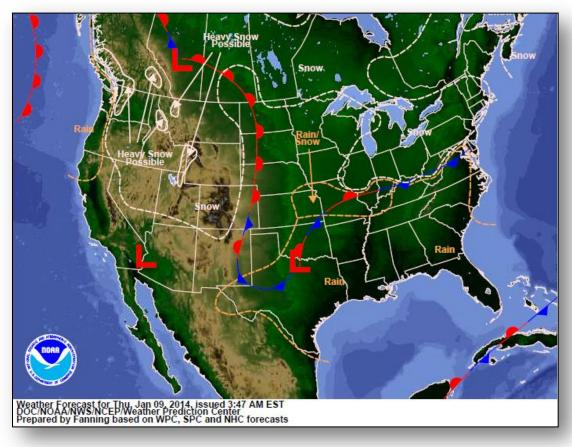
#### Open Field Offices as of January 9, 2014





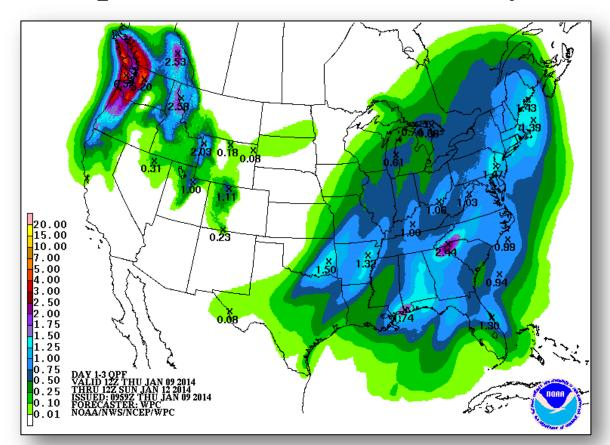
#### National Weather Forecast

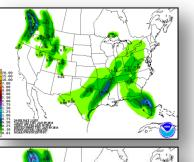




## Precipitation Forecast – 3 Day

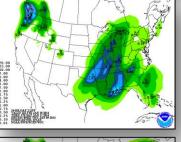






Day 1

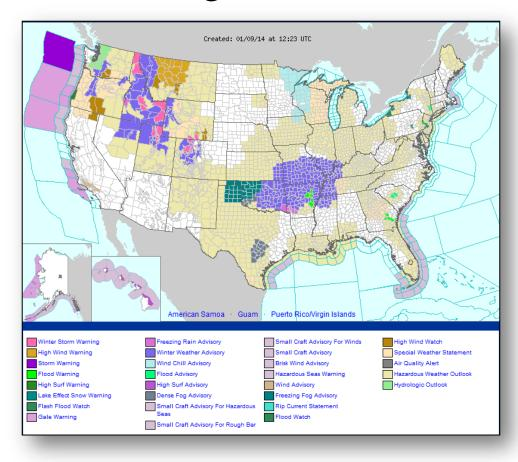
Day 2



Day 3

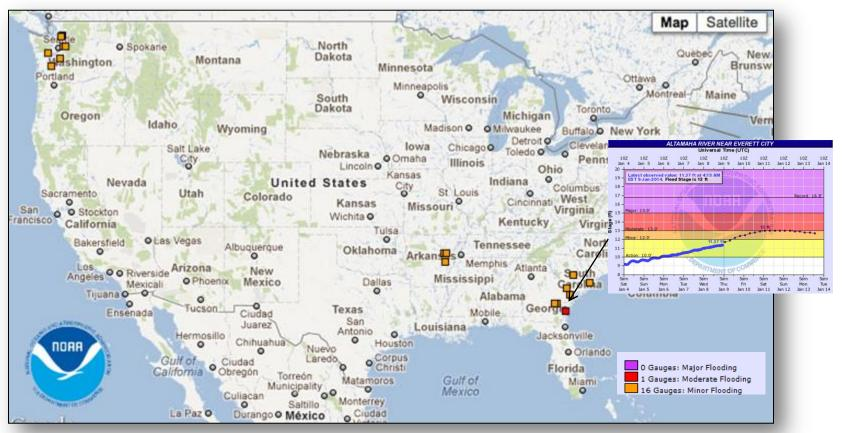
## Active Watches/Warnings





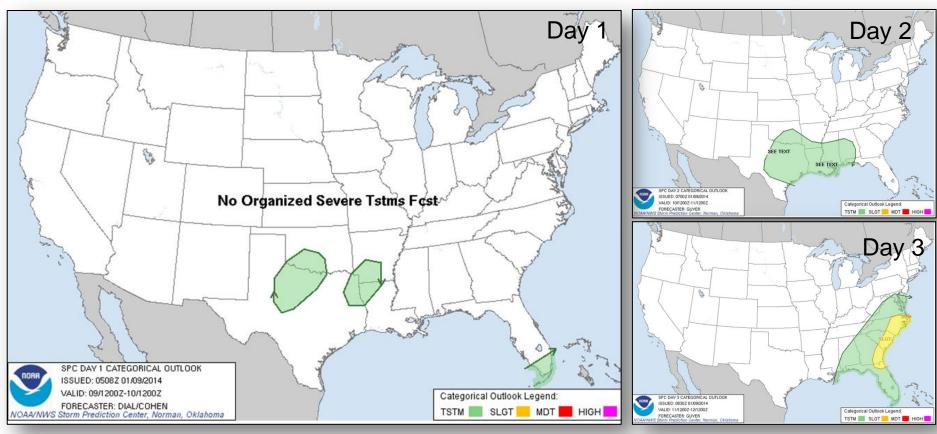
#### River Forecast – 7 Day





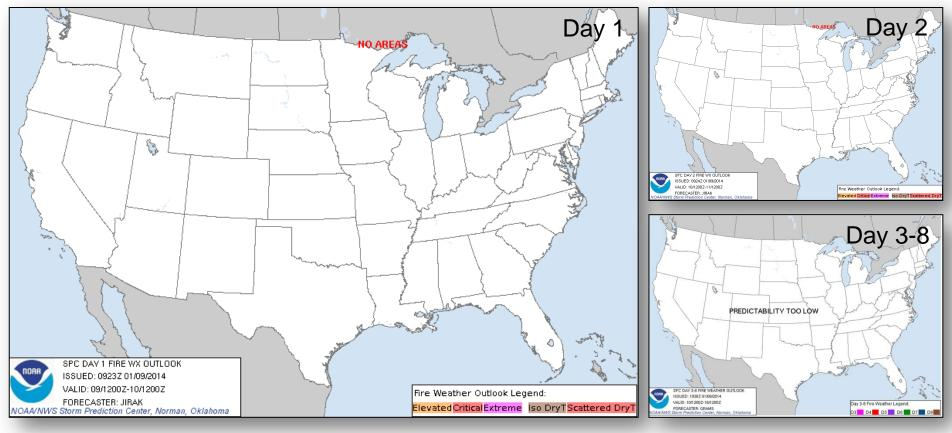
## Convective Outlooks Days 1 - 3





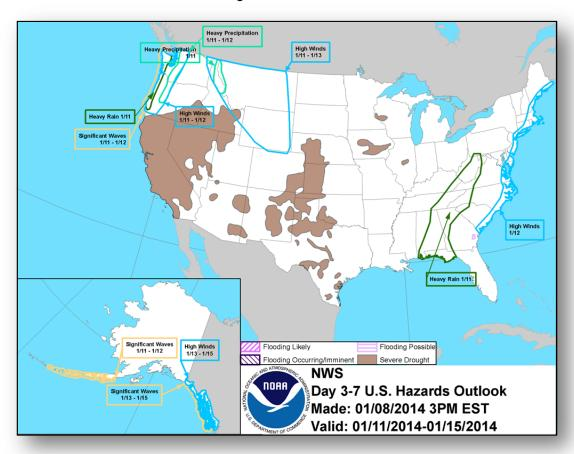
#### Critical Fire Weather Areas Days 1 - 8





#### Hazard Outlook: January 11 – 15

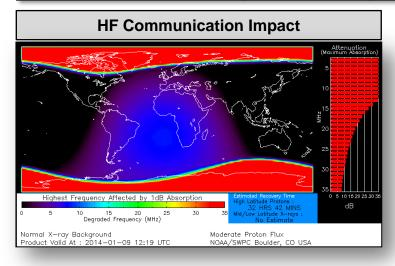


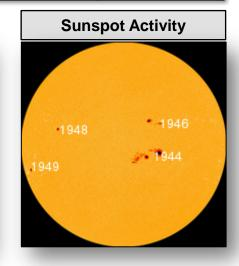


#### Space Weather



NOAA Scales Activity (Range: 1/minor to 5/extreme)	Past 24 Hours	Current	Next 24 Hours
Space Weather Activity:	Strong	None	Strong
Geomagnetic Storms	None	None	G3
Solar Radiation Storms	S3	None	S3
Radio Blackouts	None	None	R1





#### FEMA Readiness – Deployable Teams/Assets



Deployable Teams/Assets													
Resource	Status	Total	Available		Available		Available		Partially Available	Not Available	Deployed/ Activated	Comments	Rating Criterion
FCO		40	15	35%	N/A	1	23	FDRCs – Yellow due to number available	OFDC Readiness:           FCO         Green         Yellow         Red           Type 1         3+         2         1           Type 2         4+         3         2				
FDRC		9	2	22%	0	0	7		Type 2 4+ 3 2 Type 3 4 3 2  FDRC 3 2 1				
US&R		28	26	92%	2	0	0	NV-TF1 (Yellow/Conditional)     NM-TF1 (Yellow/Conditional)	Green = Available/FMC     Yellow = Available/PMC     Red = Out-of-Service     Blue = Assigned/Deployed				
National IMAT		3	3	100%	0	0	0		Green: 3 avail Yellow: 1 avail Red: 0 avail Individual N-IMAT red if 50% of Section Chiefs and/or Team Leader is unavailable for deployment.				
Regional IMAT		13	5	38%	0	1	7	Teams deployed to: TX, PA, NC, NM, SD, CO & CA	Green: > 6 avail Yellow: 4 -6 teams available Red: > 8 teams deployed/unavailable R-IMAT also red if TL Ops/Log Chief is unavailable and has no qualified replacement.				
MCOV		55	52	95%	0	2	1	• 1 in CO	Green = Available/FMC Yellow = Available/PMC Red = Out-of-Service Blue = Assigned/Deployed				

#### FEMA Readiness – National/Regional Teams



National/Regional Teams									
Resource	Status	Total	Available		Partially Available	Not Available	Deployed/ Activated	Comments	Rating Criterion
NWC		5	5	100%	0	0	Steady State		
NRCC		0	375	94%	0	0	Not Activated	NRCC# represents FEMA personnel on Roster	• Green = FMC • Yellow = PMC
HLT		1	1	100%	0	0	Not Activated		• Red = NMC
DEST							Not Activated		
RRCCs		10	10	100%	0	0	Not Activated		
RWCs/MOCs		10	10	100%	0	0	24/7		



FEMA's mission is to support our citizens and first responders to ensure that as a nation we work together to build, sustain, and improve our capability to prepare for, protect against, respond to, recover from, and mitigate all hazards.