FEMA National Watch Center

Daily Operations Briefing

Sunday, March 21, 2021 8:30 a.m. ET

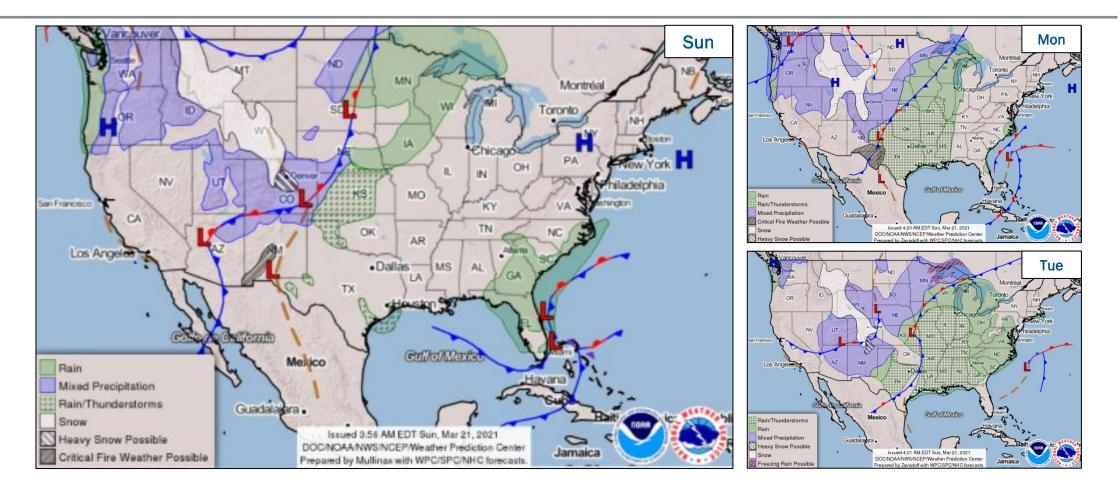


National Current Ops / Monitoring

New Significant Incidents / Ongoing Ops: COVID-19	 Hazard Monitoring: Mixed Precipitation / Snow – Northwest to the Central Rockies Heavy Snow – Central Rockies Critical Fire Weather – New Mexico
Disaster Declaration Activity: None	Event Monitoring: None

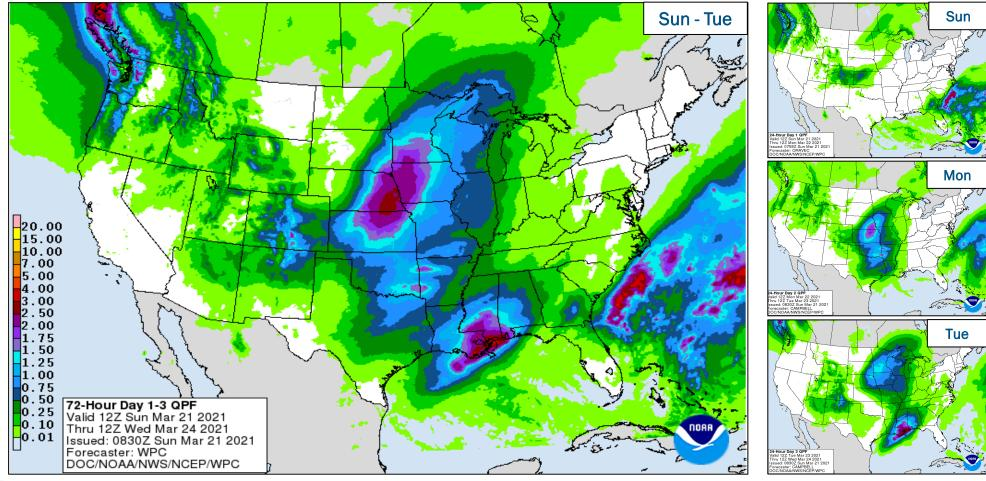


National Weather Forecast



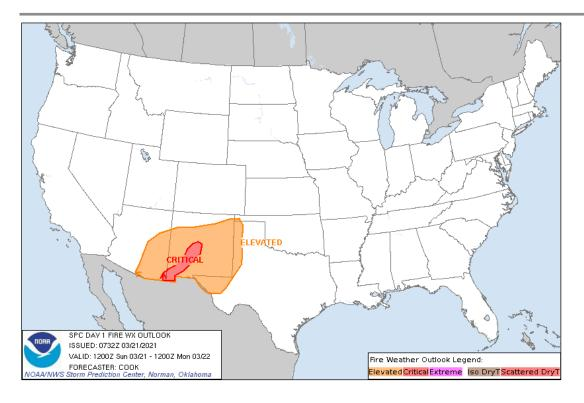


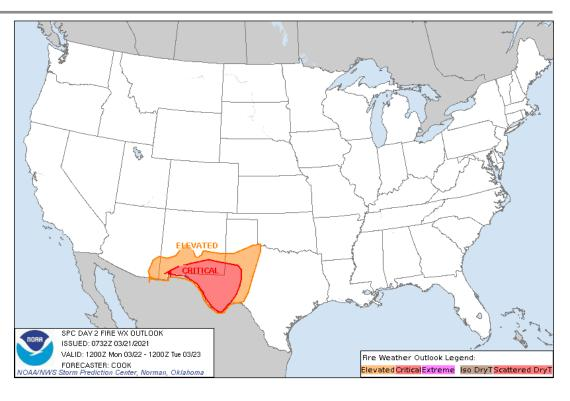
Precipitation Forecast





Fire Weather Outlook

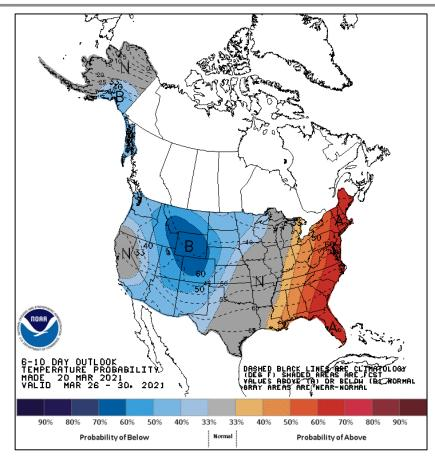




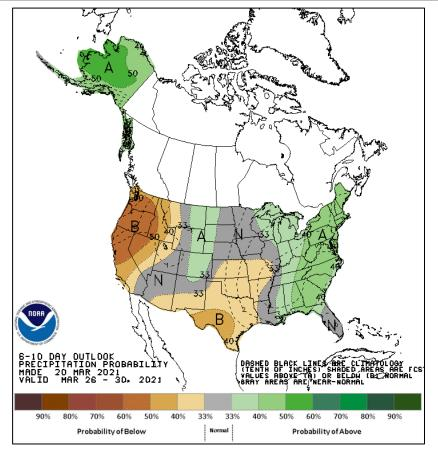
Today Tomorrow



Long Range Outlooks – Mar 26-30



6-10 Day Temperature Probability



6-10 Day Precipitation Probability



Joint Preliminary Damage Assessments

I REGION I	State /	Event	IA	Number of Counties		Chart Food
	Location		PA	Requested	Complete	Start – End
II	NJ	Nor'easter/Winter Storm	IA	N/A	N/A	N/A
		Jan 31 – Feb 2	PA	6	1	3/15 - TBD
III VA	\/A	Severe Winter Storms	IA	N/A	N/A	N/A
	VA	Feb 8-20	PA	40	0	3/22 – TBD
M	MC	Severe Winter Weather	IA	N/A	N/A	N/A
	MS	Feb 11-19	PA	33 & 1 Tribe	9	3/9 – TBD
IV KY	I/V	Severe Flooding	IA	9	9 (+1)	3/6 - 3/20
	NY	Feb 26 and continuing	PA	27	0	3/22 – TBD
	TN	Winter Storm	IA	N/A	N/A	N/A
		Feb 10-19	PA	20	12	3/8 – TBD
Х	OR	Severe Winter Storm	IA	N/A	N/A	N/A
		Feb 11-22	PA	6	0	3/22 – TBD

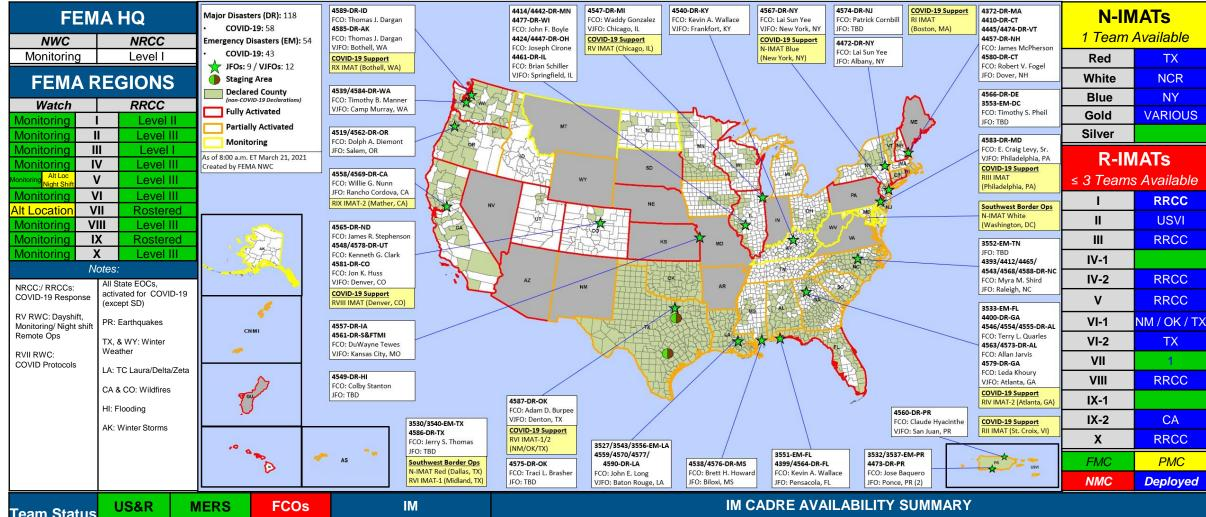


Declaration Requests in Process - 3

State / Tribe / Territory - Incident Description	Туре	IA	PA	НМ	Requested
Poarch Band of Creek Indians - COVID-19 Pandemic (Appeal)	DR	Х	Х		3/11
WA – Severe Winter Storms, Straight-Line Winds, Flooding, Landslides, & Mudslides	DR		Х	Х	3/10
KY - Severe Winter Storms , Landslides, & Mudslides	DR		Х	Х	3/19



FEMA Common Operating Picture



Team Status	US&R >66%	MERS > 66%	FCOs ≤1 <i>Type I</i>	IM Workforce
Assigned:	28	36	52	13,690
Unavailable	1	0	0	2,809 (-115)
Deployed:	0	0	52	8,164 (+81)
Available:	27	36	0	20% / 2,717 (-33)

Cadres with 25% or Less Availability

CVR 2% (2/92); DFTO 24% (29/121); DI 6% (4/63); EA 15% (69/458); EHP 16% (112/705); FL 14% (22/154); HM 15% (182/1,239); HR 18% (37/207); IA 23% (569/2,441); IT 25% (155/620); LOG 14% (201/1,423); NDRS 18% (47/260); OPS 8% (26/346); PA 14% (408/2,916); PLAN 11% (51/461); SAF 10% (6/63); SEC 14% (17/119)



Helping people before, during, and after disasters.