FEMA National Watch Center

Daily Operations Briefing

Thursday, April 29, 2021 8:30 a.m. ET

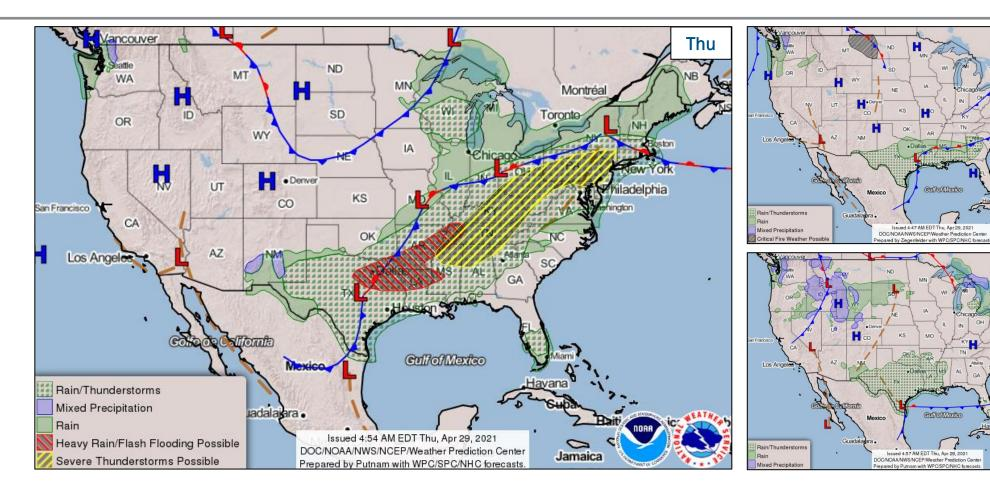


National Current Ops / Monitoring

New Significant Incidents / Ongoing Ops: COVID-19	 Hazard Monitoring: Severe Thunderstorms possible – Tennessee Valley to the Mid-Atlantic Heavy Rain/Flash Flooding possible – Southern Plains to Mississippi Valley
Disaster Declaration Activity: Approval: Major Disaster Declaration – NJ	Event Monitoring: None



National Weather Forecast

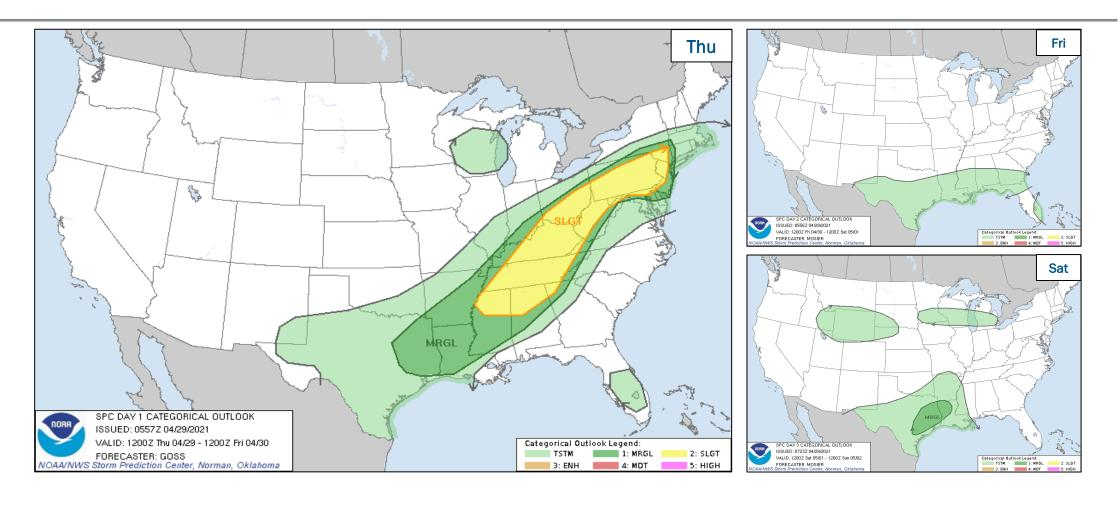




Fri

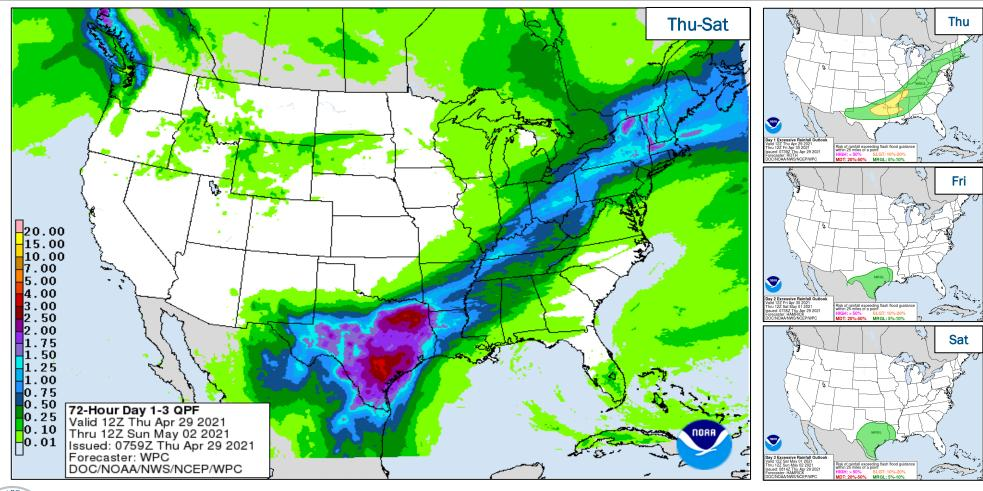
Sat

Severe Weather Outlook



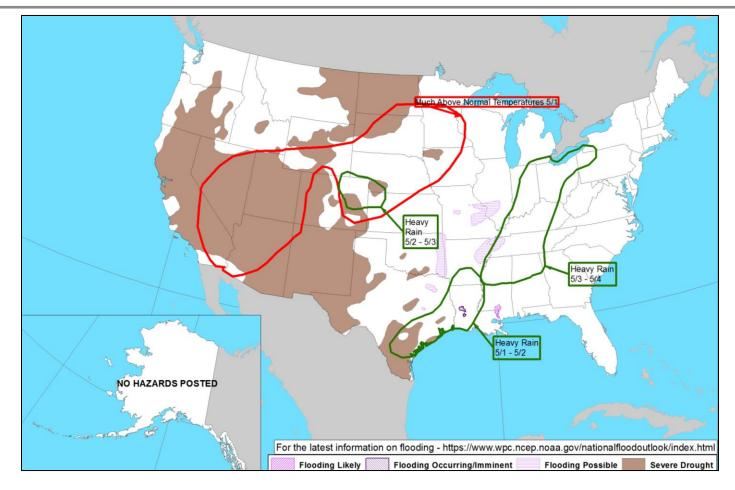


Precipitation & Excessive Rainfall





Hazards Outlook - May 1-5





Joint Preliminary Damage Assessments

I RAGION I	State /	Event	IA	Number of Counties		Stort End
	Location	Event	PA	Requested	Complete	Start - End
111		Severe Winter Storms		0	0	N/A
III VA	VA	Feb 8-20	PA	41	40	3/22 - TBD
IV TN		Severe Storms, Tornadoes, Wind, Flash Flooding, and River Flooding		3	3	4/12 - 4/20
IV IN	Mar 27-28	PA	24	21	4/12 - TBD	
VIII WY	W/V	Winter Storm	IA	0	0	N/A
	VVY	Mar 13 & 15	PA	8	0	4/15 - TBD



Declaration Approved – New Jersey

Declaration: Major Disaster Declaration FEMA-4597-DR-NJ

Date Requested: Mar 29

Date Approved: Apr 28

Incident: Severe Winter Storm and Snowstorm

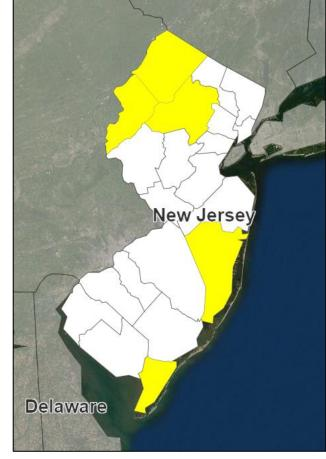
Incident Period: Jan 31-Feb 2

Requesting:

PA: 5 counties

Hazard Mitigation: Statewide

FCO: Claude Hyacinthe







Declaration Requests in Process - 6

State / Tribe / Territory - Incident Description	Туре	IA	PA	НМ	Requested
NJ – Severe Winter Storm and Snowstorm - Approved	DR		Х	Х	3/29
OR - Severe Winter Storm	DR		Х	Х	4/7
WV - Severe Winter Storm	DR		Х	Х	4/12
MS - Severe Winter Storm	DR		Х	Х	4/13
VA - Severe Ice Storm	DR		Х	Х	4/15
GA – Severe Storm and Tornadoes	DR	Χ	Х	Х	4/16
HI – Severe Storms, Flooding, Landslides, and Mudslides	DR		Х	Х	4/19



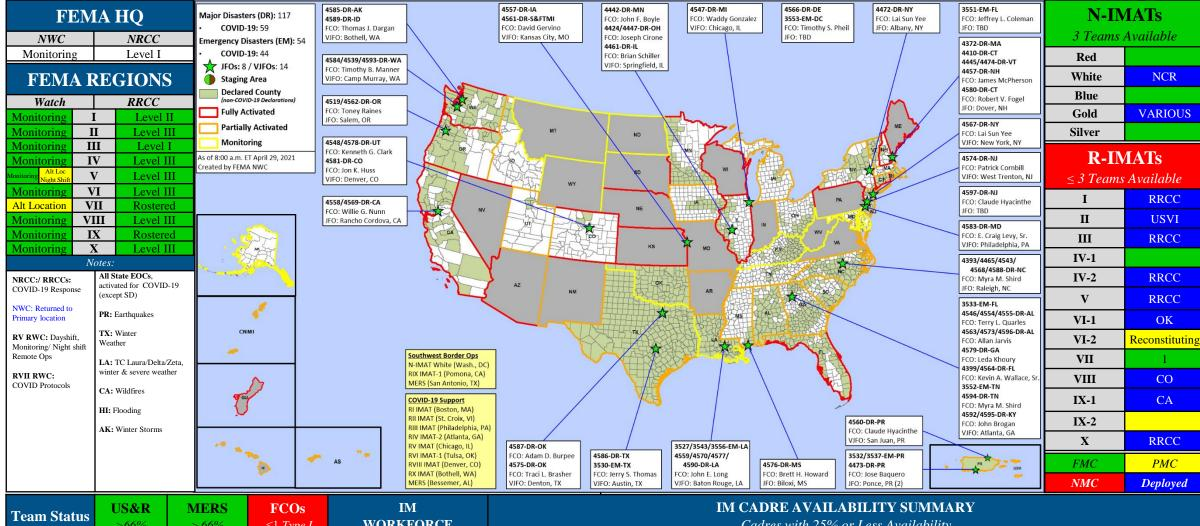
Wildfire Summary

Fire Name	e FMAG #		Percent	Evecuetions	Struct	Fatalities			
(County, ST)	FIVIAG #	Burned	Contained	Evacuations	Threatened	Damaged	Destroyed	/ Injuries	
Three Rivers	5386-FM-NM 12,000	12.000	5%	M: 0 (-300)	H: 400 (-80)	H: 0	H: 0	0/0	
(Lincoln, NM)		,500		V: O	0: 0	0: 0	0: 0		

(Evacuations: M = Mandatory / V = Voluntary; Structures: H = Homes and Mixed Commercial/Residential / O = Non-residential Commercial/Other Minor Structures)



FEMA Common Operating Picture



Team Status	US&R >66%	MERS > 66%	FCOs ≤1 <i>Type I</i>	IM WORKFORCE
Assigned:	28	36	52	13,676 (+1)
Unavailable	1	0	0	2,805 (-18)
Deployed:	0	0	48	7,787 (+10)
Available:	27	36	4	23% / 3,084 (+7)

Cadres with 25% or Less Availability

CVR 6% (6/93); DFTO 20% (24/120); DI 6% (4/63); EA 19% (87/457); EHP 18% (124/704); FL 15% (23/152);HM 20% (244/1,236); HR 18% (38/208); LOG 20% (277/1,415); NDRS 21% (55/256); OPS 6% (23/357); PA 14% (397/2,771); PLAN 10% (47/456); SAF 11% (7/62); SEC 15% (18/119)



Helping people before, during, and after disasters.