The Disaster Center is dedicated to the idea that disaster mitigation is cost effective and individuals pursuing their own interest are the greatest potential force for disaster reduction.

Please consider making a small donation to the Disaster Center



When disaster mitigation is cost effective, we are on the road to bringing disasters to an end.



## **FEMA**

## **Daily Operations Briefing**

Tuesday, January 22, 2019 8:30 a.m. EST

#### Significant Activity – Jan 21-22



Significant Events: None

#### **Significant Weather:**

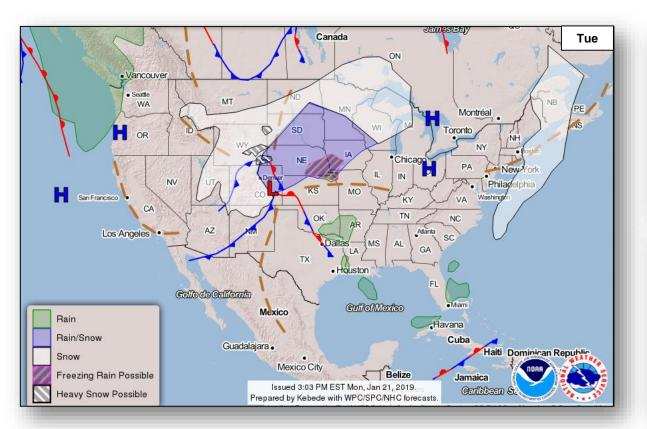
- Much below normal temperatures and wind chill warnings/advisories Great Lakes into Northeast and Mid-Atlantic
- Heavy snow possible Rockies and Mississippi Valley into Great Lakes
- Freezing rain possible Central Plains
- Elevated fire weather Southern TX

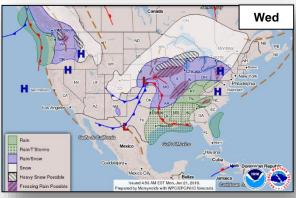
**Tropical Activity:** Western Pacific – No activity affecting U.S. interests

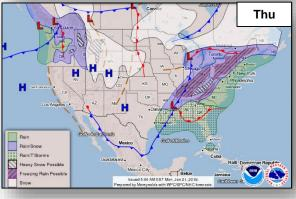
**Declaration Activity: None** 

#### National Weather Forecast



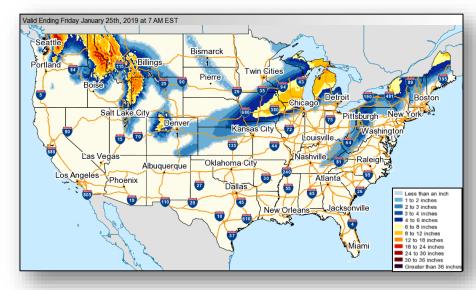






#### Winter Precipitation Outlook





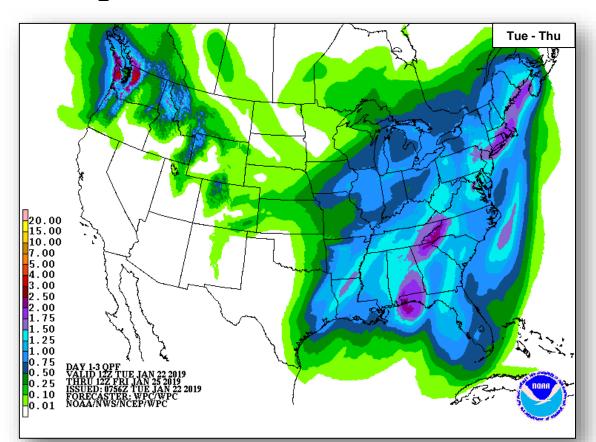
Valid Ending Friday January 25th, 2019 at 7 AM EST Seattle Bismarck Billings Portland Pierre Salt Lake City Pittsburgh New Yor Denver Las Vegas Oklahoma City Albuquerque Phoenix 0.01 to 0.10 inch 0.10 to 0.25 inch 0.25 to 0.50 inch. 0.75 to 1.0 inch 1.0 to 2.0 inch Greater than 2.0 inch

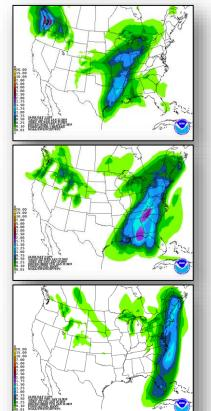
Forecast Snowfall

Forecast Ice Accumulation

### **Precipitation Forecast**







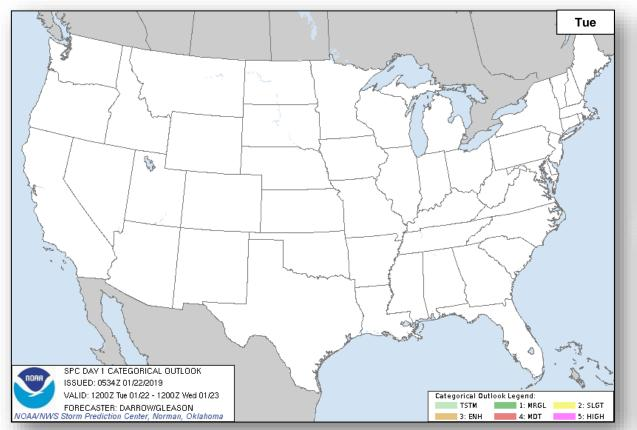
Tue

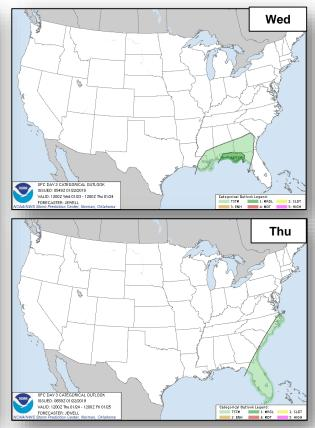
Wed

Thu

#### Severe Weather Outlook

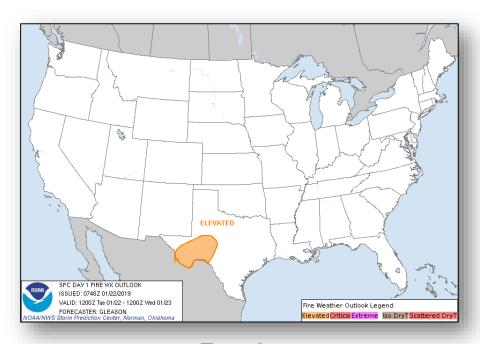


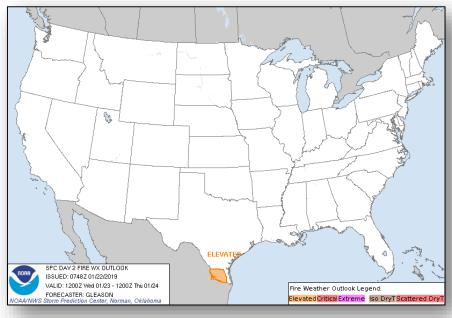




#### Fire Weather Outlook





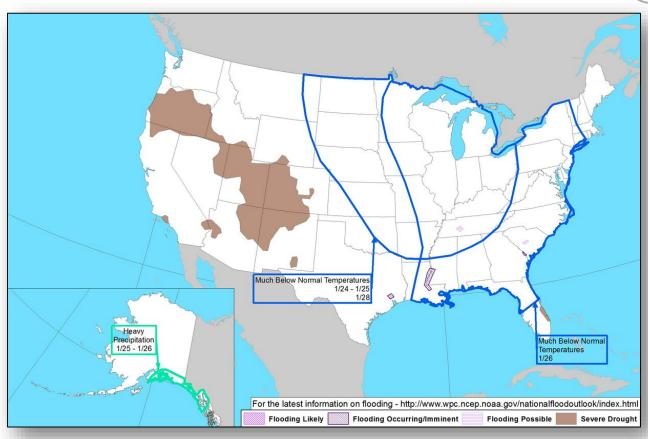


Tuesday

Wednesday

#### Hazards Outlook – Jan 24-28



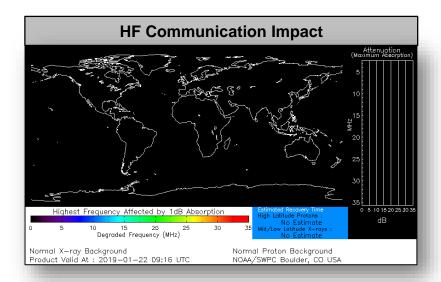


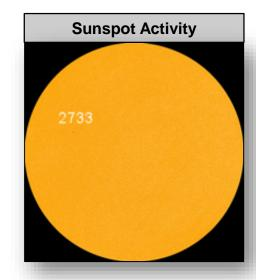
### Space Weather



	Space Weather Activity	Geomagnetic Storms	Solar Radiation	Radio Blackouts
Past 24 Hours	None	None	None	None
Next 24 Hours	None	None	None	None

For further information on NOAA Space Weather Scales refer to: http://www.swpc.noaa.gov/noaa-scales-explanation





### Joint Preliminary Damage Assessments



Dogion	State / Location	Event	IA / PA	Number of Counties		Ctout Fuel
Region				Requested	Completed	Start – End
IV MS	MC	Severe Weather	IA	0	0	N/A
	IVIS	December 27, 2018	PA	11	0	TBD
VI TX	Flooding	IA	4	4	10/31 – 12/11	
	1^	September 10, 2018 and continuing	PA	51	39	10/29 – TBD

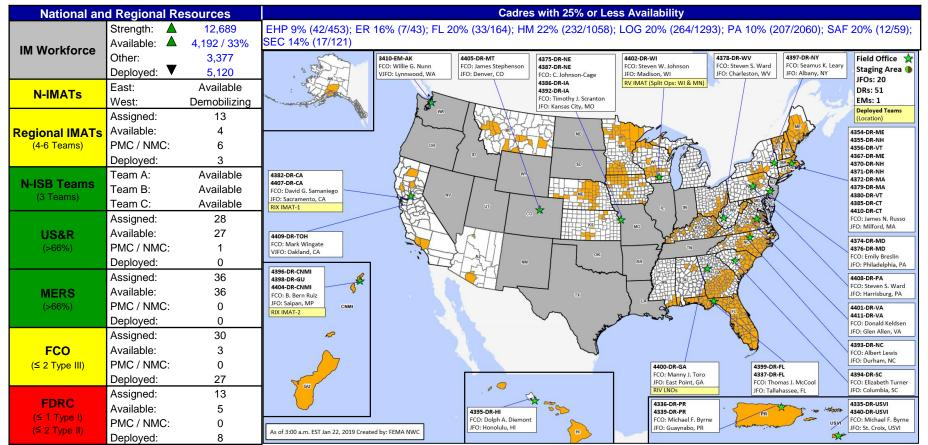
#### Disaster Requests & Declarations



Declaration Requests in Process						Requests DENIED (since last report)
5	IA	РА	НМ	Date Requested	0	0
LA – (Appeal) DR Flooding		Х	Х	October 26, 2018		
TX – DR Severe Storms and Flooding		Х	Х	October 30, 2018		
KS – DR Severe Storms, Straight-line Winds, and Flooding		Х	Х	November 14, 2018		
MN – DR Severe Storms and Flooding		Х	Х	November 27, 2018		
NC – DR Tropical Storm Michael		Х	Х	December 11, 2018		

#### Readiness – Deployable Teams and Assets





#### FEMA Readiness – Activation Teams



Status		Activated Team	Activation Level	Activation Times	Reason / Comments
<b>NWC</b> (5 Teams)	Available				
NRCC (2 Teams)	Available	Gold			
HLT	Available				
RWC / MOCs (10 Regions)	Steady State				
RRCCs (10 Regions)	Available				

Backup Regions: VIII, IV, and II



# FEMA's mission is helping people before, during, and after disasters.