The Disaster Center is dedicated to the idea that disaster mitigation is cost effective and individuals pursuing their own interest are the greatest potential force for disaster reduction.

Please consider making a small donation to the Disaster Center



When disaster mitigation is cost effective, we are on the road to bringing disasters to an end.



FEMA

Daily Operations Briefing

Tuesday, May 14, 2019

8:30 a.m. EDT

Significant Activity – May 13-14



Significant Events: None

Tropical Activity:

- Atlantic: No activity affecting U.S. interests
- Western Pacific: No activity affecting U.S. interests
- Eastern Pacific Hurricane Season begins May 15
- Atlantic and Central Pacific Hurricane Season begins June 1

Significant Weather:

- Heavy rain possible over parts of Northern California
- Snow over parts of Northern New England

Declaration Activity: Major Disaster Declaration Request – Montana

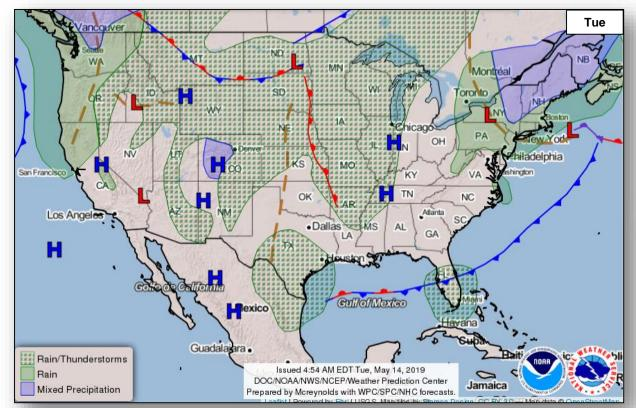
Space Activity:

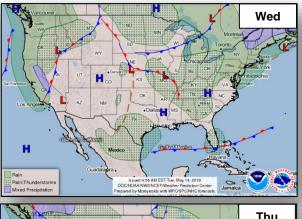
Past 24 hours: G3; StrongNext 24 hours: G3; Strong

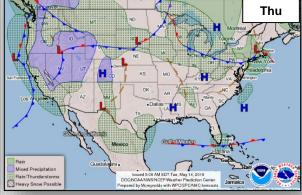
Hurricane Season begins in 17 days

National Weather Forecast



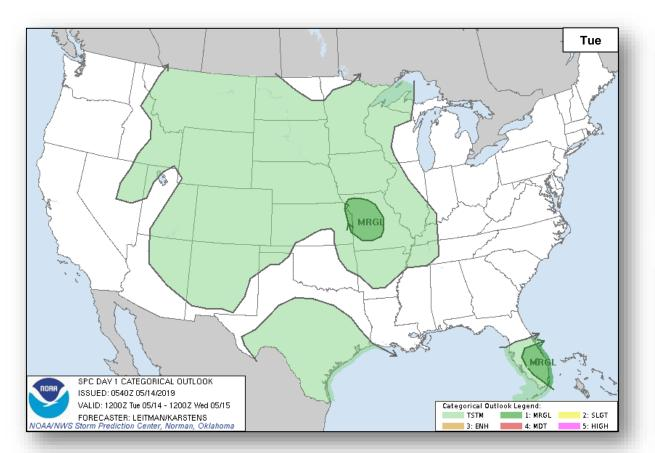


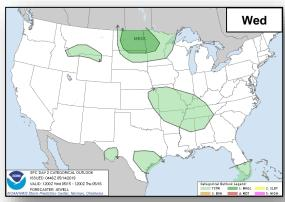


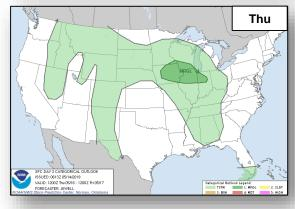


Severe Weather Outlook



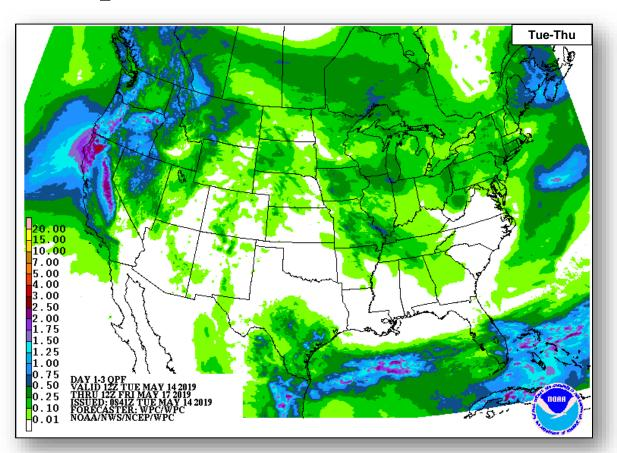


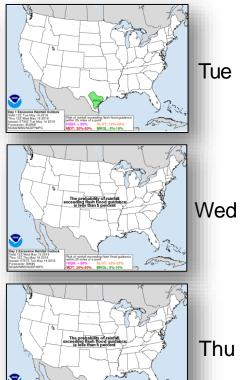




Precipitation Forecast

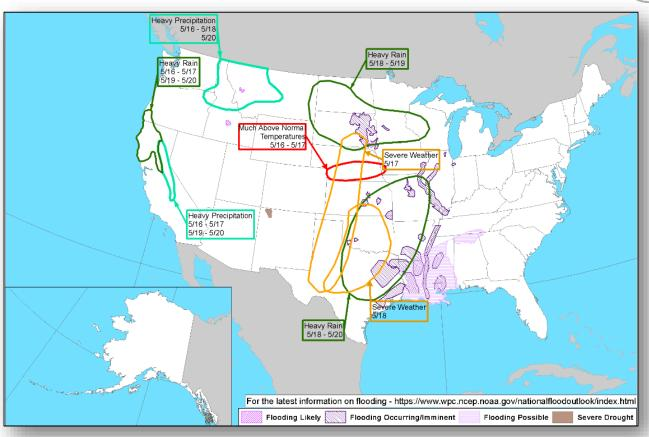






Hazards Outlook – May 16-20






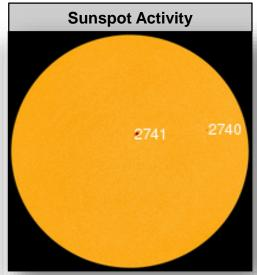
Space Weather



	Space Weather Activity	Geomagnetic Storms	Solar Radiation	Radio Blackouts
Past 24 Hours	Strong	G3	None	None
Next 24 Hours	Strong	G3	None	None

For further information on NOAA Space Weather Scales refer to: http://www.swpc.noaa.gov/noaa-scales-explanation





Joint Preliminary Damage Assessments



Region	State /	Event		Number of Counties		Start – End	
Region	Location	Event	IA/PA	Requested	Complete	Start - Ellu	
		Severe storms and flooding March 12 – April 29, 2019		0	0	N/A	
V	MN			50 & 4 Tribes	27	5/7 – TBD	
VI	LA	Severe Weather	IA	3	3	5/1 – 5/2	
VI	LA	April 24-25, 2019	PA	3	3	5/10 – 5/13	
	OTN*	Severe storms and flooding	IA	1	0	TBD	
\ \/II		March 13, 2019 – April 1, 2019	PA	1	1	4/18 – 4/19	
VII	PTN**	Severe storms and flooding		1	0	TBD	
		March 13, 2019 – April 1, 2019	PA	1	1	4/17 – 4/17	
	SD	Severe winter storms and flooding March 13 – April 26, 2019		6	5	5/6 – TBD	
\				59	0	5/17 – TBD	
VIII	ND	Severe winter storms and flooding March 13 – April 26, 2019		0	0	N/A	
				20	0	5/7 – TBD	
Х	OR	Flooding	IA	0	0	N/A	
_ ^		April 6-21, 2019	PA	5	0	5/13 – TBD	

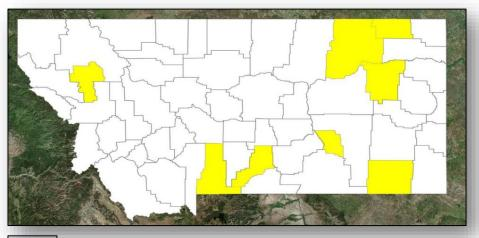
*Omaha Tribe of Nebraska
**Ponca Tribe of Nebraska

Declaration Request

FEMA

Montana

- The Governor requested a Major Disaster Declaration on May 13, 2019
- For flooding that occurred March 20 April 10, 2019
- · Requesting:
 - Public Assistance for eight counties
 - Hazard Mitigation statewide





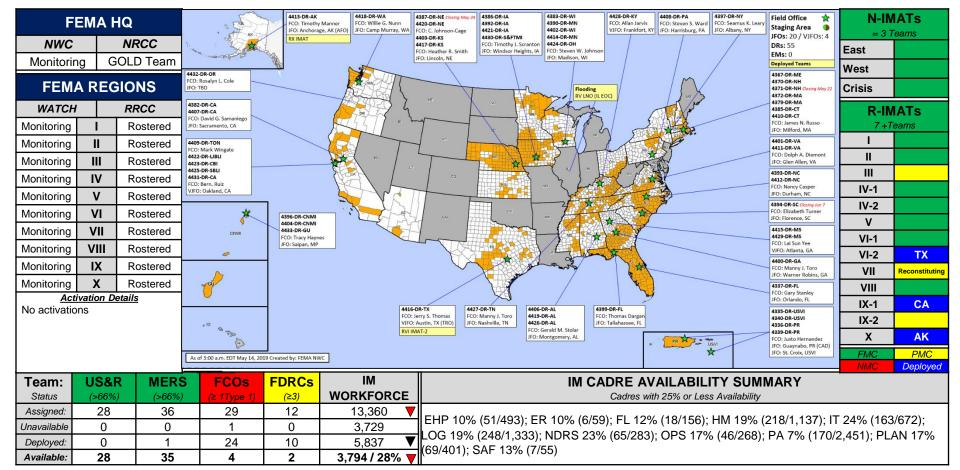
Disaster Requests & Declarations



Declaration Requests in Process					Requests APPROVED (since last report)	Requests DENIED (since last report)
4	IA	PA	нм	Date Requested	0	0
CA – DR Severe Winter Storms, Flooding, Landslides, and Mudslides		x	Х	April 13, 2019		
MO – DR Severe Storms, Straight-line Winds, and Flooding		х	Х	April 24, 2019		
Navajo Nation – DR Snowstorms and Flooding		Х	Х	April 29, 2019		
MT – DR Snowstorms and Flooding		Х	Х	May 9, 2019		

FEMA Common Operating Picture

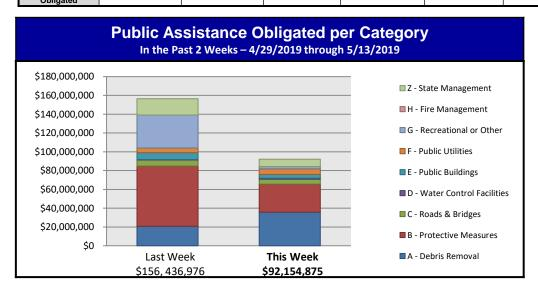




Public Assistance Grant Program



PA Project Worksheets Obligated in past week, as of 05/13/19 at 1500 EDT **Emergency Work** Permanent Work B - Protective C - Roads & D - Water Control G - Recreational or H - Fire Z - State E - Public Buildings F - Public Utilities PA Category A - Debris Removal Total Measures **Bridges Facilities** Other Management Management Number Of PWs 106 142 12 159 38 83 108 0 717 Obligated Federal Share \$35.832.899 \$29,766,339 \$5.267.716 \$947.514 \$4.101.127 \$5,948,421 \$2,409,041 \$0 \$7.881.816.99 \$92.154.874.72 Obligated

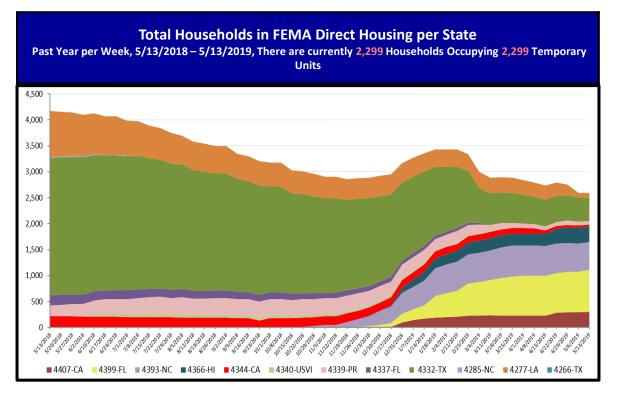


This weeks PA Highlights

- In 4337 FL
 - \$18 Million obligated for Category A Debris Removal
- In 4394 SC
 - \$17 Million obligated for Category B –
 Protective Measures
- In 4393 NC
 - \$10 Million obligated for Category A Debris Removal

Direct Housing





DR	IA Declaration Date	Program End Date	Current # of Households in Direct Housing (Weekly Change)
4407-CA	11/12/2018	5/12/2020	299(+2)
4399-FL	10/11/2018	4/11/2020	809 (+33)
4393-NC	9/14/2018	3/14/2020	538 (-9)
4366-HI	5/11/2018	11/11/2019	6 (0)
4344-CA	10/10/2017	7/10/2019	40 (-11)
4340-USVI	9/20/2017	9/7/2019	3 (0)
4339-PR	9/20/2017	9/20/2019	64 (-6)
4332-TX	8/25/2017	8/25/2019	451 (-10)
4277-LA	8/14/2016	4/30/2019	89 (-7)

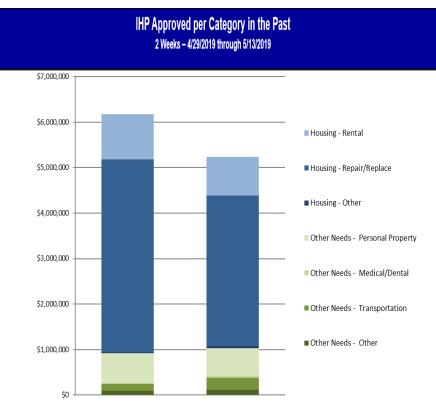


States with Currently Occupied Units

Individual Assistance Activity



	Individuals a	nd Ho	ouseholo	ls Pro	gram Act	ivity As Of:	5/13/19	
		In Past 7 Days				Cumulative		
		Applican	ts Approved	Amour	nt Approved	Applicants Approved	Amount Approved	
	44	13-AK	Declared 01	-31-2019	End Of Reg	Period 05-31-2019		
Open Registration Period	Housing Assistance		152		\$1,030,773.08		\$13,306,415.74	
	Other Needs Assistance		30		\$10,822.58		\$249,592.12	
	Total IHP	\$1,041,595.66				\$13,556,007.86		
Perioa	Average IHP					\$3,	658	
	Total Max Grants						0	
		119-AL	Declared 03	-05-2019	End Of Reg	Period 05-06-2019		
	Housing Assistance		4		\$40,093.16		\$994,254.46	
	Other Needs Assistance		3		\$19,138.82		\$236,803.69	
Open Registration	Total IHP		\$59,	,231.98		\$1,231	,058.15	
Period	Average IHP					\$9,	256	
	Total Max Grants						0	
		20-NE	Declared 03	3-21-2019	End Of Reg	Period 05-20-2019		
	Housing Assistance		99		\$457,825.13		\$19,456,913.73	
	Other Needs Assistance		27		\$67,130.02		\$2,402,212.74	
Open Registration Period	Total IHP		\$524	1,955.15		\$21,859	9,126.47	
Perioa	Average IHP					\$7,	489	
	Total Max Grants						0	
	44	421-IA	Declared 03-	-23-2019	End Of Reg	Period 07-01-2019		
	Housing Assistance		57		\$532,813.97	925	\$10,707,801.54	
	Other Needs Assistance		46		\$156,166.17		\$1,340,966.00	
Open Registration	Total IHP		\$688	3,980.14		\$12,048	3,767.54	
Period	Average IHP					\$9,	844	
	Total Max Grants						0	
Other IHP Active	14 Declarations IHP Prog	rammatio	cally Open - (Closed Re	gistration *			
	Housing Assistance		598		\$2,138,849.10			
	Other Needs Assistance		445		\$783,091.94	4		
	Total IHP		\$2,92	1,941.10)			
]		
	Total IHP Approved in Past Week		\$5,23	6,704.0	3			





FEMA's mission is helping people before, during, and after disasters.