The Disaster Center is dedicated to the idea that disaster mitigation is cost effective and individuals pursuing their own interest are the greatest potential force for disaster reduction.

Please consider making a small donation to the Disaster Center



When disaster mitigation is cost effective, we are on the road to bringing disasters to an end.



FEMA

Daily Operations Briefing

Tuesday, September 17, 2019 8:30 a.m. EDT

National Current Operations & Monitoring



Significant Incidents or Threats:

Heavy rain and possible flooding/flash flooding - Western Gulf Coast

Tropical Activity:

- Atlantic:
 - Hurricane Humberto (CAT 1)
 - Disturbance 1: High (90%); Disturbance 2: Low (30%)
- Eastern Pacific:
 - Hurricane Kiko (CAT 1)
 - Disturbance 1: High (90%); Disturbance 2: High (90%); Disturbance 3: Low (30%)
- Central Pacific:
 - Disturbance 1: Medium (40%); Disturbance 2: Low (20%); Disturbance 3; Low: (20%)
- Western Pacific: No activity affecting U.S. interests

Declaration Activity: None

Tropical Outlook – Atlantic

Hurricane Humberto (Advisory #19A as of 8:00 a.m. EDT)

- 555 miles W of Bermuda
- Moving ENE at 8 mph
- Maximum sustained winds 100 mph
- Hurricane–force winds extend 30 miles
- Tropical-storm-force winds extend 150 miles

Disturbance 1 (Invest 97L) (as of 8:00 a.m. EDT)

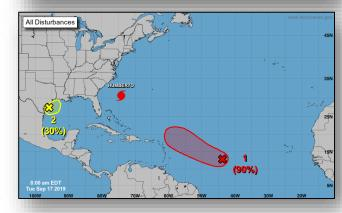
- 1,000 miles E of the Lesser Antilles
- Tropical depression likely to form in day or so
- Formation chance through 48 hours: High (90%)
- Formation chance through 5 days: High (90%)

Disturbance 2 (as of 8:00 a.m. EDT)

- Located over the northwestern Gulf of Mexico
- Moving inland along the northwestern Gulf coast by tonight
- Expected to produce locally heavy rainfall and possible flash flooding along the central and upper TX coastal areas later this week
- Formation chance through 48 hours: Low (30%)
- Formation chance through 5 days: Low (30%)







Tropical Outlook – Eastern Pacific



Hurricane Kiko (CAT 1) (Advisory #20 as of 5:00 a.m. EDT)

- 1,035 miles WSW of the southern tip of Baja California, Mexico
- Moving W at 5 mph
- Maximum sustained winds of 80 mph
- Expected to become a tropical storm later today
- Hurricane-force winds extend 15 miles; tropical-storm-force winds extend outward 60 miles

Disturbance 1 (Invest 91E) (as of 8:00 a.m. EDT)


- 600 miles SSW of Manzanillo, Mexico
- Tropical depression could form later today or tonight
- Formation chance through 48 hours: High (100%)
- Formation chance through 5 days: High (100%)

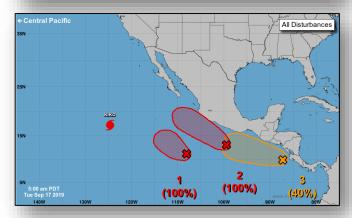
Disturbance 2 (Invest 92E) (as of 8:00 a.m. EDT)

- 250 miles S of Acapulco, Mexico
- Tropical depression or tropical storm could form later today or tonight
- Formation chance through 48 hours: High (100%)
- Formation chance through 5 days: High (100%)

Disturbance 3 (as of 8:00 a.m. EDT)

- Disorganized cloudiness and showers just west of Central America
- Moving WNW at 5 to 10 mph
- Formation chance through 48 hours: Low (10%)
- Formation chance through 5 days: Medium (40%)





Warnings:

Current wind extent:

Potential track area:

Day 1-3 Day 4-5

|Watches:

Tropical Outlook – Central Pacific



Disturbance 1 (as of 8:00 a.m. EDT)

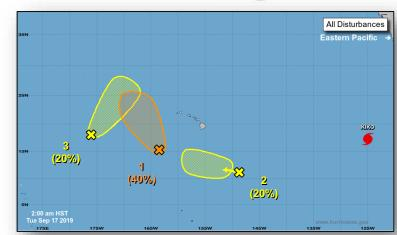
- 540 miles SSW of Honolulu, HI
- Moving slowly NW
- Could become a tropical depression within a few days
- Formation chance through 48 hours: Low (30%)
- Formation chance through 5 days: Medium (40%)

Disturbance 2 (as of 8:00 a.m. EDT)

- 700 miles SE of the Big Island of Hawaii
- Moving slowly W
- Formation chance through 48 hours: Low (near 0%)
- Formation chance through 5 days: Low (20%)

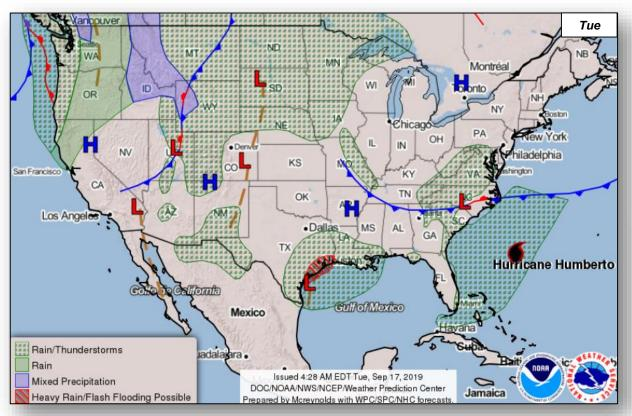
Disturbance 3 (as of 8:00 a.m. EDT)

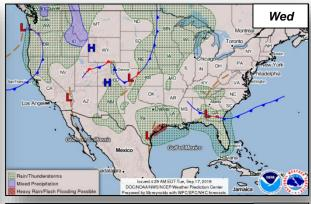
- 1,100 miles WSW of Kauai
- Moving slowly NE into unfavorable environmental conditions
- Formation chance through 48 hours: Low (10%)
- Formation chance through 5 days: Low (20%)



National Weather Forecast



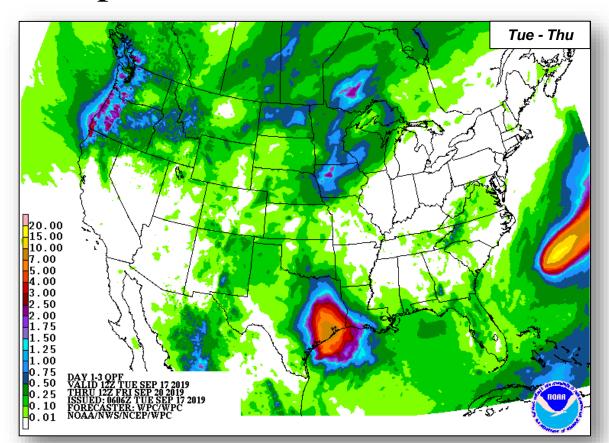


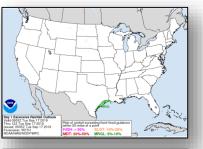




Precipitation Forecast







Tue



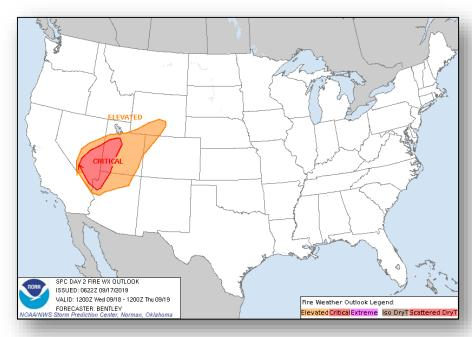
Wed

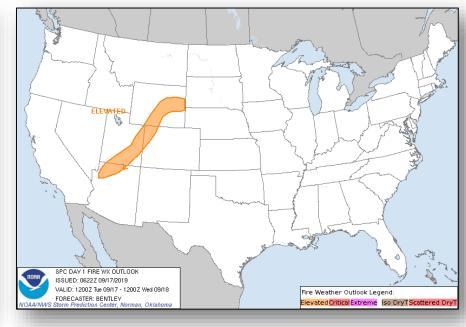


Thu

Fire Weather Outlook



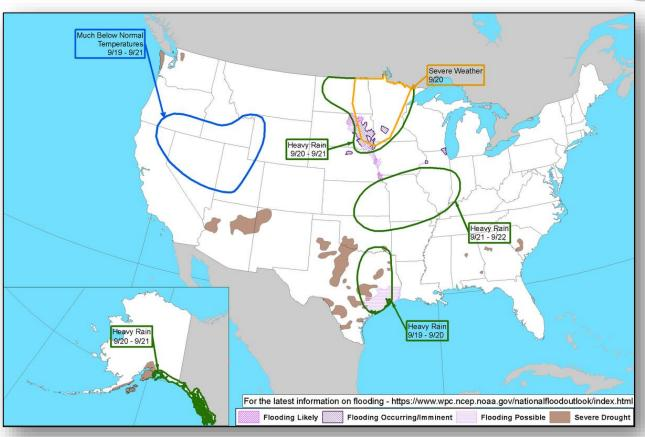




Today Tomorrow

Hazards Outlook – Sep 19-23





Joint Preliminary Damage Assessments



Region	State /	Event	IA/PA	Number of	Start – End		
Region	Location	Event		Requested	Completed	Start - End	
NO.		Tropical Cyclone Dorian	IA	0	0	N/A	
	NC	Aug 30, 2019		24	6	9/10 – TBD	
IV	SC	Tropical Cyclone Dorian		0	0	N/A	
		Aug 30, 2019	PA	15	10	9/9 – TBD	
	Fi	Tropical Cyclone Dorian	IA	0	0	N/A	
	FL	Aug 30, 2019	PA	12	0	9/9 – TBD	
VI	ΙΛ*	Tropical Storm Barry	IA	0	0	N/A	
	LA*	Jul 10-15, 2019		2	0	9/10 – TBD	

^{*} Includes Coushatta Tribal Nation

Declaration Requests in Process – 8



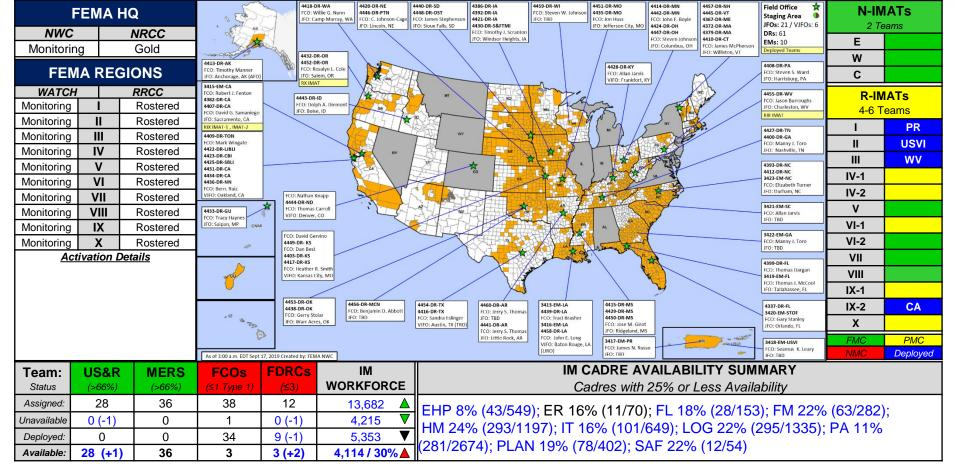
State / Tribe / Territory – Incident Description	Туре	IA	РА	НМ	Requested
LA – Flooding	DR		Х	Χ	Aug 15
SD (+2 Tribes*) - Severe Storms, Tornadoes, and Flooding	DR		Х	Х	Aug 19
SD (+2 Tribes**) - Severe Winter Storms and Flooding	DR		Х	Х	Aug 28
IL – Severe storms and Flooding	DR	Χ	Х	Х	Aug 28
SC - Hurricane Dorian	DR		Х	Х	Sep 5
SD – Severe Storms, Tornadoes, and Flooding	DR		Х	Х	Sep 10
AR – Severe Storms and Flooding	DR		Х	Х	Sep 12
NC – Hurricane Dorian	DR		Х	Х	Sep 13

^{*} Cheyenne River Reservation and the Lower Brule Indian Reservation

^{**} Cheyenne River Reservation and the Rosebud Indian Reservation

FEMA Common Operating Picture

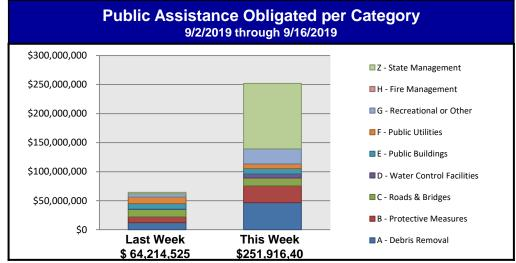




Public Assistance Grant Program



	PA Project Worksheets Obligated									
	in past week, as of 9/16/19 at 1500 EDT									
	Emergency Work Permanent Work									
PA Category	A - Debris Removal	B - Protective Measures	C - Roads & Bridges	D - Water Control Facilities	E - Public Buildings	F - Public Utilities	G - Recreational or Other	H - Fire Managemen t	Z - State Management	Total
Number Of PWs Obligated	78	117	134	14	441	34	45	0	41	904
Federal Share Obligated	\$46,636,715	\$28,860,042	\$13,500,019	\$7,106,316	\$9,357,940	\$7,868,574	\$26,000,350	\$0	\$112,586,447	\$251,916,404



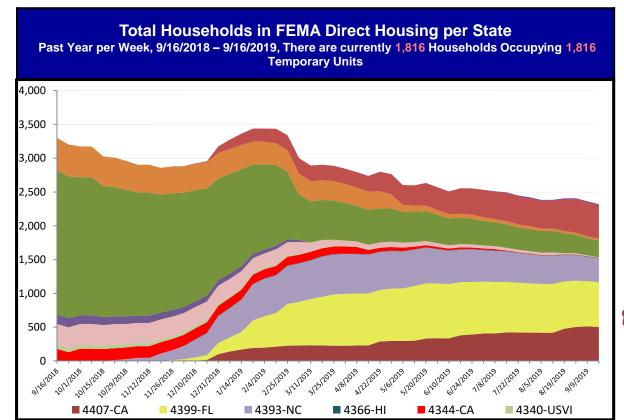
This weeks PA Highlights

- In 4339-PR
 - \$109 Million obligated for Category Z State Management
- In 4337 FL
 - \$41 Million obligated for Category A Debris Removal
- In 4393 NC
 - \$14 Million obligated for Category G –
 Recreational or Other

4

Direct Housing





DR	IA Declaration Date	Program End Date	Current # or Households in Direct Housing (Weekly Change)	
4421-IA	3/23/2019	9/23/2020	5 (0)	
4407-CA	11/12/2018	5/12/2020	504 (-9)	
4399-FL	10/11/2018	4/11/2020	663 (-4)	
4393-NC	9/14/2018	3/14/2020	349 (-14)	
4366-HI	5/11/2018	11/11/2019	6 (0)	
4344-CA	10/10/2017	7/10/2019	3 (0)	
4340-USVI	9/20/2017	9/7/2019	0 (0)	
4339-PR	9/20/2017	9/20/2019	9 (-3)	
4332-TX	8/25/2017	8/25/2019	249 (-3)	
4277-LA	8/14/2016	4/30/2019	28 (0)	

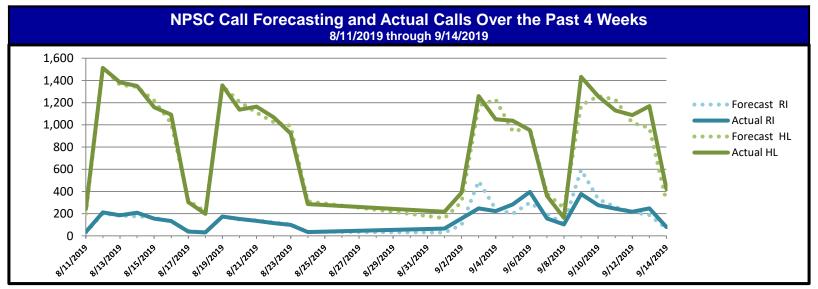


States with Currently Occupied Units

NPSC Call Activity



NPSC Call Activity in the Past Week 9/08/2019 through 9/14/2019						
Call Type	Projected Calls	Actual Calls				
Registration Intake:	1,764	1,545				
Helpline:	6,207	6,660				
Combined:	7,971	8,205				





Individual Assistance Activity



	Individuals and Hou	seholds Prog	gram Activity As	s Of: 9/1	6/19	
		In Pas	st 7 Days	Cum	ulative	
		Applicants Approved	Amount Approved	Applicants Approved	Amount Approved	
	4420-NE Decla	red 03-21-2019	End Of Reg Period	09-13-2019		
	Housing Assistance	53	\$198,700.98	3,198	\$23,462,443.28	
	Other Needs Assistance	10	\$13,383.17	985	\$2,857,690.99	
Open Registration	Total IHP	\$212	2,084.15	\$26,32	0,134.27	
Period	Average IHP			\$7	,815	
				HA	ONA	
	Total Max Grants	Total Max Grants				
	4451-MO Decla	red 07-09-2019	End Of Reg Period	09-09-2019		
	Housing Assistance	27	\$125,107.93	1,278	\$5,828,731.08	
	Other Needs Assistance	17	\$42,356.69	461	\$1,077,134.01	
Open Registration	Total IHP	\$6,905,865.09				
Period	Average IHP			\$4	,682	
				HA	ONA	
	Total Max Grants			11	0	
	4454-TX Declar	red 07-17-2019	End Of Reg Period	09-16-2019		
	Housing Assistance	64	\$204,315.81	1,869	\$10,201,025.31	
	Other Needs Assistance	50	\$66,794.59	1,152	\$1,657,430.41	
Open Registration	Total IHP	\$271	,110.40	\$11,858,455.72		
Period	Average IHP			\$5,208		
				HA	ONA	
	Total Max Grants			1	0	
	19 Declarations IHP Programmatica	lly Open - Close	d Registration *			
Other IHP Active	Housing Assistance	443	\$1,562,680.34			
Other IIII- Active	Other Needs Assistance	1,027	\$1,463,218.61			
	Total IHP	\$3,02	5,898.95			
	Total IHP Approved in Past Week	\$3,67	6,558.12			





FEMA's mission is helping people before, during, and after disasters.