The Disaster Center is dedicated to the idea that disaster mitigation is cost effective and individuals pursuing their own interest are the greatest potential force for disaster reduction.

Please consider making a small donation to the Disaster Center



When disaster mitigation is cost effective, we are on the road to bringing disasters to an end.



FEMA Daily Operations Briefing Thursday, January 15, 2015 8:30 a.m. EST

Significant Activity: Jan 14-15



Significant Events: None

Significant Weather:

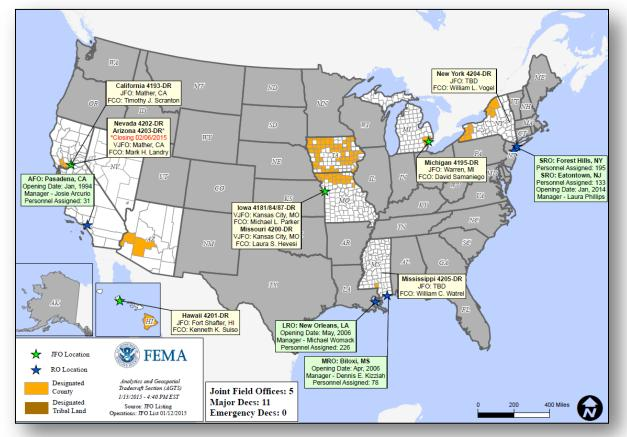
- Heavy rain & snow Intermountain West & Northern Rockies
- Heavy rain Pacific Northwest
- Moderate to heavy rain: central/eastern Gulf Coast
- Critical Fire Weather Areas/Red Flag Warnings: None
- Space Weather: past 24 hours none observed; next 24 hours none predicted

Tropical Activity: No activity affecting U.S. or territories

FEMA Readiness: No significant activity

Open Field Offices as of Jan 15





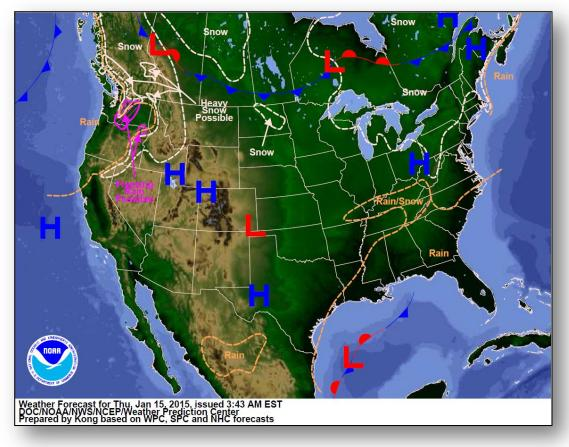
Joint Preliminary Damage Assessments



Region				Number o				
	State / Location	Event	IA/PA	Requested	Complete	Start – End		
I	VT	Severe Winter Storm Dec 9, 2014	PA	12	0	12/17/14 – TBD		

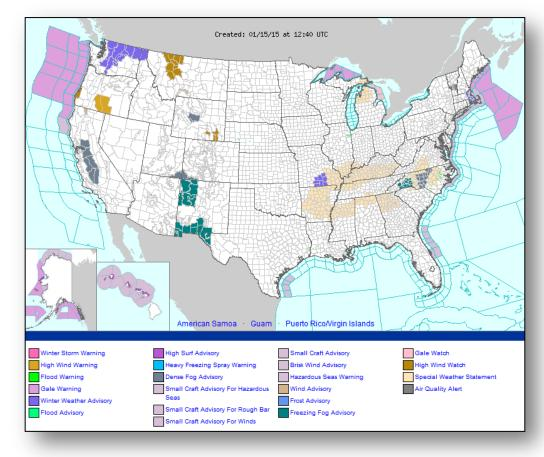
National Weather Forecast





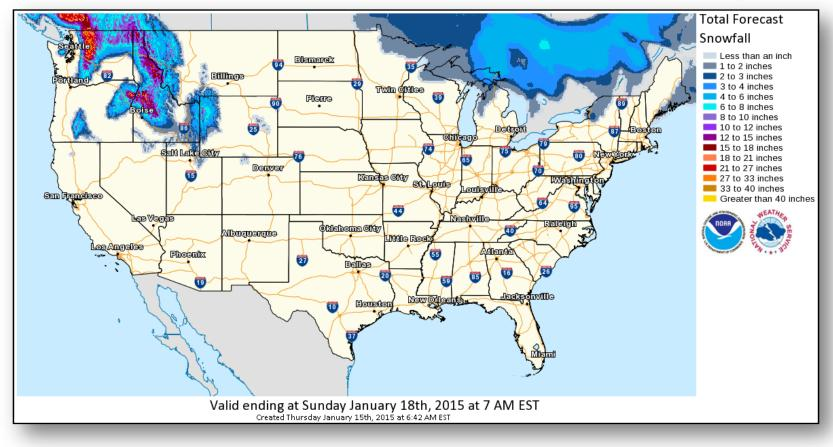
Active Watches/Warnings





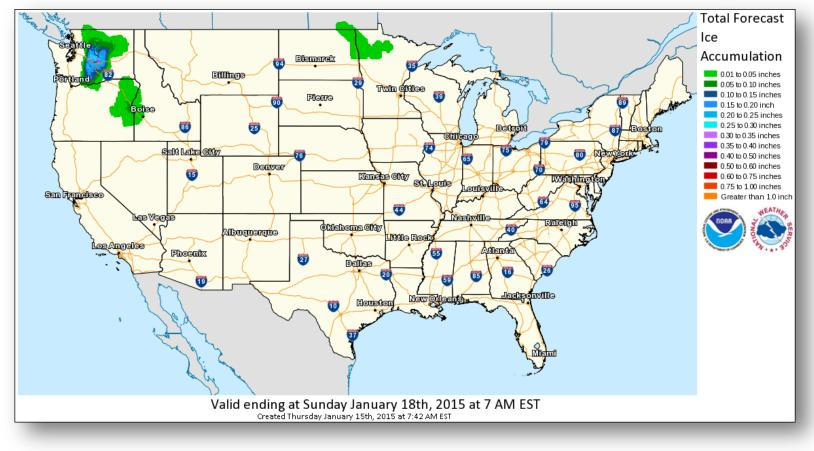
Total Forecast Snowfall





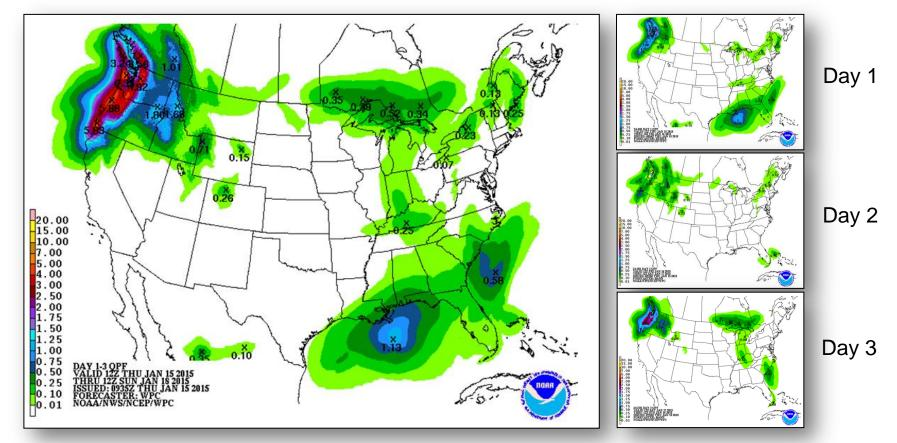
Total Forecast Ice





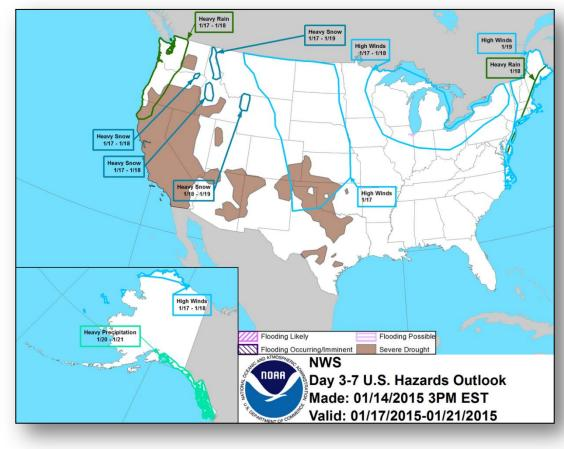
Precipitation Forecast – 3 Day





Hazard Outlook: Jan 17–21







Space Weather



NOAA Scales Activity (Range: 1/minor to 5/extreme)	Past 24 Hours	Current	Next 24 Hours
Space Weather Activity:	None	None	None
Geomagnetic Storms	None	None	None
Solar Radiation Storms	None	None	None
Radio Blackouts	None	None	None



Sunspot Activity



FEMA Readiness – Deployable Teams /Assets



Deployable Teams/Assets											
Resource	Status	Total	FMC Available				Partially Available	Not Available	Detailed Deployed Activated	Comments	Rating Criterion
FCO		40	20	50%	0	2	18		OFDC Readiness: <u>FCO Green Yellow Red</u> Type 1 3+ 2 1 Type 2 4+ 3 2		
FDRC		10	8	80%	0	0	2		Type 2 4+ 3 2 Type 3 4 3 2 FDRC 3 2 1		
US&R		28	27	96%	0	1	0	NM-TF1 (Red – Personnel shortages)	Green = Available/FMC Yellow = Available/PMC Red = Out-of-Service Blue = Assigned/Deployed		
National IMAT		3	1	33%	0	0	2	 IMAT East 1 – Deployed to FEMA HQ IMAT West – Deployed to GA 	Green: 3 avail Yellow: 1-2 avail Red: 0 avail (Individual N-IMAT red if 50% of Section Chiefs and/or Team Leader is unavailable for deployment.)		
Regional IMAT		13	7	54%	0	4	2	Not Mission Capable (NMC): • Regions IV-3, V, VI-1 & IX-1 (personnel shortages) <u>Deployed</u> • Region II-1 to NY • Region IX-2 to CA	 Green: 7 or more avail Yellow: 4 - 6 teams available Red: > 8 teams deployed/unavailable <i>R-IMAT also red if TL Ops/Log Chief is unavailable and has no qualified replacement.</i> 		
MCOV		60	59	98%	0	1	0		Green = 80 – 100% avail Yellow = 60 – 79% avail Red = 59% or below avail Readiness remains 95%		

FEMA Readiness – National/Regional Teams



National/Regional Teams											
Resource	Status	Total	FMC Available		-		Partially Available	Not Available	Deployed/ Activated	Comments	Rating Criterion
NWC		5	5	100%	0	0	Activated	Enhanced Watch (day only)	•Green = FMC		
NRCC		2	344	89%	0	44	Not Activated		• Yellow = PMC • Red = NMC		
HLT		1	N/A	N/A	0	0	Not Activated				
DEST							Not Activated				
RRCCs		10	10	100%	0	0	Not Activated				
RWCs/MOCs		10	10	100%	0	0	Not Activated				



FEMA's mission is to support our citizens and first responders to ensure that as a nation we work together to build, sustain, and improve our capability to prepare for, protect against, respond to, recover from, and mitigate all hazards.