The Disaster Center is dedicated to the idea that disaster mitigation is cost effective and individuals pursuing their own interest are the greatest potential force for disaster reduction.

Please consider making a small donation to the Disaster Center



When disaster mitigation is cost effective, we are on the road to bringing disasters to an end.



FEMA

Daily Operations Briefing Wednesday, January 18, 2017 8:30 a.m. EST

Significant Activity – Jan 17-18



Significant Events: None

Significant Weather:

- Freezing rain possible Pacific Northwest to Northern Rockies and Central Great Basin; Northeast
- Flash flooding possible northern CA; Southern Plains to Lower Mississippi Valley
- Heavy snow possible Northern Intermountain to Northern Rockies; northern to central CA
- Rain and snow Pacific Northwest to Northern Rockies, central CA and Southwest; Central Appalachians to Northeast
- Rain and thunderstorms Southern Plains to Middle Mississippi and Tennessee valleys; Southeast
- Rain Pacific Northwest to southern CA
- Space Weather Past 24 hours none; next 24 hours minor; geomagnetic storms reaching G1 level likely

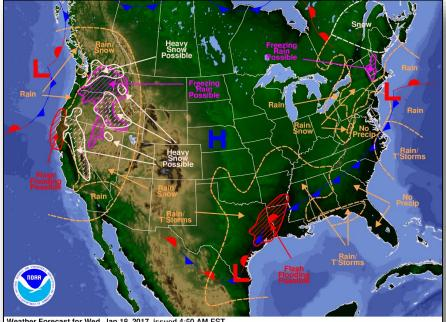
Tropical Activity Western Pacific: No activity affecting U.S. interests

Earthquake Activity: No significant activity

Declaration Activity: None

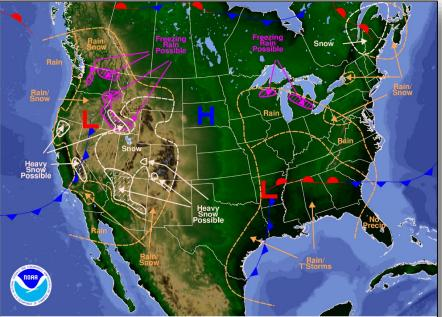
National Weather Forecast





Today

Weather Forecast for Wed, Jan 18, 2017, issued 4:50 AM EST DOC/NOAA/NWS/NCEP/Weather Prediction Center Prepared by Mcrevnolds based on WPC, SPC and NHC forecasts

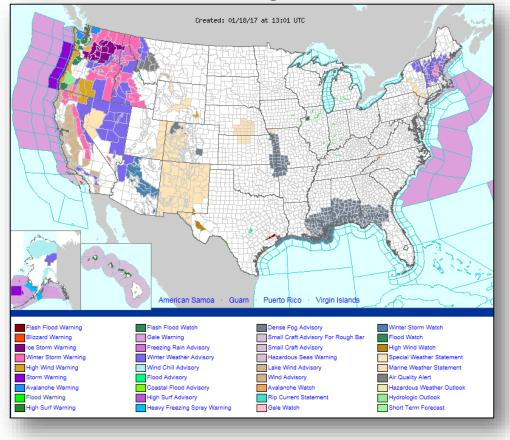


Weather Forecast for Thu, Jan 19, 2017, issued 5:07 AM EST Wed, Jan 18, 2017 DOC/NOAA/NWS/NCEP/Weather Prediction Center Prepared by Mcreynolds based on WPC, SPC and NHC forecasts



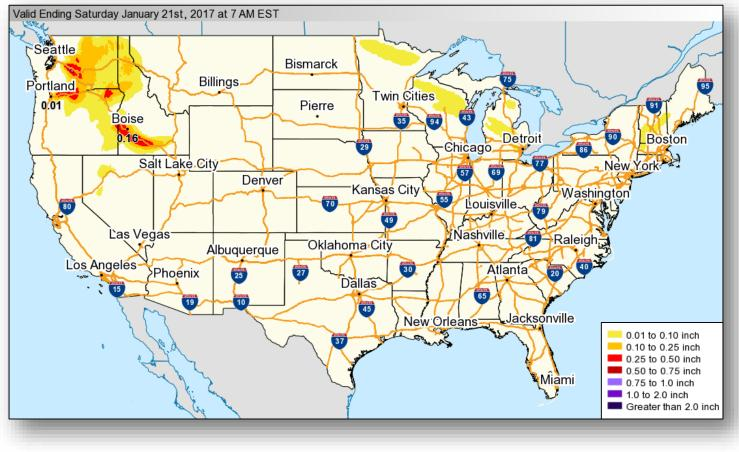
Active Watches and Warnings





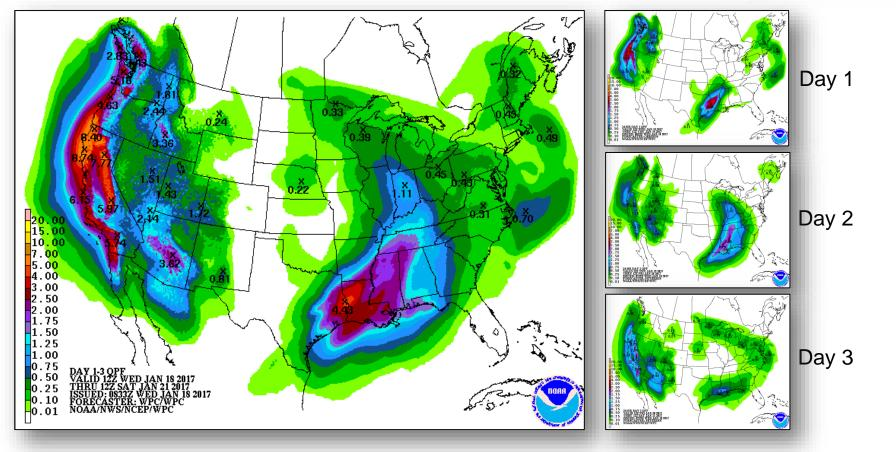
Forecast Ice – Days 1-3





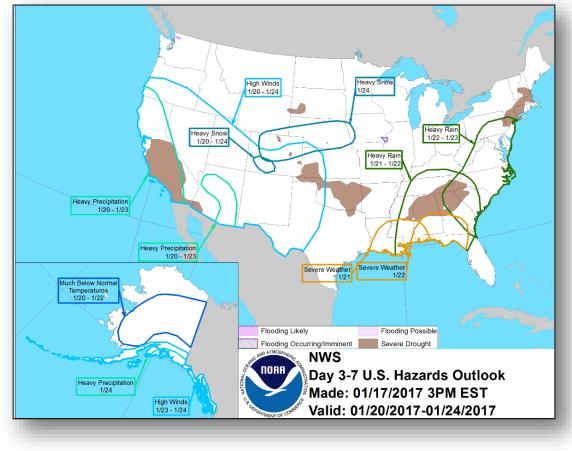
Precipitation Forecast – Days 1-3





Hazards Outlook – Jan 20-24





Joint Preliminary Damage Assessments



Region	State /	Event	IA/PA	Number of	Start – End		
C C	Location			Requested	Completed		
IV	GA	Severe storms, straight-line winds &	IA	1	1	1/11-1/12	
IV	GA	tornadoes – January 2-3, 2017	PA	8	8	1/11-1/16	
VIII	SD	Snowstorms – November 23-December 26, 2016	PA	24	0	1/17-TBD	

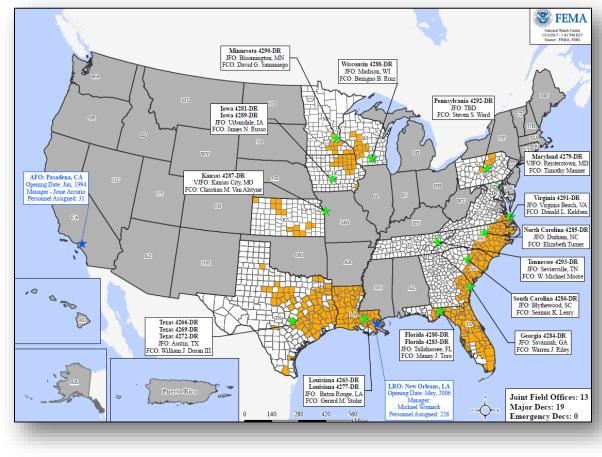
Disaster Requests & Declarations



Declaration Requests in Process	Requests APPROVED (since last report)	Requests DENIED (since last report)	
3	Date Requested	0	0
Newtok Village (Yupik Tribe, Bethel Borough, AK) – DR Flooding, persistent erosion, and permafrost degradation	December 24, 2016		
GA – DR Severe storms, tornadoes, and straight-line winds	January 9, 2017		
OR- DR Severe winter storm, flooding, landslides, and mudslides	January 13, 2017		

Open Field Offices





Readiness – Deployable Teams and Assets



Resource	Status	Total		/IC lable	Partially Available	Not Available	Detailed, Deployed, Activated	Comments	Rating Criteria		
National IMAT		3	2	67%	0	0	0	East-1 will be on Alert beginning Jan 18 for Presidential Inauguration East-2 to LA (DR-4277)	Green: >3 Teams Available Yellow: 1 - 2 Teams Available Red: 0 Teams Available <i>N-IMAT red if 50% of Section Chiefs or Team</i> Leader unavailable for deployment		
Regional IMAT		13	8	62%	0	2	3	Region IV-1 to NC (DR-4285) Reconstituting Region VII to IA (DR-4281) Reconstituting <u>Deployed:</u> Region III to VA (DR-4291); will deploy to VA EOC on Jan 19 for Presidential Inauguration Region V to MN (DR-4290) Region VI-1 to TN (DR-4293)	Green > 6 Teams Available Yellow: 4 - 6 Teams Available Red: 0 - 4 Teams Available <i>R-IMAT also red if TL or Ops / Log Chief is</i> <i>unavailable & has no qualified replacement</i>		
FCO		37	5	14%	0	5	27		OCD Readiness FCO Green Yellow Red Type 1 3+ 2 1		
FDRC		11	3	27%	0	2	6		Type 2 4+ 3 2 Type 3 4+ 3 2 FDRC 3 2 1		
US&R		28	28	100%	0	0	0		Green: >66% Available Yellow: 33% - 66% Available Red: <33% Available		
MERS		18	18	100%	0	0	0	Frederick assets deployed for Presidential Inauguration (Jan 17-23)	Green: >66% Available Yellow: 33% - 66% Available Red: <33% Available		

Readiness – National and Regional Teams

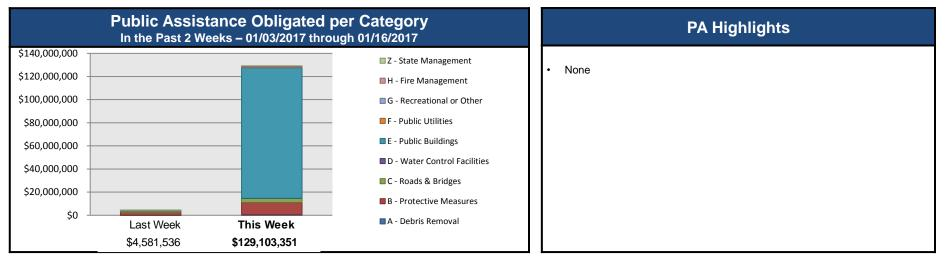


Resource	Status	Total		MC ilable	Partially Available	Not Available	Status	Comments	Rating Criteria
NWC		5	5	100%	0	0	Watch/Steady State	Will go to Enhanced Watch on Jan 20 for Presidential Inauguration	
NRCC		2	2	100%	0	0	Not Activated	Will be on Alert beginning Jan 18 for Presidential Inauguration	
HLT		1	1	100%	0	0	Not Activated		• Green = FMC • Yellow = PMC • Red = NMC
RRCCs		10	10	100%	0	0	Not Activated	Region III will go to Level III (day shift) on Jan 19; Level III (24/7) on Jan 20 for Presidential Inauguration	
RWCs/MOCs		10	9	90%	1	0	Activated	Region III at Enhanced Watch (day shift) for Presidential Inauguration	

Public Assistance Grant Program



		PA Project Worksheets Obligated in past week, as of 01/16/17 at 1500 EDT											
	Emergene	cy Work											
PA Category	A - Debris Removal	B - Protective Measures	C - Roads & Bridges	D - Water Control Facilities	E - Public Buildings	F - Public Utilities	G - Recreational or Other	H - Fire Management	Z - State Management	Total			
Number Of PWs Obligated	19	50	90	1	28	10	13	4	1	216			
Federal Share Obligated	\$578,939	\$10,413,945	\$3,652,491	\$23,443	\$112,928,558	\$278,688	\$404,737	\$779,395	\$43,155	\$129,103,351			

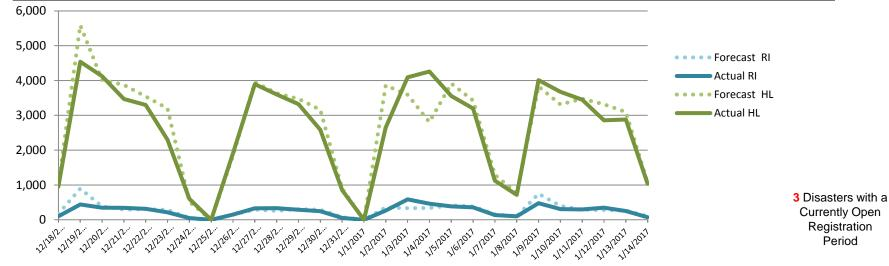


NPSC Activity



NPSC Call Activity in the Past Week 1/09/2017 through 1/15/2017										
Call Type Projected Calls Actual Calls Average Speed of Answer Maximum Dela										
Registration Intake:	2,187	1,852	:13	5:53						
Helpline:	18,863	18,623	:13	7:59						
Combined:	21,050	20,475	:13	7:59						

NPSC Call Forecasting and Actual Calls Over the Past 4 Weeks 12/18/2016 through 01/14/2017



Individual Assistance Activity



	Individuals and	Households Prog	ram Activity As Of:	1/16/17	IHP Approved per Category in the Past 2 Weeks – 12/26/2016 through 1/9/2017					
		In Pa	st 7 Days	Cumulative						
	Applicants Approved Amount Approved		Applicants Approved	oplicants Approved Amount Approved						
	4285-NC	Declared 10-10-2016	End Of Reg Period 01-23-20	17		\$4,500,000				
	Housing Assistance	307	\$750,769.94	18,576	\$61,714,739.93	\$4,500,000				Liousing Dontal
	Other Needs Assistance	119	\$339,547.34	17,579	\$27,176,371.89	\$4,000,000				Housing - Rental
Open Registration Period	Total IHP	\$1,09	0,317.28	\$88,89	1,111.82	\$4,000,000				
	Average IHP			\$3,	,154	¢2,500,000				Housing -
	Total Max Grants			142		\$3,500,000				Repair/Replace
	4290-MN	Declared 11-02-2016	End Of Reg Period 01-30-20	17						Housing - Other
	Housing Assistance	37	\$135,329.12	512	\$1,950,066.10	\$3,000,000 +				
	Other Needs Assistance	11	\$7,763.79	176	\$152,536.48					Other Needs -
Open Registration Period	Total IHP	\$143	3,092.91	\$2,102,602.58		\$2,500,000				Personal Property
	Average IHP			\$3,795		\$2,000,000 +				
	Total Max Grants				0					Other Needs -
	4293-TN	Declared 12-15-2016	End Of Reg Period 02-13-20	117						Medical/Dental
	Housing Assistance	29	\$72,298.10	315	\$1,287,417.81	\$1,500,000 +			_	Other Needs -
	Other Needs Assistance	24	\$148,706.88	191	\$1,097,217.10					Transportation
Open Registration Period	Total IHP	\$221,004.98		\$2,384,634.91		\$1,000,000 +	_			Other Needs - Other
	Average IHP			\$7,	,248		- 1			
	Total Max Grants			27		\$500,000 -	_		-	
	15 Declarations IHP Programmatical	ly Open - Closed Registration *								
Other IHP Active	Housing Assistance 637		\$2,009,384.86			\$0 ⊥		Last Week	This Week	
	Other Needs Assistance	304	\$858,416.53							
	Total IHP	\$2,86	7,801.39					\$4,744,334	\$4,322,217	
	Total IHP Approved in Past Week	\$4,32	2,216.56							





FEMA's mission is to support our citizens and first responders to ensure that as a nation we work together to build, sustain, and improve our capability to prepare for, protect against, respond to, recover from, and mitigate all hazards.