The Disaster Center is dedicated to the idea that disaster mitigation is cost effective and individuals pursuing their own interest are the greatest potential force for disaster reduction.

Please consider making a small donation to the Disaster Center



When disaster mitigation is cost effective, we are on the road to bringing disasters to an end.



# **FEMA**

## **Daily Operations Briefing**

Friday, January 23, 2015

8:30 a.m. EST

## Significant Activity: Jan 22 - 23



Significant Events: None

#### **Significant Weather:**

- Snow Northern Plains, eastern TX, Ohio Valley to Mid-Atlantic, and Northeast
- Rain/snow mix Northern Intermountain, Tennessee Valley to Mid-Atlantic
- Rain and thunderstorms Gulf Coast to Mid-Atlantic
- Rain Pacific Northwest to Northern Intermountain; Southern Plains to Mid-Atlantic
- Elevated Fire Weather Areas: southern CA; Red Flag Warnings: None
- Space Weather: past 24 hours none; next 24 hours none

**Tropical Activity:** No activity affecting U.S. or territories

FEMA Readiness: Region IX RWC at Enhanced Watch, 24/7

**Disaster Activity: None** 

## Open JFOs Friday, January 23, 2015



															#	Day	/s O	pen		# Da	ys Ti	II Clos	se
JFO	Event Nbr	Date Opened	Est Closed Date≜	Op Period End	# of Counties Declared	Level	# of JFO Staff	0	30	60	90	120	150	180	210	240	270	300	33(	0,36	0,390	),420,	450
Hawaii	4201	11/04/2014		01/08/2015	1	Ш	0		79	0													
New York	4204	01/05/2015		01/26/2015	9	Ш	63	17 0															
Mississippi	4205	01/07/2015			1	I	0	15 <mark>0</mark>															
Nevada	4202	11/05/2014	01/30/2015	01/23/2015	1	Ш	10		78	8	86												
Michigan	4195	09/26/2014	01/30/2015	01/27/2015 Final	3	II	59		1	18		<mark>8</mark> 126											
Iowa	4184	07/24/2014	02/06/2015	12/19/2014	26	III	19			1	182			15 1	97								
Arizona	4203	11/05/2014	02/06/2015	01/28/2015	2	Ш	16		78	1	93												
California	4193	09/15/2014	02/13/2015	01/22/2015	2	Ш	47			129		22	151										
Missouri	4200	10/31/2014	04/30/2015	01/16/2015	20	Ш	73		83			98		181									

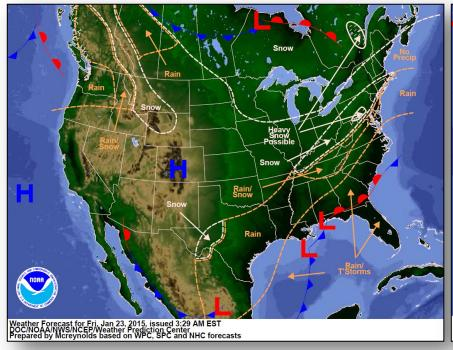
## Disaster Requests & Declarations

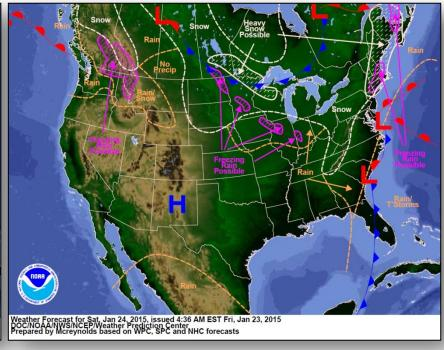


Declaration Requests in Process	Requests APPROVED (since last report)	Requests DENIED (since last report)		
1	Date Requested	0	0	
Soboba Band of Luiseño Indian Reservation – DR Severe Storms, Flooding, and Mudslides	January 15, 2015			

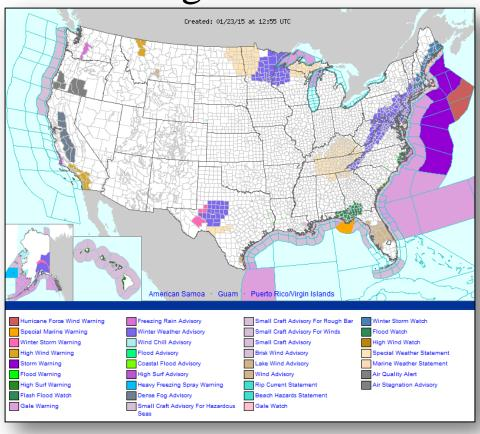
#### National Weather Forecast







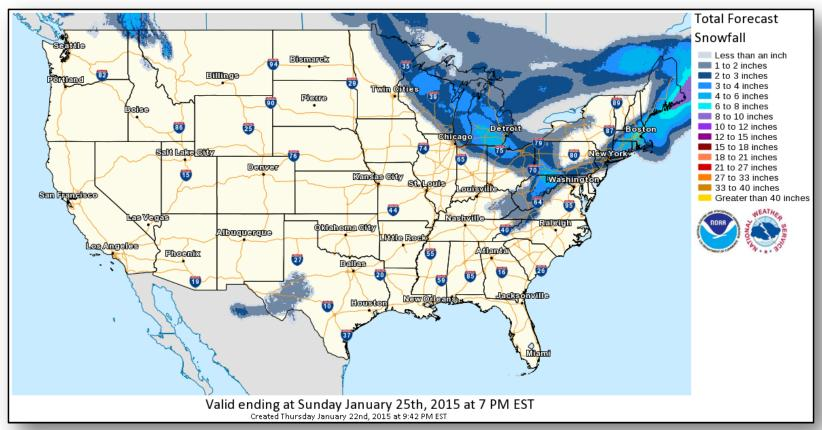
## Active Watches/Warnings





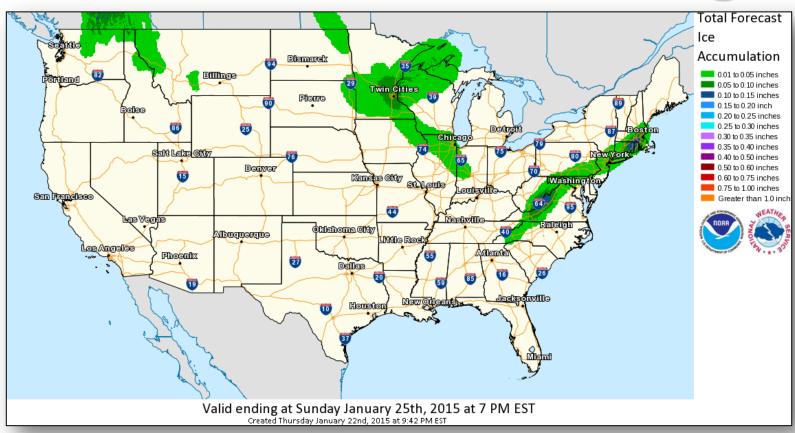
#### Total Forecast Snowfall





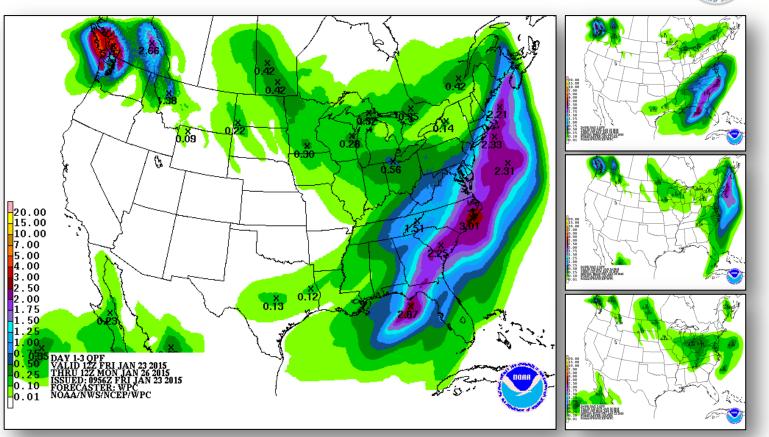
#### Total Forecast Ice





## Precipitation Forecast – 3 Day





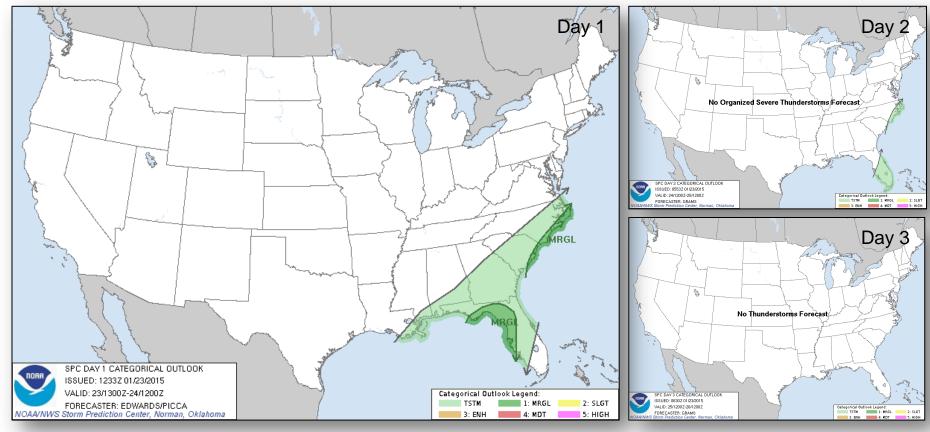
Day 1

Day 2

Day 3

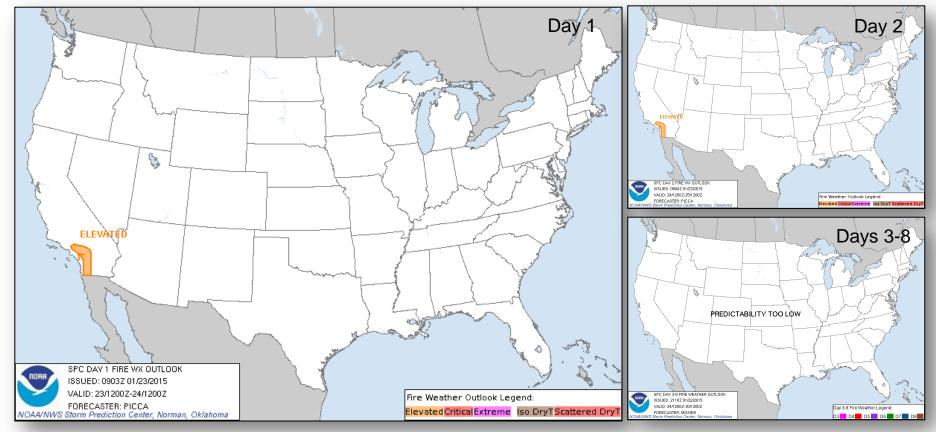
## Convective Outlook, Days 1-3





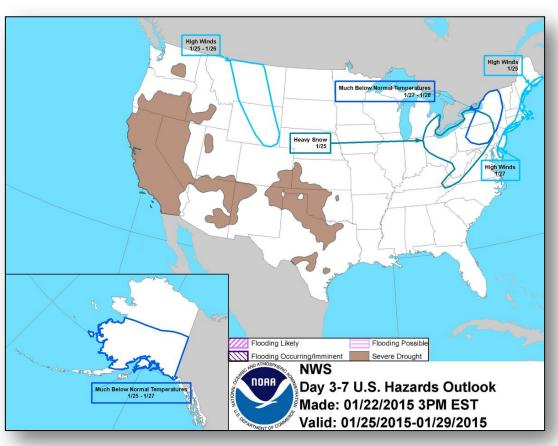
## Fire Weather Outlook, Days 1 - 8





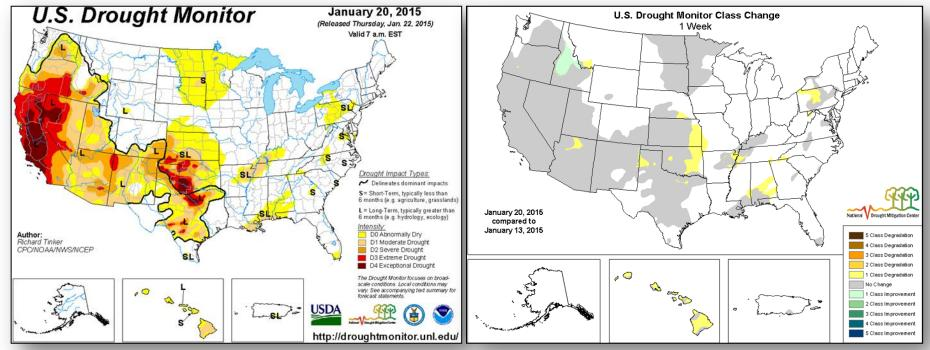
#### Hazard Outlook: Jan 25 - 29





## U.S. Drought Monitor

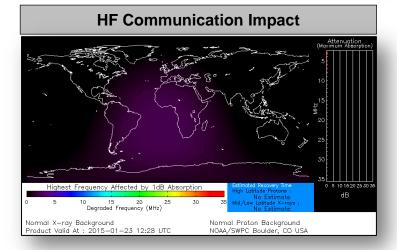





## Space Weather



NOAA Scales Activity (Range: 1/minor to 5/extreme)	Past 24 Hours	Current	Next 24 Hours
Space Weather Activity:	None	None	None
Geomagnetic Storms	None	None	None
Solar Radiation Storms	None	None	None
Radio Blackouts	None	None	None





#### FEMA Readiness – Deployable Teams /Assets



	Deployable Teams/Assets														
Resource	Status	Total	FMC Available								Partially Available	Not Available	Detailed Deployed Activated	Comments	Rating Criterion
FCO		39	19	49%	0	2	18		OFDC Readiness:  FCO Green Yellow Red  Type 1 3+ 2 1  Type 2 4+ 3 2						
FDRC		10	8	80%	0	0	2		Type 3 4 3 2  FDRC 3 2 1						
US&R		28	27	96%	0	1	0	NM-TF1 (Red – Personnel shortages)	Green = Available/FMC     Yellow = Available/PMC     Red = Out-of-Service     Blue = Assigned/Deployed						
National IMAT		3	0	0%	0	0	3	IMAT East 1 – Deployed to FEMA HQ     IMAT East 2 – Deployed to GA     IMAT West – Deployed to GA (will de-mob 1/24)	Green: 3 avail Yellow: 1-2 avail Red: 0 avail (Individual N-IMAT red if 50% of Section Chiefs and/or Team Leader is unavailable for deployment.)						
Regional IMAT		13	7	54%	0	4	2	Not Mission Capable (NMC):  Regions IV-3, V, VI-1 & IX-1 (personnel shortages)  Deployed  Region II-1 to NY  Region IX-2 to CA	Green: 7 or more avail Yellow: 4 - 6 teams available Red: > 8 teams deployed/unavailable R-IMAT also red if TL Ops/Log Chief is unavailable and has no qualified replacement.						
MCOV		60	59	98%	0	1	0		Green = 80 – 100% avail     Yellow = 60 – 79% avail     Red = 59% or below avail     Readiness remains 95%						

#### FEMA Readiness – National/Regional Teams



	National/Regional Teams												
Resource	Status	Total	FMC Available		Partially Available	Not Available	Deployed/ Activated	Comments	Rating Criterion				
NWC		5	5	100%	0	0	Activated	Enhanced Watch (Day Shift)	• Green = FMC				
NRCC		2	344	89%	0	44	Not Activated		• Yellow = PMC • Red = NMC				
HLT		1	N/A	N/A	0	0	Not Activated						
DEST							Not Activated						
RRCCs		10	10	100%	0	0	Not Activated						
RWCs/MOCs		10	10	100%	0	0	Not Activated	Region IX - Enhanced Watch (24/7)					



FEMA's mission is to support our citizens and first responders to ensure that as a nation we work together to build, sustain, and improve our capability to prepare for, protect against, respond to, recover from, and mitigate all hazards.