The Disaster Center is dedicated to the idea that disaster mitigation is cost effective and individuals pursuing their own interest are the greatest potential force for disaster reduction.

Please consider making a small donation to the Disaster Center



When disaster mitigation is cost effective, we are on the road to bringing disasters to an end.



FEMA

Daily Operations Briefing

Sunday, January 25, 2015

8:30 a.m. EST

Significant Activity: Jan 24-25



Significant Events: None

Significant Weather:

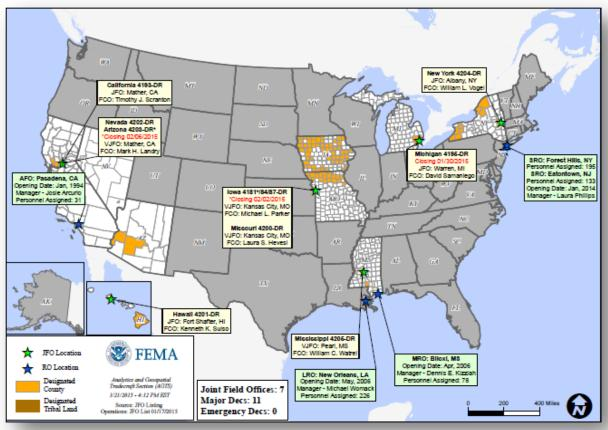
- Heavy snow possible Ohio Valley to the Northeast U.S.
- Rain Desert Southwest
- Above normal temperatures Central U.S.
- Elevated Fire Weather Area: Southern CA; Red Flag Warnings: None
- Space Weather: Past 24 hours None; Next 24 hours Minor, (G1)

Tropical Activity: No activity affecting U.S. or territories

FEMA Readiness: Region IX RWC at Enhanced Watch, 24/7

Open Field Offices as of Jan 25





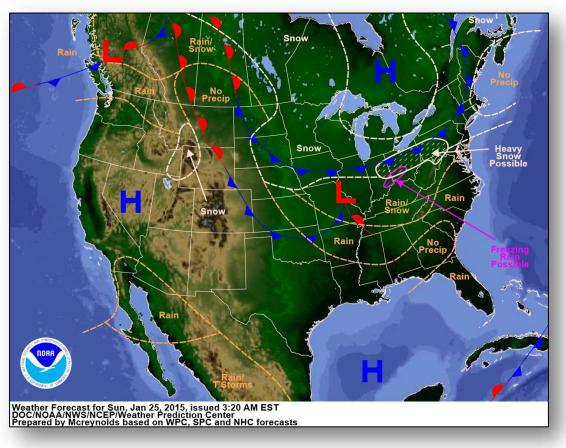
Disaster Requests & Declarations



Declaration Requests in Process	Requests APPROVED (since last report)	Requests DENIED (since last report)	
2	Date Requested	0	0
Soboba Band of Luiseño Indian Reservation – DR Severe Storms, Flooding, and Mudslides	January 15, 2015		
Vermont – DR Severe Winter Storm	January 23, 2015		

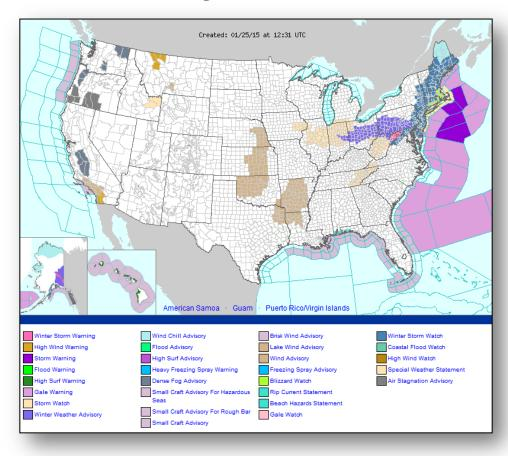
National Weather Forecast





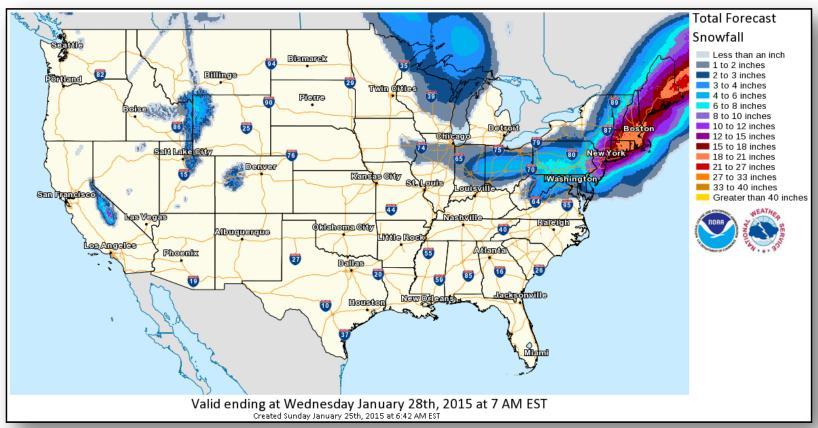
Active Watches/Warnings





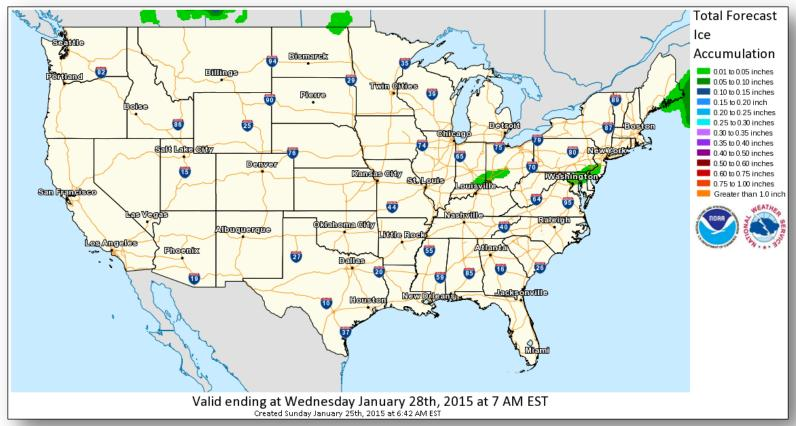
Total Forecast Snowfall





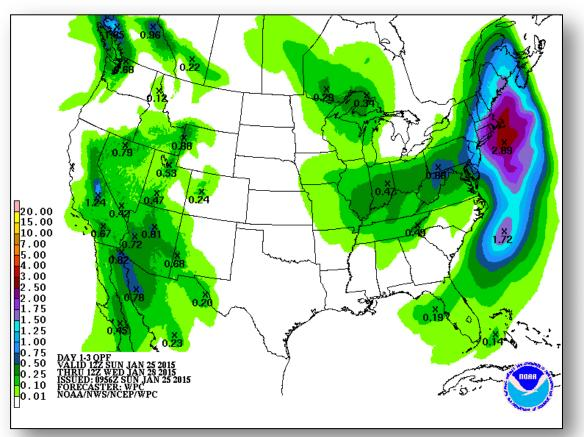
Total Forecast Ice

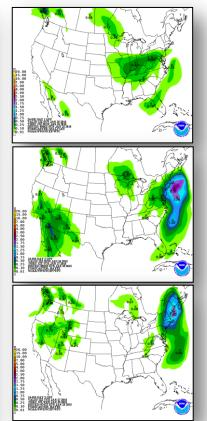




Precipitation Forecast – 3 Day







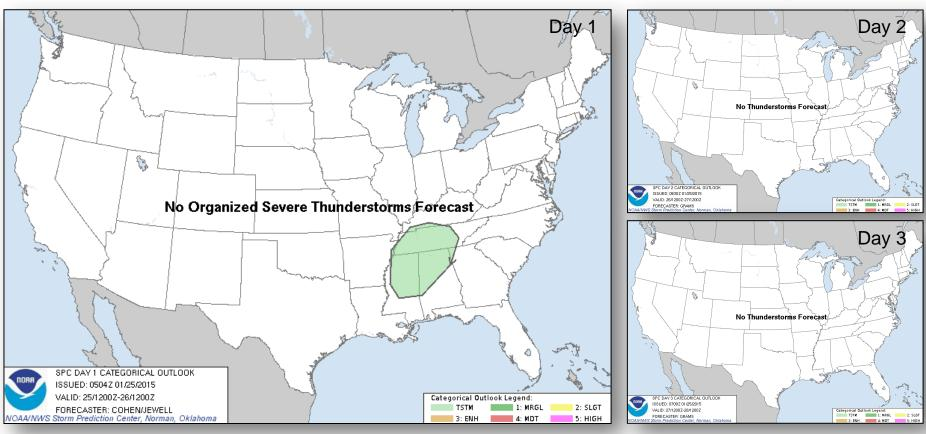
Day 1

Day 2

Day 3

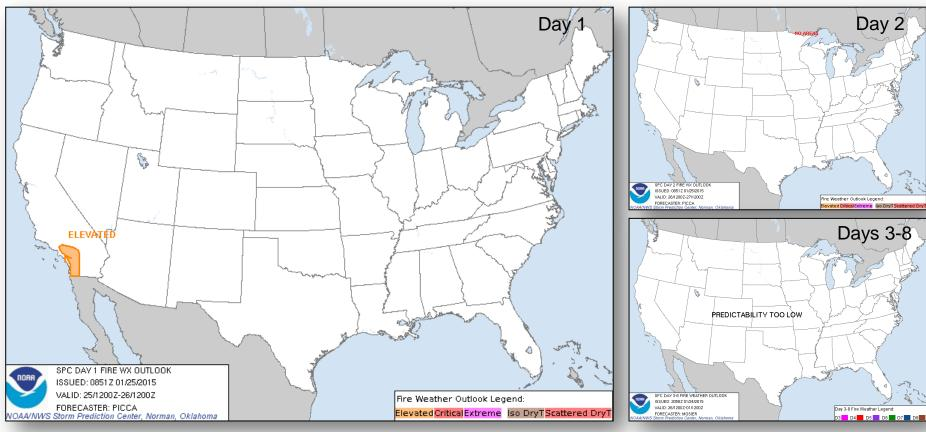
Convective Outlook, Days 1-3





Fire Weather Outlook, Days 1 - 8

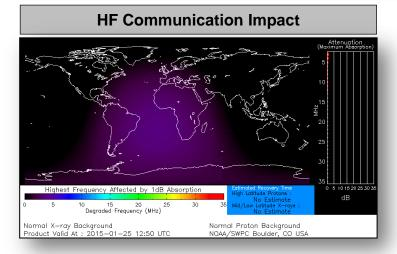


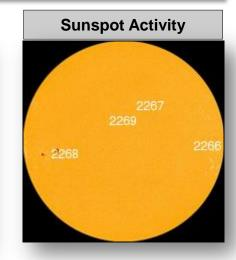


Space Weather



NOAA Scales Activity (Range: 1/minor to 5/extreme)	Past 24 Hours	Current	Next 24 Hours
Space Weather Activity:	None	None	Minor
Geomagnetic Storms	None	None	G1
Solar Radiation Storms	None	None	None
Radio Blackouts	None	None	None





FEMA Readiness – Deployable Teams /Assets



Deployable Teams/Assets											
Resource	Status	Total	FMC Available				Partially Available	Not Available	Detailed Deployed Activated	Comments	Rating Criterion
FCO		39	19	49%	0	2	18		OFDC Readiness: FCO Green Yellow Red Type 1 3+ 2 1 Type 2 4+ 3 2		
FDRC		10	8	80%	0	0	2		Type 3 4 3 2 FDRC 3 2 1		
US&R		28	27	96%	0	1	0	NM-TF1 (Red – Personnel shortages)	Green = Available/FMC Yellow = Available/PMC Red = Out-of-Service Blue = Assigned/Deployed		
National IMAT		3	0	0%	0	0	3	IMAT East 1 – Deployed to FEMA HQ IMAT East 2 – Deployed to GA IMAT West – Demobilizing from GA 1/24	Green: 3 avail Yellow: 1-2 avail Red: 0 avail (Individual N-IMAT red if 50% of Section Chiefs and/or Team Leader is unavailable for deployment.)		
Regional IMAT		13	7	54%	0	4	2	Not Mission Capable (NMC): Regions IV-3, V, VI-1 & IX-1 (personnel shortages) Deployed Region II-1 to NY Region IX-2 to CA	Green: 7 or more avail Yellow: 4 - 6 teams available Red: > 8 teams deployed/unavailable R-IMAT also red if TL Ops/Log Chief is unavailable and has no qualified replacement.		
MCOV		60	59	98%	0	1	0		Green = 80 – 100% avail Yellow = 60 – 79% avail Red = 59% or below avail Readiness remains 95%		

FEMA Readiness – National/Regional Teams



National/Regional Teams											
Resource	Status	Total	FMC Available		_		Partially Available	Not Available	Deployed/ Activated	Comments	Rating Criterion
NWC		5	5	100%	0	0	Activated	Enhanced Watch (Day Shift)	• Green = FMC		
NRCC		2	344	89%	0	44	Not Activated		• Yellow = PMC • Red = NMC		
HLT		1	N/A	N/A	0	0	Not Activated				
DEST							Not Activated				
RRCCs		10	10	100%	0	0	Not Activated				
RWCs/MOCs		10	10	100%	0	0	Not Activated	Region IX – Enhanced Watch (24/7)			



FEMA's mission is to support our citizens and first responders to ensure that as a nation we work together to build, sustain, and improve our capability to prepare for, protect against, respond to, recover from, and mitigate all hazards.