The Disaster Center is dedicated to the idea that disaster mitigation is cost effective and individuals pursuing their own interest are the greatest potential force for disaster reduction.

Please consider making a small donation to the Disaster Center



When disaster mitigation is cost effective, we are on the road to bringing disasters to an end.



FEMA

Daily Operations Briefing

Saturday, January 31, 2015

8:30 a.m. EST

Significant Activity: Jan 30-31



Significant Events: No significant activity

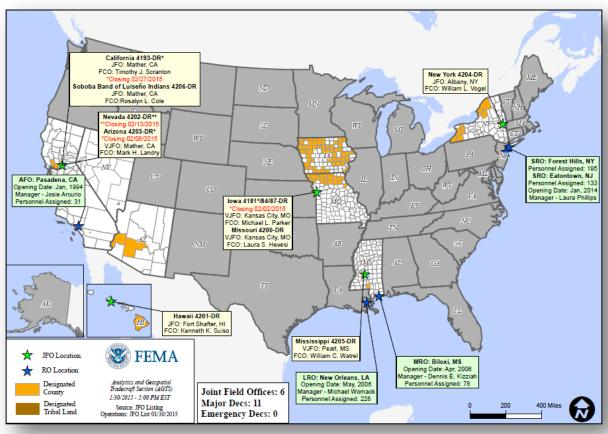
Significant Weather:

- Widespread snow Ohio Valley to New England
- Rain and snow Central Great Basin and Central/Southern Plains
- Showers and thunderstorms Desert Southwest
- Elevated Fire Weather Areas / Red Flag Warnings: None
- Space Weather: Past 24 hours None; Next 24 hours minor, G1 Geomagnetic storms

FEMA Readiness: Region IX RWC at Enhanced Watch, 24/7 for Super Bowl

Open Field Offices as of Jan 31





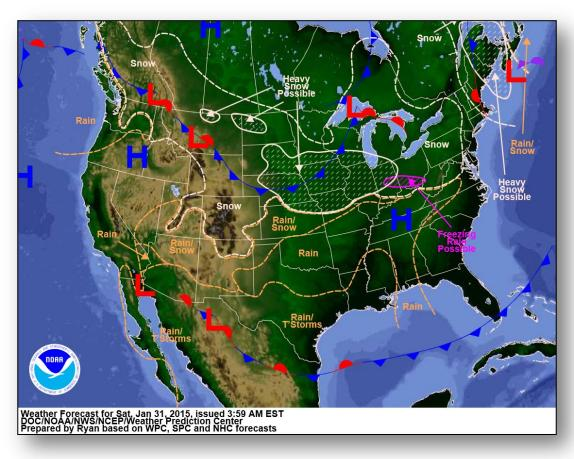
Disaster Requests & Declarations



Declaration Requests in Process	Requests APPROVED (since last report)	Requests DENIED (since last report)	
1	Date Requested	0	0
Vermont – DR Severe Winter Storm	January 23, 2015		

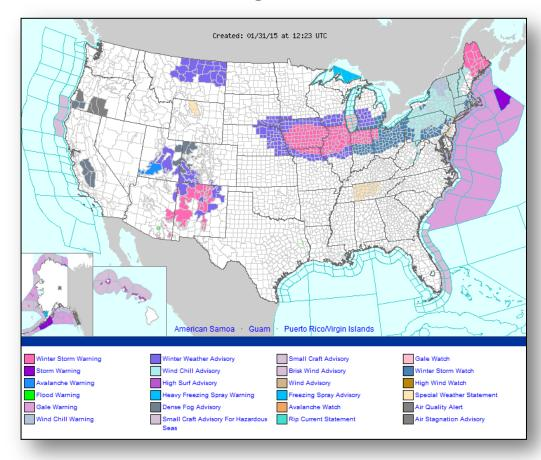
National Weather Forecast





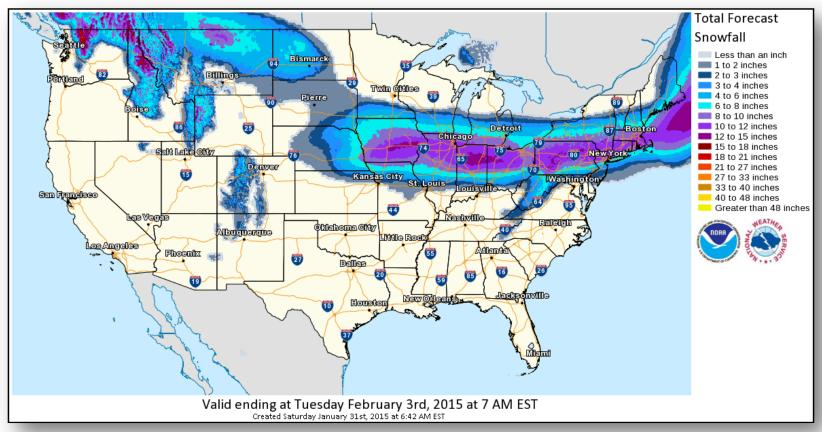
Active Watches/Warnings





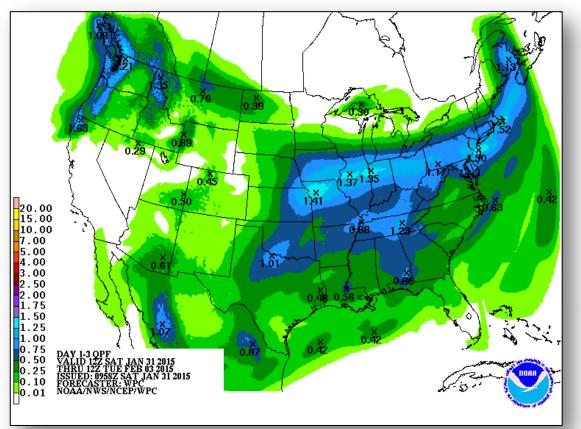
Total Forecast Snowfall

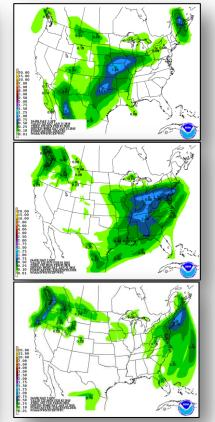




Precipitation Forecast – 3 Day







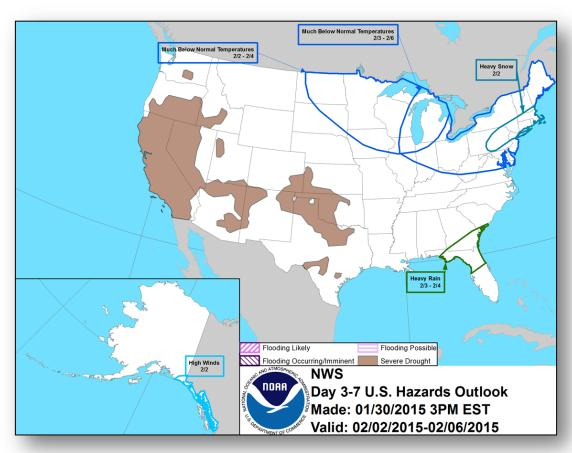
Day 1

Day 2

Day 3

Hazard Outlook: Feb 2-6

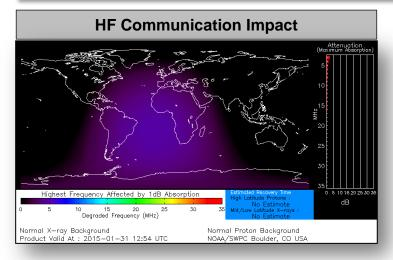


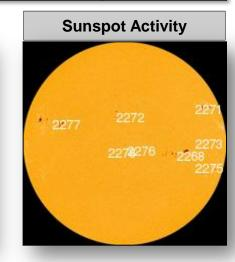


Space Weather



NOAA Scales Activity (Range: 1/minor to 5/extreme)	Past 24 Hours	Current	Next 24 Hours
Space Weather Activity:	None	None	Minor
Geomagnetic Storms	None	None	G1
Solar Radiation Storms	None	None	None
Radio Blackouts	None	None	None





FEMA Readiness – Deployable Teams /Assets



Deployable Teams/Assets													
Resource	Status	Total	FMC Available						Partially Available	Not Available	Detailed Deployed Activated	Comments	Rating Criterion
FCO		38	20	53%	0	1	17		OFDC Readiness: FCO Green Yellow Red Type 1 3+ 2 1 Type 2 4+ 3 2				
FDRC		10	8	80%	0	0	2		Type 2 4+ 3 2 Type 3 4 3 2 FDRC 3 2 1				
US&R		28	27	96%	0	1	0	NM-TF1 (Red – Personnel shortages)	Green = Available/FMC Yellow = Available/PMC Red = Out-of-Service Blue = Assigned/Deployed				
National IMAT		3	1	33%	0	0	2	 IMAT East 1 – Deployed to FEMA HQ IMAT East 2 – Deployed to GA 	Green: 3 avail Yellow: 1-2 avail Red: 0 avail (Individual N-IMAT red if 50% of Section Chiefs and/or Team Leader is unavailable for deployment.)				
Regional IMAT		13	8	62%	0	4	1	Not Mission Capable (NMC): Regions IV-3, V, VI-1 & IX-1 (personnel shortages) Deployed Region IX-2 to CA Region II returned to home station * Green: 7 or more avai Red: > 8 teams deploy * Rel/MAT also red if TL * unavailable and has n * replacement.					
MCOV		60	59	98%	0	1	0		Green = 80 – 100% avail Yellow = 60 – 79% avail Red = 59% or below avail Readiness remains 95%				

FEMA Readiness – National/Regional Teams



National/Regional Teams													
Resource	Status	Total	FMC Available		_		_		Partially Available	Not Available	Deployed/ Activated	Comments	Rating Criterion
NWC		5	5	100%	0	0	Activated	Enhanced Watch (day shift only)	• Green = FMC				
NRCC		2	344	89%	0	44	Not Activated		• Yellow = PMC • Red = NMC				
HLT		1	N/A	N/A	0	0	Not Activated						
DEST							Not Activated						
RRCCs		10	10	100%	0	0	Not Activated						
RWCs/MOCs		10	10	100%	0	0	Not Activated	Region IX – Enhanced Watch (24/7) thru Feb 2					



FEMA's mission is to support our citizens and first responders to ensure that as a nation we work together to build, sustain, and improve our capability to prepare for, protect against, respond to, recover from, and mitigate all hazards.