The Disaster Center is dedicated to the idea that disaster mitigation is cost effective and individuals pursuing their own interest are the greatest potential force for disaster reduction.

Please consider making a small donation to the Disaster Center



When disaster mitigation is cost effective, we are on the road to bringing disasters to an end.



FEMA Daily Operations Briefing Tuesday, February 3, 2015 8:30 a.m. EST

Significant Activity: Feb 2 – 3



Significant Events: No significant activity

Significant Weather:

- Heavy snow possible Central Rockies to Central Plains
- Snow Northern Intermountain to Central Plains and Northeast
- Freezing rain possible Central Plains
- Rain Pacific Northwest to Central Great Basin; Southern Plains to Gulf Coast
- Elevated Fire Weather Areas / Red Flag Warnings: None
- Space Weather: Past 24 hours none; next 24 hours none

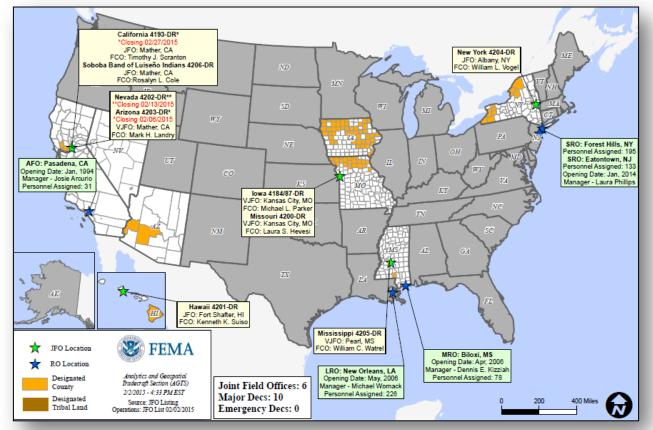
Tropical Activity: No activity affecting U.S. territories

FEMA Readiness: No change

Disaster Activity: None

Open Field Offices as of Feb 3





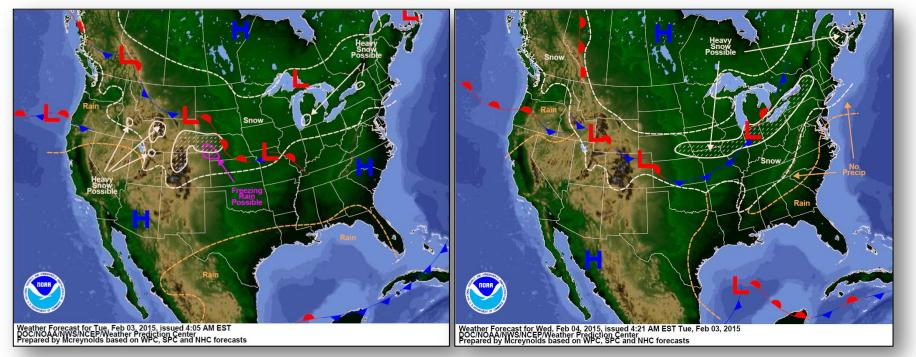
Disaster Requests & Declarations



Declaration Requests in Process	Requests APPROVED (since last report)	Requests DENIED (since last report)	
1	Date Requested	0	0
Vermont – DR Severe Winter Storm	January 23, 2015		

National Weather Forecast



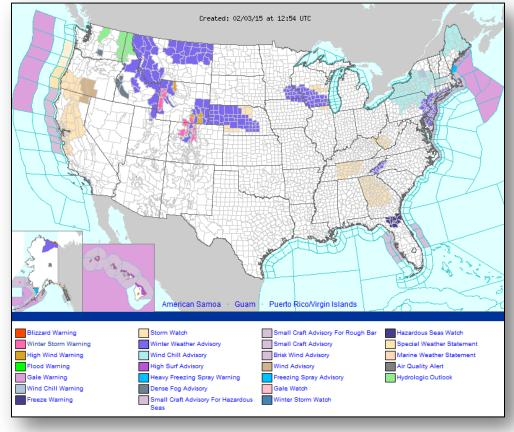


Today

Tomorrow

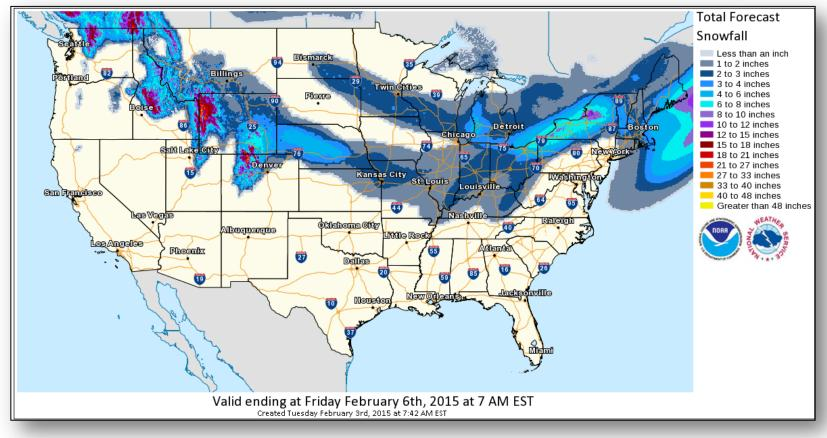
Active Watches/Warnings





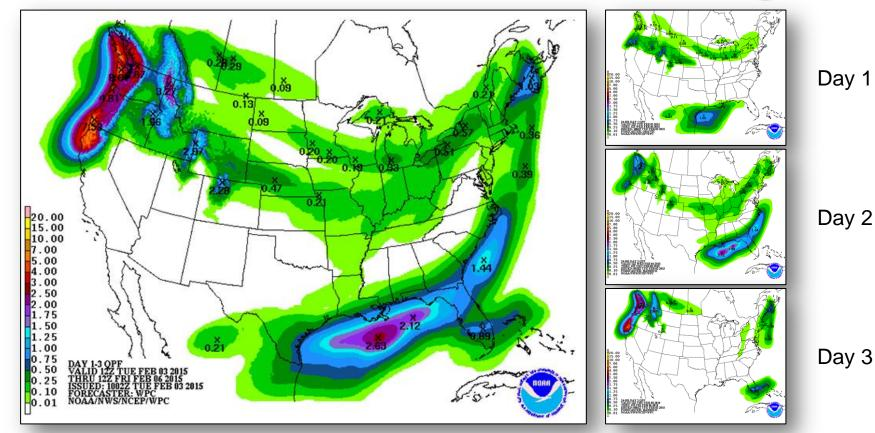
Total Forecast Snowfall





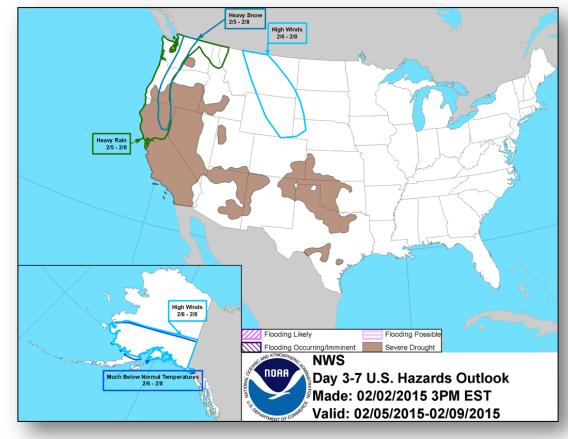
Precipitation Forecast – 3 Day





Hazard Outlook: Feb 5 – 9

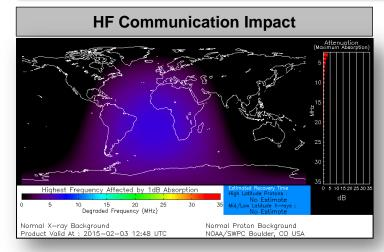





Space Weather



NOAA Scales Activity (Range: 1/minor to 5/extreme)	Past 24 Hours	Current	Next 24 Hours
Space Weather Activity:	None	None	None
Geomagnetic Storms	None	None	None
Solar Radiation Storms	None	None	None
Radio Blackouts	None	None	None



Sunspot Activity



FEMA Readiness – Deployable Teams /Assets



Deployable Teams/Assets											
Resource	Status	Total	FMC Available				Partially Available	Not Available	Detailed Deployed Activated	Comments	Rating Criterion
FCO		38	20	53%	0	1	17		OFDC Readiness: <u>FCO Green Yellow Red</u> Type 1 3+ 2 1 Type 2 4+ 3 2		
FDRC		10	8	80%	0	0	2		Type 2 4+ 3 2 Type 3 4 3 2 EDRC 3 2 1		
US&R		28	27	96%	0	1	0	 NM-TF1 (Red – Personnel shortages) 	Green = Available/FMC Yellow = Available/PMC Red = Out-of-Service Blue = Assigned/Deployed		
National IMAT		3	1	33%	0	0	2	 IMAT East 1 – Deployed to FEMA HQ IMAT East 2 – Deployed to GA 	Green: 3 avail Yellow: 1-2 avail Red: 0 avail (Individual N-IMAT red if 50% of Section Chiefs and/or Team Leader is unavailable for deployment.)		
Regional IMAT		13	8	62%	0	4	1	Not Mission Capable (NMC): • Regions IV-3, V, VI-1 & IX-1 (personnel shortages) <u>Deployed</u> • Region IX-2 to CA	 Green: 7 or more avail Yellow: 4 - 6 teams available Red: > 8 teams deployed/unavailable <i>R-IMAT also red if TL Ops/Log Chief is unavailable and has no qualified replacement.</i> 		
MCOV		60	60	100%	0	0	0		• Green = 80 – 100% avail • Yellow = 60 – 79% avail • Red = 59% or below avail • Readiness remains 95%		

FEMA Readiness – National/Regional Teams



	National/Regional Teams										
Resource	Status	Total	FMC Available		-		Partially Available	Not Available	Deployed/ Activated	Comments	Rating Criterion
NWC		5	5	100%	0	0	Activated	Enhanced Watch (day shift only)	•Green = FMC		
NRCC		2	344	89%	0	44	Not Activated		• Yellow = PMC • Red = NMC		
HLT		1	N/A	N/A	0	0	Not Activated				
DEST							Not Activated				
RRCCs		10	10	100%	0	0	Not Activated				
RWCs/MOCs		10	10	100%	0	0	Not Activated				



FEMA's mission is to support our citizens and first responders to ensure that as a nation we work together to build, sustain, and improve our capability to prepare for, protect against, respond to, recover from, and mitigate all hazards.