The Disaster Center is dedicated to the idea that disaster mitigation is cost effective and individuals pursuing their own interest are the greatest potential force for disaster reduction.

Please consider making a small donation to the Disaster Center



When disaster mitigation is cost effective, we are on the road to bringing disasters to an end.



# **FEMA**

## **Daily Operations Briefing**

Monday, February 23, 2015

8:30 a.m. EST

## Significant Activity: Feb 22-23



Significant Events: No significant activity

#### **Significant Weather:**

- Heavy snow possible central and southern Rockies
- Mix of wintry precipitation Southern Plains to the Southeast
- Flood Warnings Portions of Tennessee and Kentucky
- Elevated Fire Weather/Red Flag Warnings: None
- Space Weather: No space weather storms observed or predicted

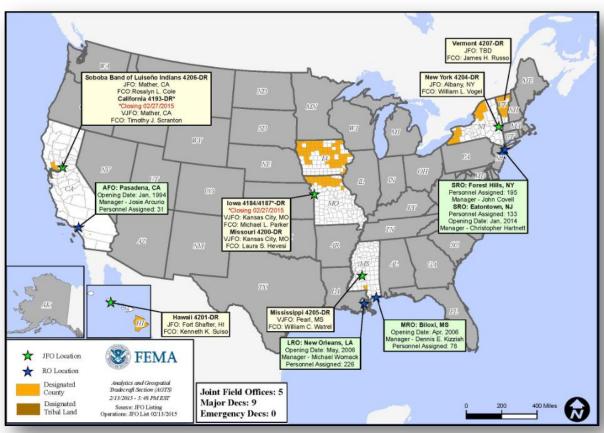
**Tropical Activity:** No significant activity

**FEMA Readiness:** No significant changes

**Disaster Activity:** None

## Open Field Offices as of February 23





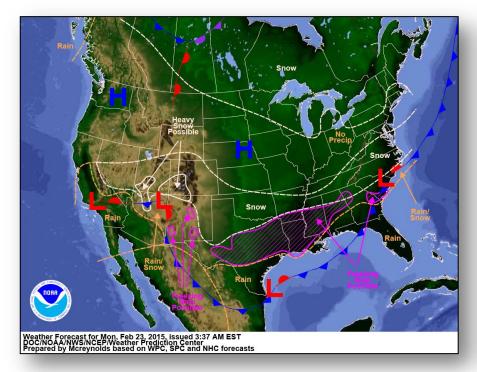
## Joint Preliminary Damage Assessments

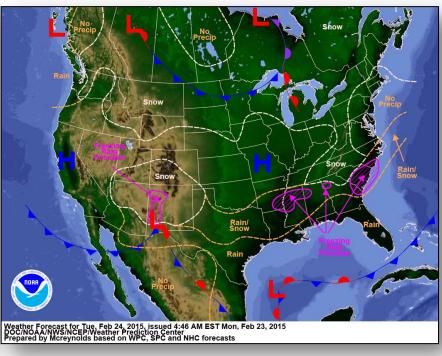


Region			IA/PA	Number o	f Counties	
	State / Location	Event		Requested	Complete	Start – End
I	NH	January Blizzard January 25, 2015	PA	3	0	02/11 – TBD
I	RI	January Blizzard January 25, 2015	PA	5	0	02/11 – TBD
I	СТ	January Blizzard January 25, 2015	PA	3	0	02/24 – TBD
I	MA	January Blizzard January 25, 2015	PA	10	0	02/17 – TBD
I	ME	January Blizzard January 25, 2015	PA	4	0	02/19 – TBD

#### National Weather Forecast



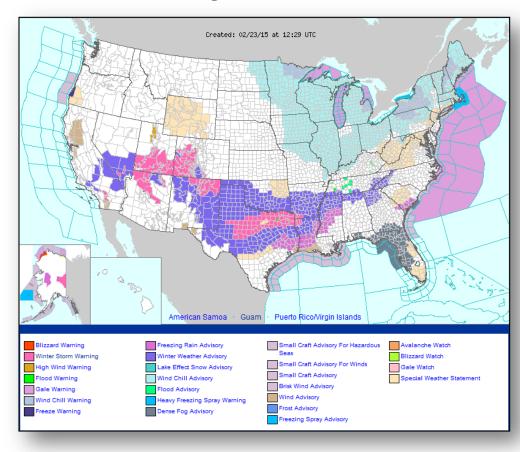




Today Tomorrow

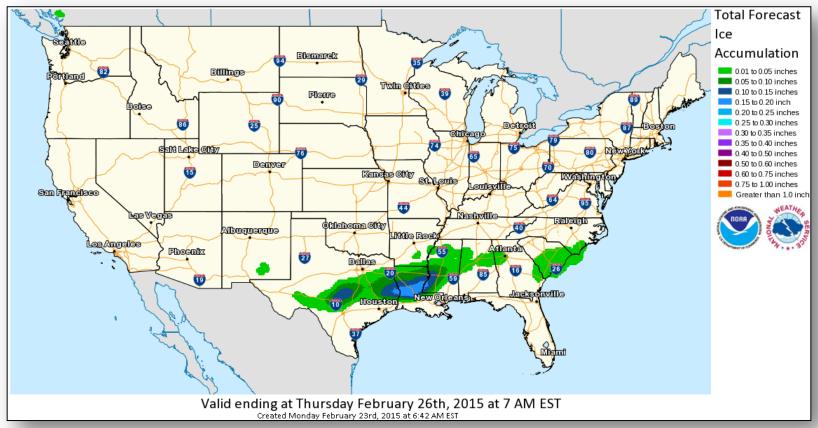
## Active Watches/Warnings





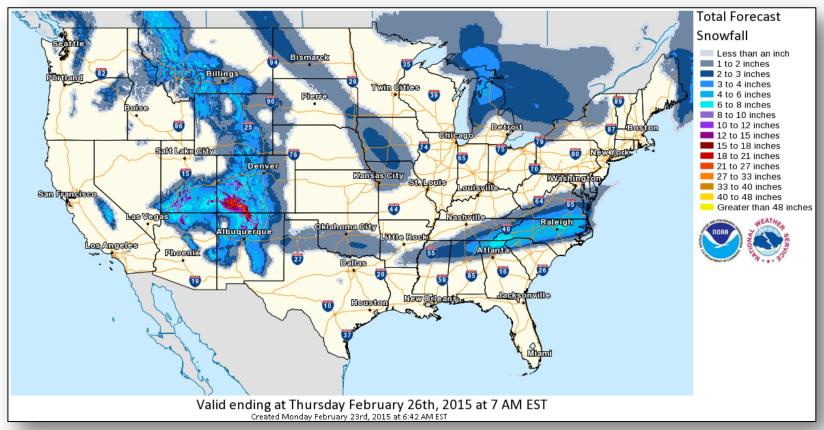
#### Total Forecast Ice





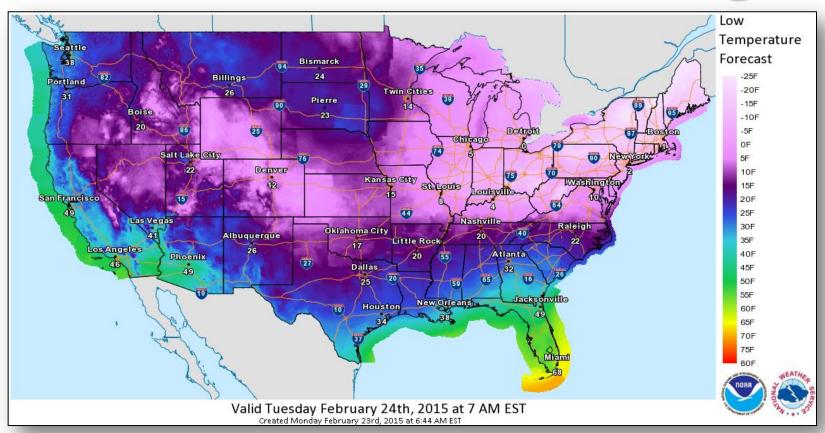
#### Total Forecast Snowfall





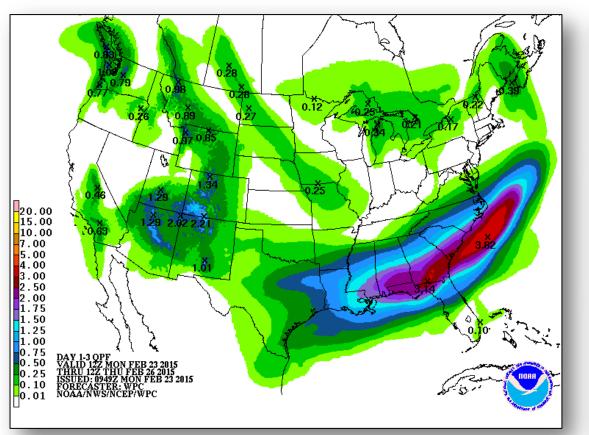
## Low Temperatures

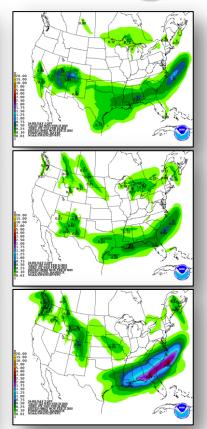




## Precipitation Forecast – 3 Day







Day 1

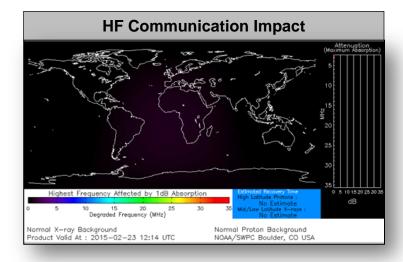
Day 2

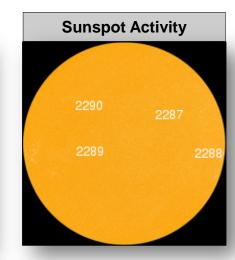
Day 3

## Space Weather



NOAA Scales Activity (Range: 1/minor to 5/extreme)	Past 24 Hours	Current	Next 24 Hours
Space Weather Activity:	None	None	None
Geomagnetic Storms	None	None	None
Solar Radiation Storms	None	None	None
Radio Blackouts	None	None	None





## FEMA Readiness – Deployable Teams /Assets



Deployable Teams/Assets											
Resource	Status	Total	FMC Available				Partially Available	Not Available	Detailed, Deployed, Activated	Comments	Rating Criterion
FCO		37	20	54%	0	1	16		OFDC Readiness:  FCO Green Yellow Red  Type 1 3+ 2 1  Type 2 4+ 3 2		
FDRC		10	10	100%	0	0	0		Type 2 4+ 3 2 Type 3 4 3 2  FDRC 3 2 1		
US&R		28	27	96%	0	1	0	NM-TF1 (Red – Personnel shortages)	Green = Available/FMC     Yellow = Available/PMC     Red = Out-of-Service     Blue = Assigned/Deployed		
National IMAT		3	1	33%	0	0	2	IMAT East 1 – Deployed to FEMA HQ     IMAT East 2 – Deployed to GA	Green: 3 avail Yellow: 1-2 avail Red: 0 avail (Individual N-IMAT red if 50% of Section Chiefs and/or Team Leader is unavailable for deployment.)		
Regional IMAT		13	9	69%	0	3	1	Not Mission Capable (NMC):  Regions IV-3, VI-1 & IX-1  Deployed  Region IX-2 to CA	Green: 7 or more avail     Yellow: 4 - 6 teams available     Red: > 8 teams deployed/unavailable  R-IMAT also red if TL Ops/Log Chief is unavailable and has no qualified replacement		
MCOV		60	59	98%	0	1	0		Green = 80 – 100% avail     Yellow = 60 – 79% avail     Red = 59% or below avail     Readiness remains 95%		

### FEMA Readiness – National/Regional Teams



National/Regional Teams											
Resource	Status	Total	FMC Available		_		Partially Available	Not Available	Deployed/ Activated	Comments	Rating Criterion
NWC		5	5	100%	0	0	Activated	Enhanced Watch (day shift only)	•Green = FMC		
NRCC		2	344	89%	0	44	Not Activated		• Yellow = PMC • Red = NMC		
HLT		1	N/A	N/A	0	0	Not Activated				
DEST							Not Activated				
RRCCs		10	10	100%	0	0	Not Activated				
RWCs/MOCs		10	10	100%	0	0	Not Activated	RVI at Enhanced Watch			



FEMA's mission is to support our citizens and first responders to ensure that as a nation we work together to build, sustain, and improve our capability to prepare for, protect against, respond to, recover from, and mitigate all hazards.