The Disaster Center is dedicated to the idea that disaster mitigation is cost effective and individuals pursuing their own interest are the greatest potential force for disaster reduction.

Please consider making a small donation to the Disaster Center



When disaster mitigation is cost effective, we are on the road to bringing disasters to an end.



FEMA

Daily Operations Briefing

Saturday, March 7, 2015

8:30 a.m. EST

Significant Activity: Mar 6-7



Significant Events: None

Significant Weather:

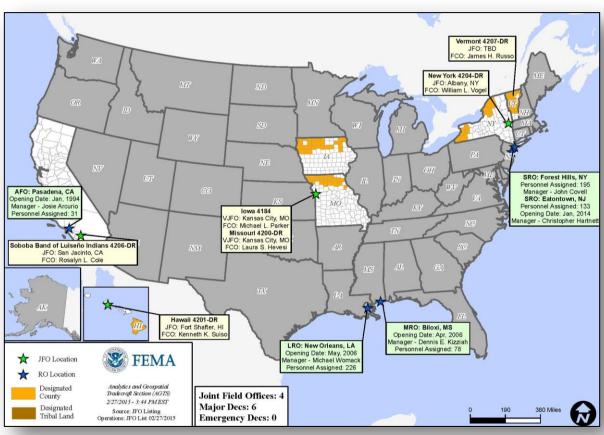
- Record low temperatures begin to moderate eastern and southern U.S.
- Heavy rain western Gulf Coast and eastern Texas
- Light snow Great Lakes to Interior New England
- Elevated Fire Weather/Critical Fire Weather areas: none
- Red Flag Warnings: AL
- Space Weather: No space weather storms observed; none predicted for the next 24 hours

Tropical Activity: No activity affecting U.S. territories

FEMA Readiness: National IMAT East-1 demobilized

Open Field Offices as of March 7





Disaster Requests & Declarations



Declaration Requests in Process	Requests APPROVED (since last report)	Requests DENIED (since last report)	
1	Date Requested	0	0
ME – DR Severe Winter Storm, Snowstorm, and Flooding	February 27, 2015		

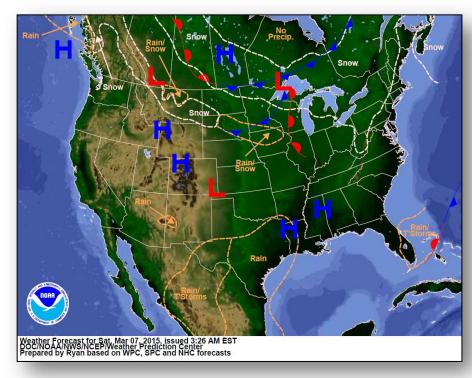
Joint Preliminary Damage Assessments

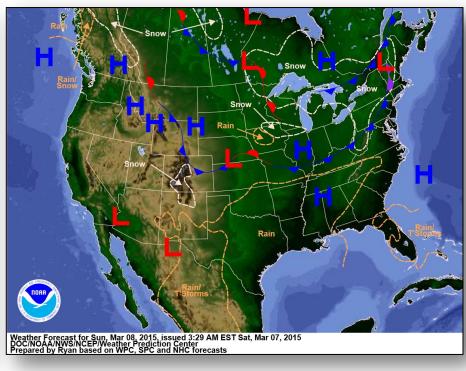


				Number o			
Region	State / Location	Event	IA/PA	Requested	Complete	Start – End	
I	RI	January Blizzard January 25, 2015	PA	5	0	02/11 – TBD	
I	СТ	January Blizzard January 25, 2015	PA	4	0	02/24 – TBD	

National Weather Forecast



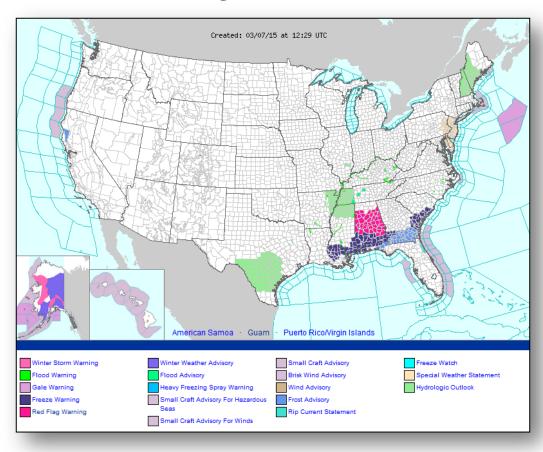




Today Tomorrow

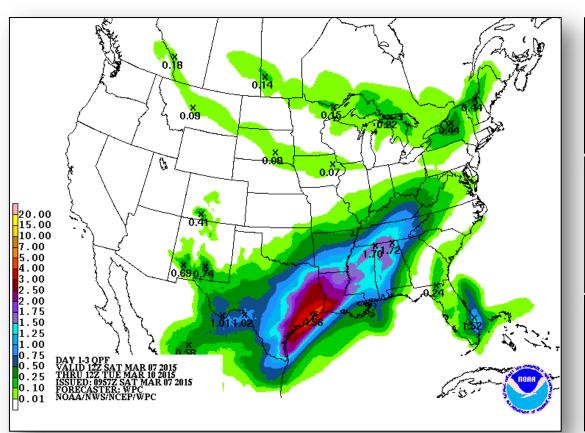
Active Watches/Warnings

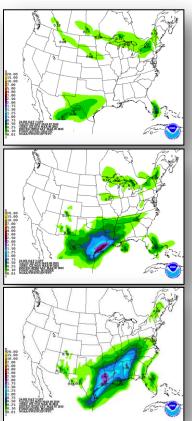




Precipitation Forecast 1-3 Day







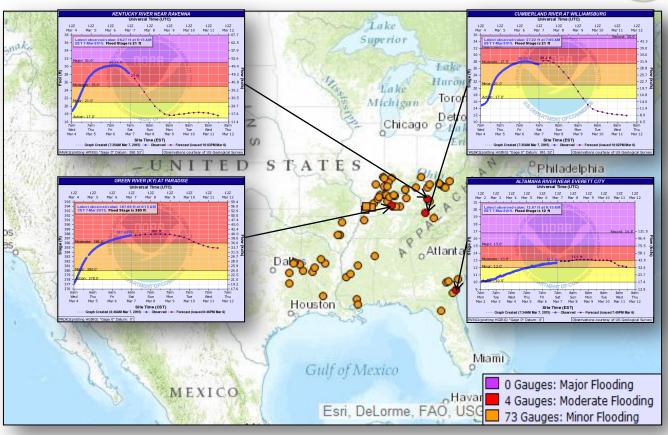
Day 1

Day 2

Day 3

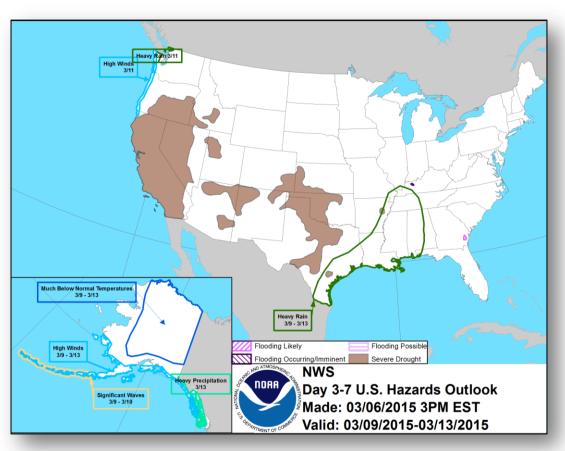
River Forecast





Hazard Outlook: Mar 9-13

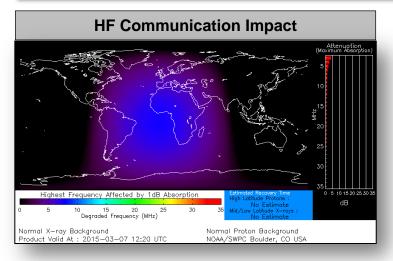


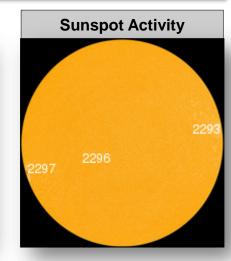


Space Weather



NOAA Scales Activity (Range: 1/minor to 5/extreme)	Past 24 Hours	Current	Next 24 Hours	
Space Weather Activity:	None	None	None	
Geomagnetic Storms	None	None	None	
Solar Radiation Storms	None	None	None	
Radio Blackouts	None	None	None	





FEMA Readiness – Deployable Teams /Assets



Deployable Teams/Assets														
Resource	Status	Total	FMC Available						Available Available Deployed		Detailed, Deployed, Activated	Comments	Rating Criterion	
FCO		37	22	60%	0	1	14		OFDC Readiness: FCO Green Yellow Red Type 1 3+ 2 1 Type 2 4+ 3 2					
FDRC		10	10	100%	0	0	0		Type 2 4+ 3 2 Type 3 4 3 2 FDRC 3 2 1					
US&R		28	27	96%	0	1	0	NM-TF1 (Red – Personnel shortages)	Green = Available/FMC Yellow = Available/PMC Red = Out-of-Service Blue = Assigned/Deployed					
National IMAT		3	2	66%	0	0	1	IMAT East 1 demobilized IMAT East 2 – Deployed to GA	Green: 3 avail Yellow: 1-2 avail Red: 0 avail (Individual N-IMAT red if 50% of Section Chiefs and/or Team Leader is unavailable for deployment.)					
Regional IMAT		13	9	77%	1	3	0	Not Mission Capable (NMC): Regions IV-3, VI-1 & IX-1 Partially Mission Capable (PMC): Region VIII (EMI; Training Assessment)	Green: 7 or more avail Yellow: 4 - 6 teams available Red: > 8 teams deployed/unavailable R-IMAT also red if TL Ops/Log Chief is unavailable and has no qualified replacement					
MCOV		60	58	97%	0	2	0		Green = 80 – 100% avail Yellow = 60 – 79% avail Red = 59% or below avail Readiness remains 95%					

FEMA Readiness – National/Regional Teams



National/Regional Teams											
Resource	Status	Total	FMC Available		_		Partially Available	Not Available	Deployed/ Activated	Comments	Rating Criterion
NWC		5	5	100%	0	0	Activated	Enhanced Watch (day shift only)	• Green = FMC		
NRCC		2	344	89%	0	44	Not Activated		• Yellow = PMC • Red = NMC		
HLT		1	N/A	N/A	0	0	Not Activated				
DEST							Not Activated				
RRCCs		10	10	100%	0	0	Not Activated				
RWCs/MOCs		10	10	100%	0	0	Not Activated				



FEMA's mission is to support our citizens and first responders to ensure that as a nation we work together to build, sustain, and improve our capability to prepare for, protect against, respond to, recover from, and mitigate all hazards.