The Disaster Center is dedicated to the idea that disaster mitigation is cost effective and individuals pursuing their own interest are the greatest potential force for disaster reduction.

Please consider making a small donation to the Disaster Center



When disaster mitigation is cost effective, we are on the road to bringing disasters to an end.



# FEMA Daily Operations Briefing Thursday, March 19, 2015 8:30 a.m. EDT

### Significant Activity: Mar 18-19



Significant Events: None

#### Significant Weather:

- Heavy snow possible: Central/Southern Rockies; Central Appalachians
- Snow: Northern/Central Plains and Central Rockies; Great Lakes to Northeast
- Rain and snow: Central/Southern Rockies; Northern Plains to Ohio Valley and Mid-Atlantic
- Rain and thunderstorms: Southern CA to Southeast
- Rain Central Plains to Mid-Atlantic
- Critical Fire Weather Areas/Red Flag Warnings: None
- Space Weather: past 24 hours moderate, G2 geomagnetic storms occurred; next 24 hours minor, G1 geomagnetic storms expected

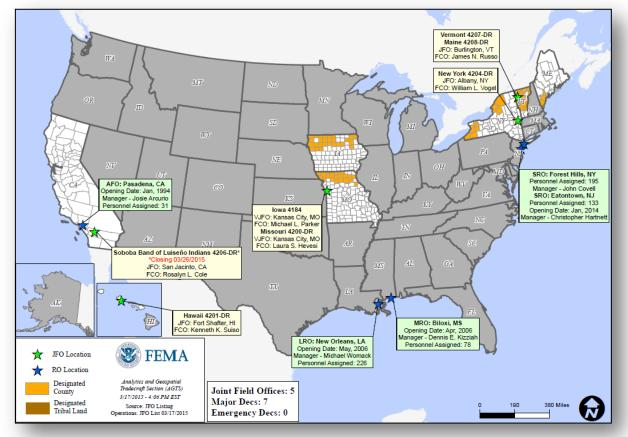
Tropical Activity: No activity threatening U.S. territories

Declaration Activity: None

FEMA Readiness: No activity

#### Open Field Offices as of March 19





#### Disaster Requests & Declarations



Declaration Requests in Process	Requests APPROVED (since last report)	Requests DENIED (since last report)	
1	Date Requested	0	0
NH - DR Severe Winter Storm and Snowstorm	March 13, 2015		

# Joint Preliminary Damage Assessments



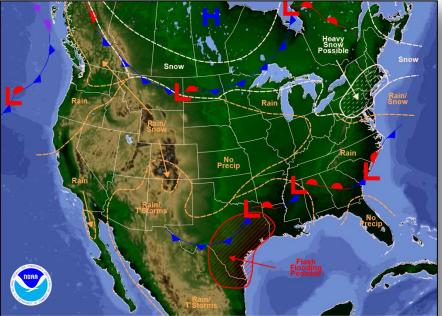
Region State / Loc			IA/PA	Number o		
	State / Location	Event		Requested	Complete	Start – End
I	СТ	January Blizzard January 25, 2015	PA	4	0	2/24 – 3/20
	WV	Winter Storm March 4-7, 2015	PA	34 (+5)	8 (+4)	3/16 - TBD
IV	TN	Winter Storm February 15, 2015	PA	48	26 (+12)	3/16 - TBD

#### National Weather Forecast





Weather Forecast for Thu, Mar 19, 2015, issued 3:56 AM EDT DOC/NOAANWS/NCEP/Weather Prediction Center Prepared by Mcreynolds based on WPC, SPC and NHC forecasts



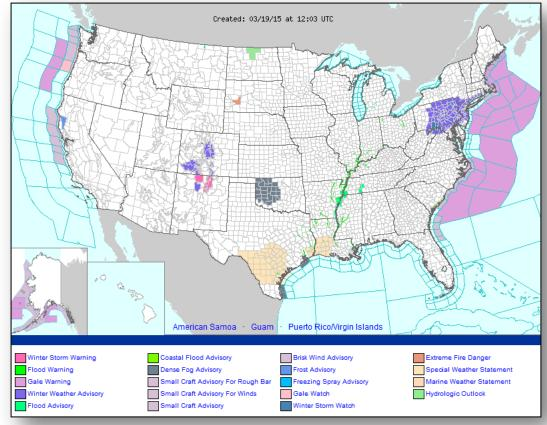
Weather Forecast for Fri, Mar 20, 2015, issued 4:56 AM EDT Thu, Mar 19, 2015 DOC/NOAA/NWS/NCEP/Weather Prediction Center Prepared by Mcreynolds based on WPC, SPC and NHC forecasts

Today

Tomorrow

#### Active Watches/Warnings





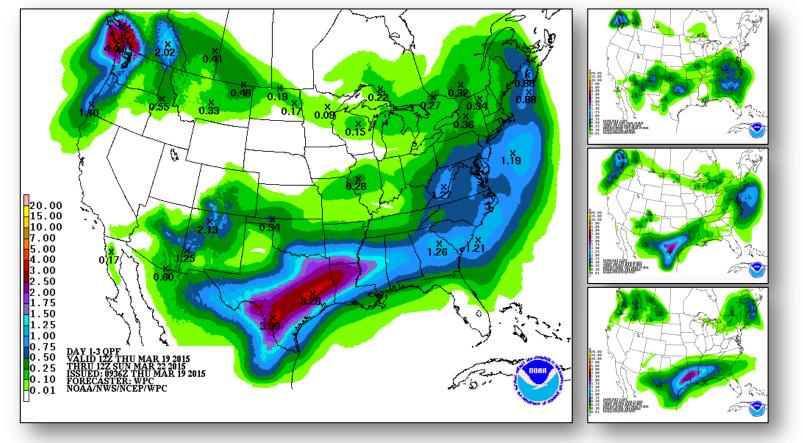
#### Precipitation Forecast 1-3 Day



Day 1

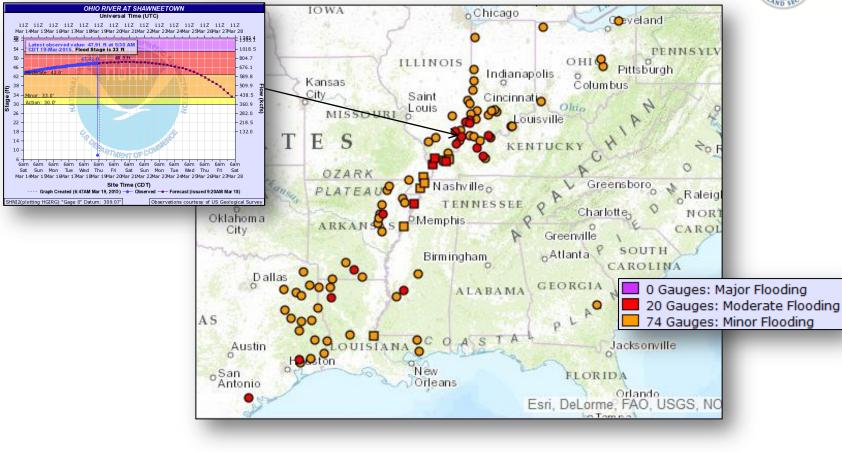
Day 2

Day 3



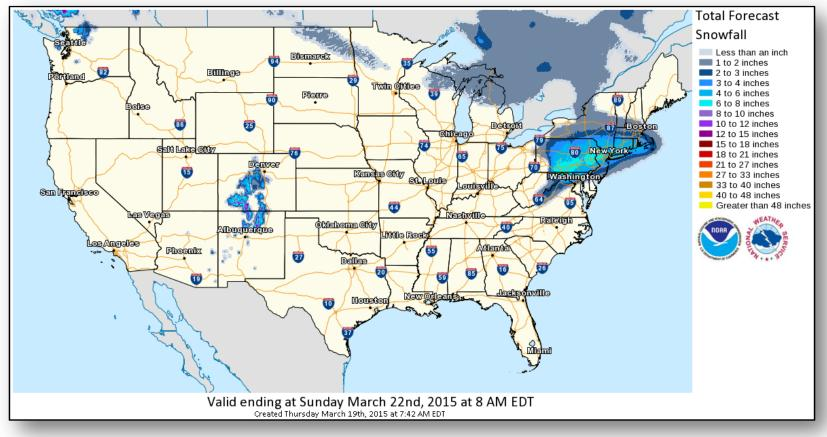
#### **River Forecast**





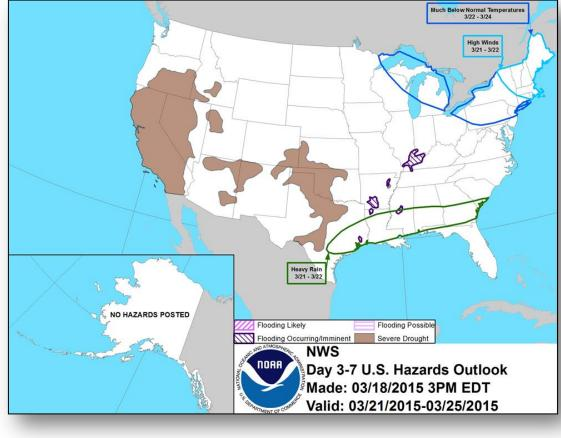
#### **Total Forecast Snowfall**





#### Hazard Outlook: Mar 21 - 25

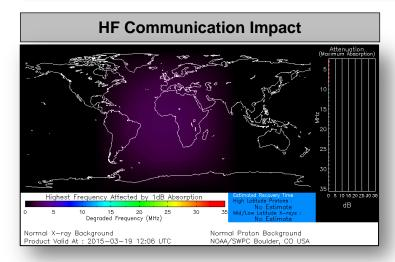





## Space Weather



NOAA Scales Activity (Range: 1/minor to 5/extreme)	Past 24 Hours	Current	Next 24 Hours
Space Weather Activity:	Moderate	None	Minor
Geomagnetic Storms	G2	None	G1
Solar Radiation Storms	None	None	None
Radio Blackouts	None	None	None





#### FEMA Readiness – Deployable Teams /Assets



Deployable Teams/Assets										
Resource	Status	Total	FMC Available		Partially Available	Not Available	Detailed, Deployed, Activated	Comments	Rating Criterion	
FCO		37	24	65%	0	1	12		OFDC Readiness: <u>FCO Green Yellow Red</u> Type 1 3+ 2 1 Type 2 4+ 3 2	
FDRC		10	10	100%	0	0	0		Type 2         4+         3         2           Type 3         4         3         2           EDRC         3         2         1	
US&R		28	27	96%	0	1	0	NM-TF1 (Red – Personnel shortages)	Green = Available/FMC     Yellow = Available/PMC     Red = Out-of-Service     Blue = Assigned/Deployed	
National IMAT		3	2	66%	0	0	1	IMAT East 2 – Deployed to GA	<ul> <li>Green: 3 avail</li> <li>Yellow: 1-2 avail</li> <li>Red: 0 avail (Individual N-IMAT red if 50% of Section Chiefs and/or Team Leader is unavailable for deployment.)</li> </ul>	
Regional IMAT		13	10	77%	0	3	0	Not Mission Capable (NMC): • Regions IV-3, VI-3 & IX-1	Green: 7 or more avail     Yellow: 4 - 6 teams available     Red: > 8 teams deployed/unavailable     R-IMAT also red if TL Ops/Log Chief is     unavailable and has no qualified     replacement	
MCOV		60	56	93%	0	4	0		• Green = 80 – 100% avail • Yellow = 60 – 79% avail • Red = 59% or below avail • Readiness remains 95%	

#### FEMA Readiness – National/Regional Teams



	National/Regional Teams										
Resource	Status	Total	FMC Available		-		Partially Available	Not Available	Deployed/ Activated	Comments	Rating Criterion
NWC		5	5	100%	0	0	Activated	Enhanced Watch (day shift only)	- • Green = FMC		
NRCC		2	344	89%	0	44	Not Activated		• Yellow = PMC • Red = NMC		
HLT		1	N/A	N/A	0	0	Not Activated				
DEST							Not Activated				
RRCCs		10	10	100%	0	0	Not Activated				
RWCs/MOCs		10	10	100%	0	0	Activated				



FEMA's mission is to support our citizens and first responders to ensure that as a nation we work together to build, sustain, and improve our capability to prepare for, protect against, respond to, recover from, and mitigate all hazards.