The Disaster Center is dedicated to the idea that disaster mitigation is cost effective and individuals pursuing their own interest are the greatest potential force for disaster reduction.

Please consider making a small donation to the Disaster Center



When disaster mitigation is cost effective, we are on the road to bringing disasters to an end.



# **FEMA**

## **Daily Operations Briefing**

Sunday, March 6, 2016

8:30 a.m. EST

## Significant Activity: March 5-6



Significant Events: None

#### **Significant Weather:**

- Snow Portion of the Northeast
- Heavy Snow Parts of the Sierras, Northern Intermountain and Central Great Basin
- Flash Flooding possible Portions of California
- Rain/Thunderstorms Portions of the Pacific Northwest, California, Northern Intermountain, Central/Southern Plains, Upper/Middle Mississippi Valley, and the Great Lakes
- Rain/Snow Parts of the Northern Intermountain, Northern Rockies down to the Southwest and Southern Rockies
- Rain Portions of the Northern Rockies, Northern Plains, Great Lakes, Mid-Atlantic, and the Northeast
- Red Flag Warnings Central/Southern Plains
- Critical/Elevated Fire Weather Areas: Northern/Central/Southern Plains and Florida
- Space Weather: None observed past 24 hours; Minor, G1 geomagnetic storm expected next 24 hours

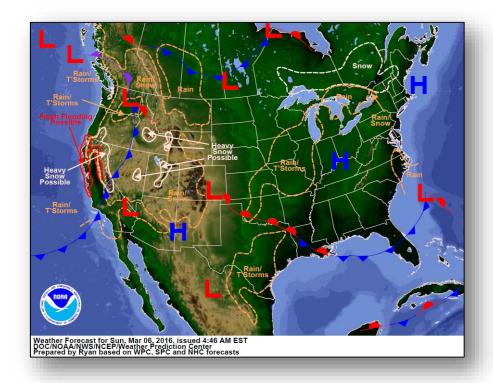
**Tropical Activity:** No activity affecting U.S. territories

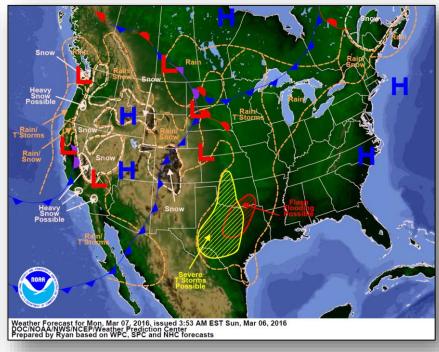
Earthquake Activity: No significant activity

**Declaration Activity: None** 

#### National Weather Forecast



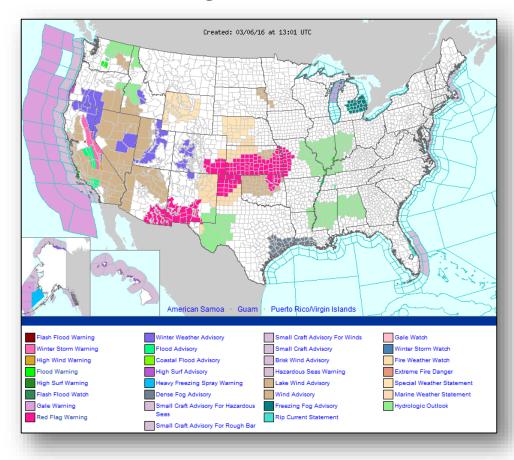




Today Tomorrow

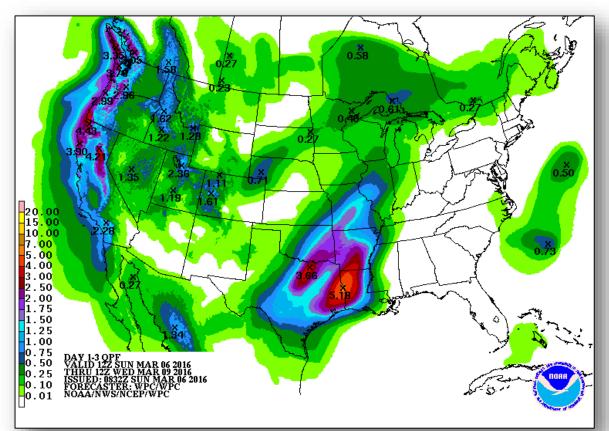
## Active Watches/Warnings

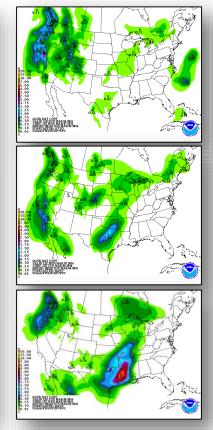




## Precipitation Forecast, 1-3 Day







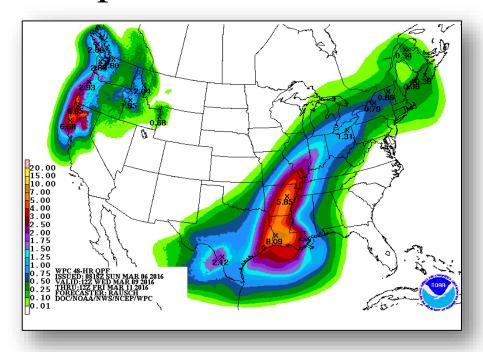
Day 1

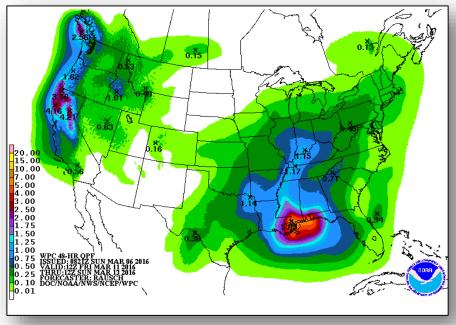
Day 2

Day 3

## Precipitation Forecast, 4-7 Day



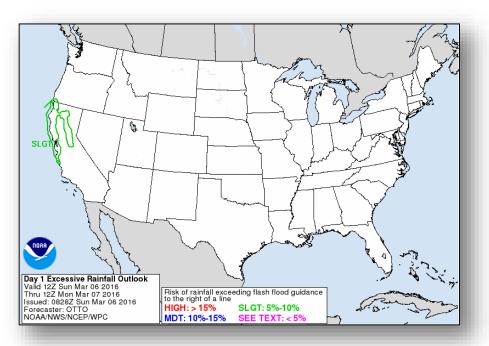


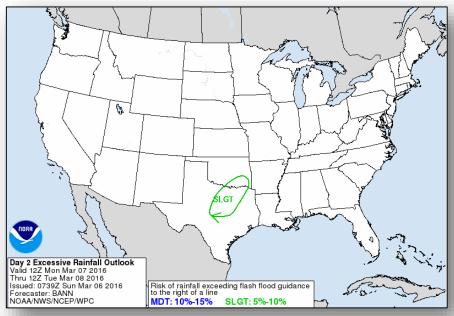


4-5 Day 6-7 Day

#### Flash Flood Potential



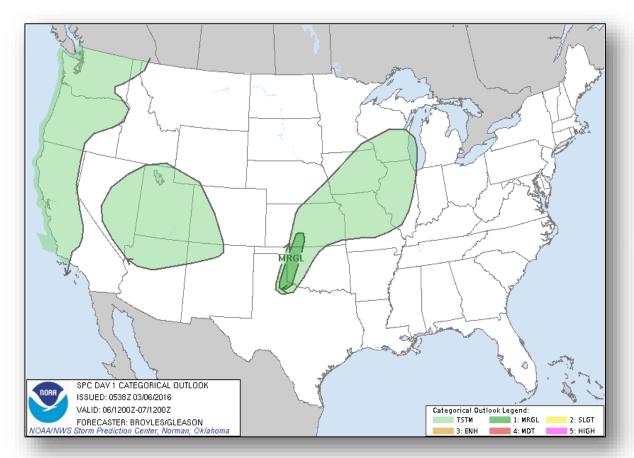


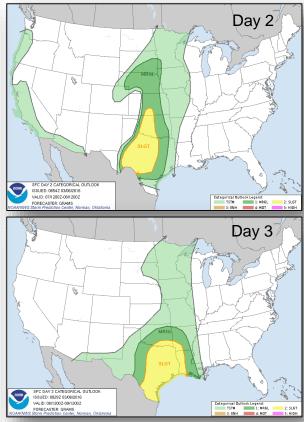


Day 1 Day 2

#### Convective Outlook

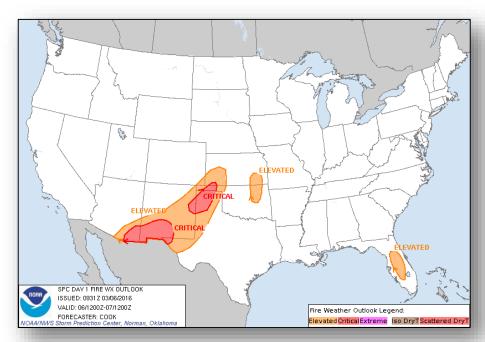


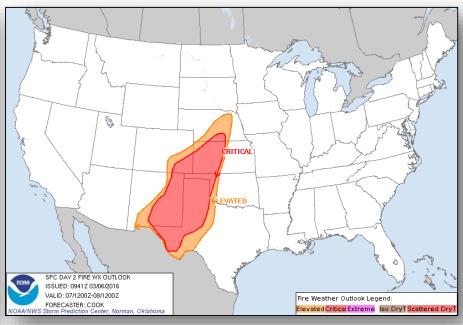




#### Fire Weather Outlook



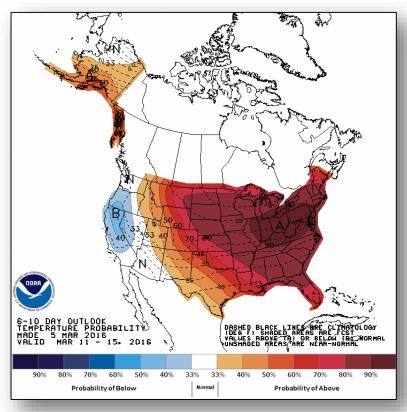




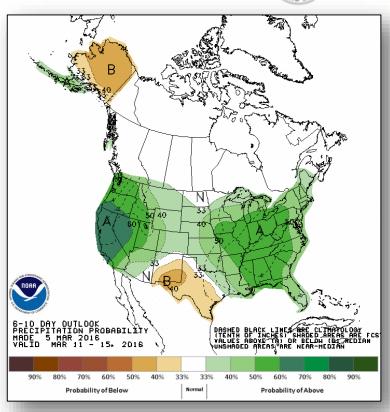
Today Tomorrow

## 6-10 Day Outlooks





Temperature Probability




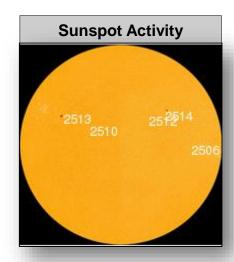
Precipitation Probability

## Space Weather



	Past 24 Hours	Current	Next 24 Hours		
Space Weather Activity	None	None	Minor		
Geomagnetic Storms	None	None	G1		
Solar Radiation Storms	None	None	None		
Radio Blackouts	None	None	None		





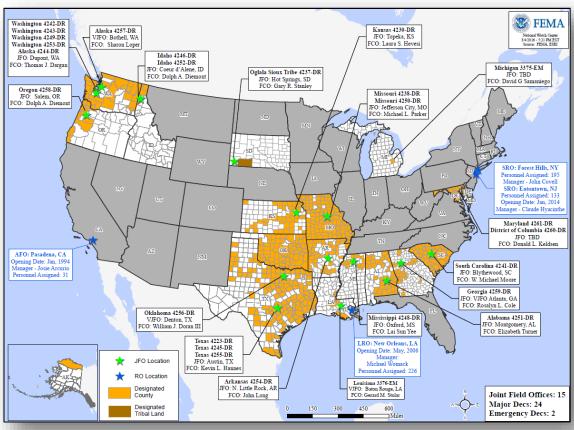
## Disaster Requests & Declarations



Declaration Requests in Process	Requests APPROVED (since last report)	Requests DENIED (since last report)	
8	Date Requested	2	0
DC – DR Snowstorm	January 29, 2016	Declared March 4, 2016	
NJ – DR Severe Winter Storms, Snowstorm	February 11, 2016		
NM – DR Severe Winter Storm and Snowstorm	February 16, 2016		
DE – DR Severe Winter Storm and Flooding	February 18, 2016		
PA – DR Severe Winter Storm and Snowstorm	February 19, 2016		
MD – DR Severe Winter Storm and Snowstorm	February 19, 2016	Declared March 4, 2016	
VA – DR Severe Winter Storm and Snowstorm	February 19, 2016		
IL – DR Severe Winter Storm and Flooding	February 26, 2016		
FL – EM Severe Storms, Tornadoes, and Straight-Line Winds	February 29, 2016		
LA – DR Flooding	March 2, 2016		

## Open Field Offices as of March 6, 2016





## Joint Preliminary Damage Assessments



Region	State / Location	Event	IA/PA	Number of	Start – End	
		0 1411 4 101 10		Requested	Complete	
	DE	Severe Winter Storm/Snowstorm January 22-23, 2016	PA	2	0	2/16-TBD
III	WV	Severe Winter Storm/Snowstorm January 22-23, 2016	PA	33	0	2/17-TBD
	PA	Severe Winter Storm/Snowstorm January 22-23, 2016	PA	31	0	2/23-TBD
VI	LA	Severe Storms February 23, 2016	IA	5	5	3/1-3/3

### FEMA Readiness – Deployable Teams /Assets



Deployable Teams/Assets										
Resource	Status	Total	FMC Available		Partially Available	Not Available	Detailed, Deployed, Activated	Comments	Rating Criterion	
FCO		32	14	44%	0	1	17		OFDC Readiness:         FCO Green Yellow Red           Type 1 3+ 2 1         1           Type 2 4+ 3 2         2	
FDRC		8	5	63%	0	0	3		Type 3 4 3 2  FDRC 3 2 1	
US&R		27	27	100%	0	0	0		Green = Available/FMC     Yellow = Available/PMC     Red = Out-of-Service     Blue = Assigned/Deployed	
National IMAT		3	3	100%	0	0	0		Green: 3 avail     Yellow: 1-2 avail     Red: 0 avail (Individual N-IMAT red if 50% of Section Chiefs and/or Team Leader is unavailable for deployment.)	
Regional IMAT		13	7	54%	0	0	7*	Deployed: RV (Team 1) Deployed to MI RVI (Team 1) Deployed to AR; (Team 2) Deployed to AL (Training) RVII Deployed to MO RIX (Team 2) Deployed to OR RX Deployed to WA *Deployed but Available to re-deploy: RII (Deployed in place for Regional Relocation Taskforce)	Green: 7 or more avail Yellow: 4 - 6 teams available Red: > 8 teams deployed/unavailable R-IMAT also red if TL Ops/Log Chief is unavailable & has no qualified replacement	
MERS Teams		18	18	100%	0	0	0	Deployed: None	Green = >66% available     Yellow = 33% to 66% available     Red = <33% available	

### FEMA Readiness – National/Regional Teams



National/Regional Teams											
Resource	Status	Total	FMC Available		•		Status	Comments	Rating Criterion		
NWC		5	5	100%	0	0	Not Activated		• Green = FMC		
NRCC		2	344	89%	0	44	Not Activated		• Yellow = PMC • Red = NMC		
HLT		1	N/A	N/A	0	0	Not Activated				
DEST							Not Activated				
RRCCs		10	10	100%	0	0	Not Activated				
RWCs/MOCs		10	10	100%	0	0	Not Activated				



FEMA's mission is to support our citizens and first responders to ensure that as a nation we work together to build, sustain, and improve our capability to prepare for, protect against, respond to, recover from, and mitigate all hazards.