The Disaster Center is dedicated to the idea that disaster mitigation is cost effective and individuals pursuing their own interest are the greatest potential force for disaster reduction.

Please consider making a small donation to the Disaster Center



When disaster mitigation is cost effective, we are on the road to bringing disasters to an end.



FEMA Daily Operations Briefing Saturday, April 4, 2015 8:30 a.m. EDT

Significant Activity: Apr 3-4



Significant Events: No significant activity

Significant Weather:

- Locally heavy snow Northeast
- Rain & mountain snow Northwestern U.S. to Great Lakes
- Rain/thunderstorms Southern Plains, Southeast, Mid-Atlantic
- Critical/Elevated Fire Weather: AZ, NM, TX, OK, CO, KS, NE, SD, MN & IA
- Red Flag Warnings: Northern and Central Plains, southern California, southern Colorado, central Wyoming
- Space Weather: Past 24 hours/next 24 hours No space weather storms observed or predicted

Tropical Activity:

• Western Pacific: Tropical Storm 05W – Haishen (southeast of Guam)

Declaration Activity: Major Disaster Declaration for Rhode Island

FEMA Readiness: No significant change

Western Pacific – Tropical Storm Haishen (05W)

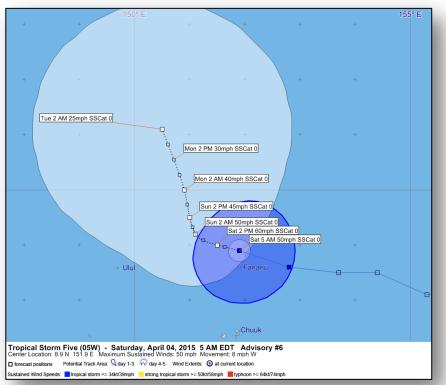


As of 5:00 a.m. EDT (Advisory 6)

- Located 95 miles N of Chuuk; 575 miles ESE of Guam
- Moving W 8 mph
- Maximum sustained winds 50 mph
- Could intensify slightly through Sunday
- A gradual turn WNW is expected tonight then NW Sunday
- Tropical Storm force extend outward 70 miles from center
- No significant impacts reported

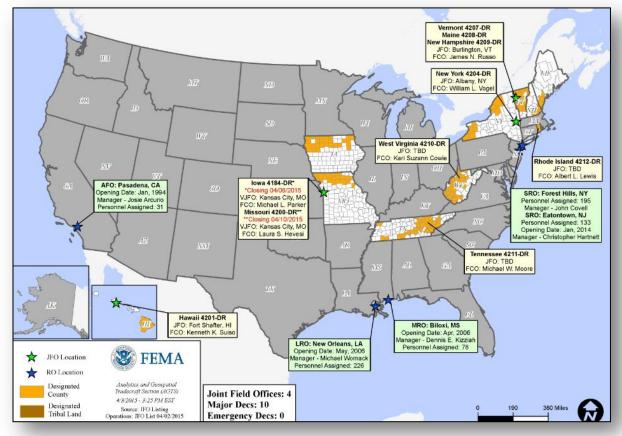
<u>Response</u>

- Guam & CNMI EOCs at Normal Operations
- Region IX continues to monitor
- No requests for FEMA assistance



Open Field Offices as of April 4



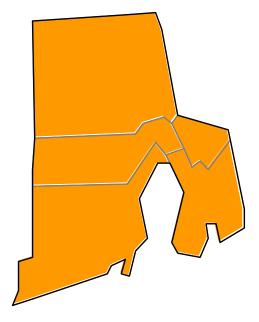


Major Disaster Declaration – Rhode Island



FEMA-4212-DR-RI

- Major Disaster Declaration approved for Rhode Island on April 3, 2015
- For Severe Winter Storm & Snowstorm that occurred January 26-28, 2015
- Provides:
 - Public Assistance for 5 counties
 - Snow assistance for 48 hours for 5 counties
 - o Hazard Mitigation statewide
- o FCO is Albert L. Lewis



Approved Counties

Disaster Requests & Declarations



Declaration Requests in Process	Requests APPROVED (since last report)	Requests DENIED (since last report)	
2	Date Requested	1	1
RI – DR Severe Winter Storm and Snowstorm	March 25, 2015	Approved April 3, 2015	
MA – DR Severe Winter Storm and Snowstorm	March 27, 2015		
CT – DR Severe Winter Storm and Snowstorm	March 27, 2015		
OK – DR Severe Storms, Tornadoes, Straight-line Winds and Flooding	April 1, 2015		Denied April 3, 2015

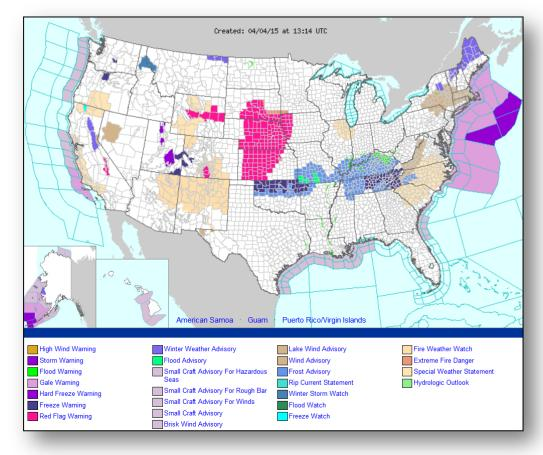
Joint Preliminary Damage Assessments



Region	State /	Event	IA/PA	Number o	Stort End	
	Location	Event	IA/PA	Requested	Complete	Start – End
IV KY	КY	Severe Winter Weather: Snow & Arctic Air February 15-26, 2015	PA	51	31 (+7)	3/30 – TBD
	K1	Severe Winter Weather: Snow, Sleet & Rain March 4-6, 2015	PA	52	26 (+4)	3/30 – TBD
IX Federated States of Micronesia (Yap & Chuuk)	Typhoon Maysak	IA	2	0	4/6 - TBD	
		a	PA	2	0	4/6 - TBD

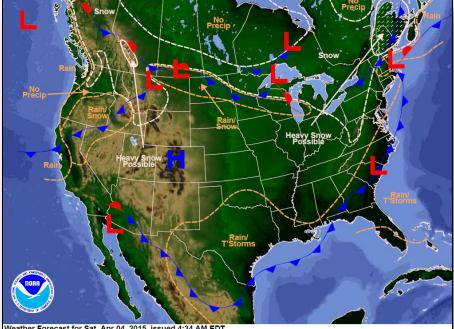
Active Watches/Warnings



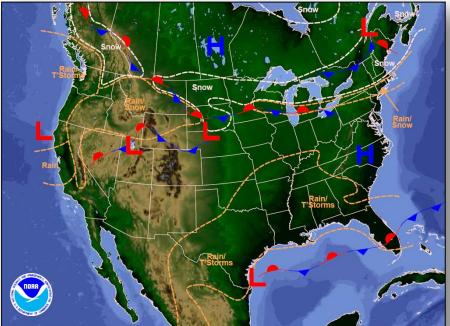


National Weather Forecast





Weather Forecast for Sat, Apr 04, 2015, issued 4:34 AM EDT DOC/NOAA/NWS/NCEP/Weather Prediction Center Prepared by Fanning based on WPC, SPC and NHC forecasts



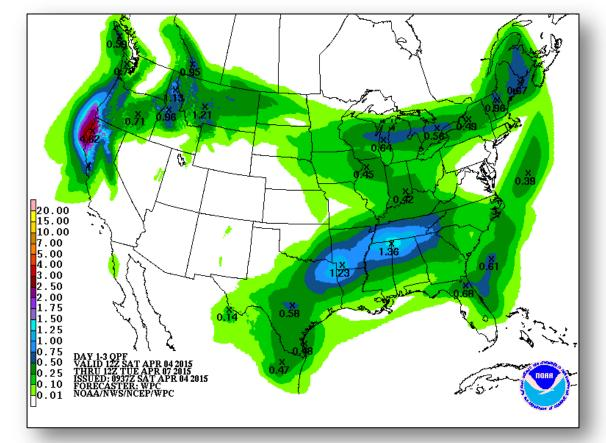
Weather Forecast for Sun, Apr 05, 2015, issued 4:37 AM EDT Sat, Apr 04, 2015 DOC/NOAA/NWS/NCEP/Weather Prediction Center Prepared by Fanning based on WPC, SPC and NHC forecasts

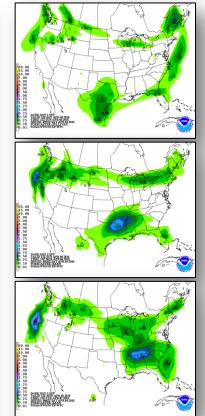
Tomorrow

Today

Precipitation Forecast 1 – 3 Day







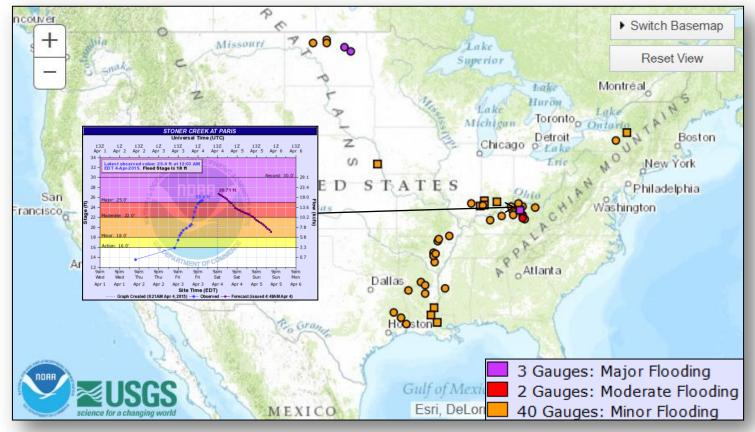
Day 1

Day 2

Day 3

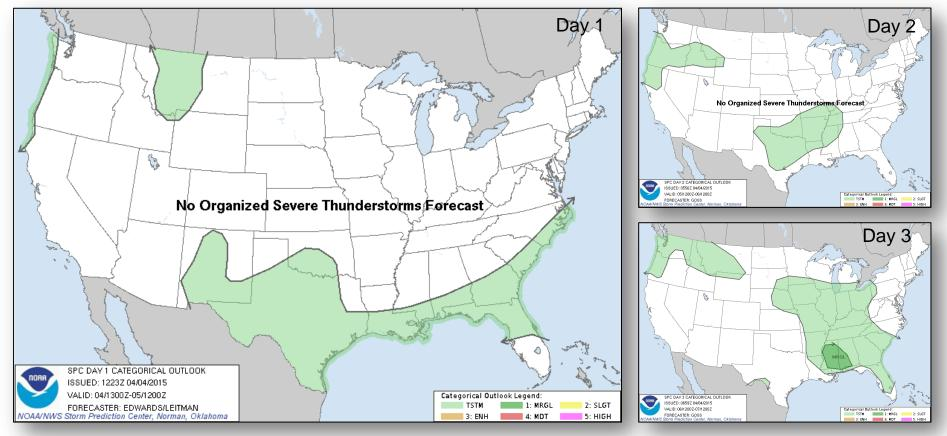
River Forecast





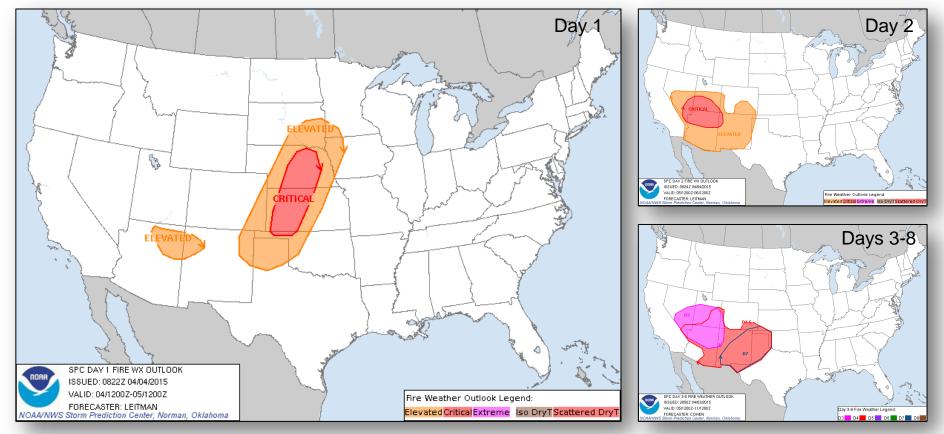
Convective Outlook, Days 1-3





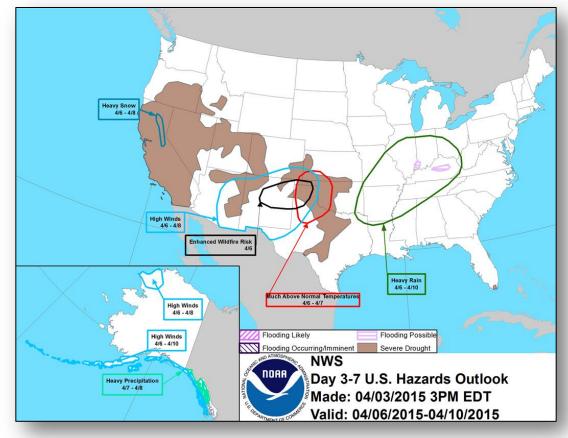
Fire Weather Outlook, Days 1 – 8





Hazard Outlook: Apr 6 – 10

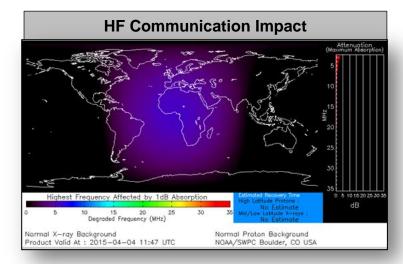





Space Weather



NOAA Scales Activity (Range: 1/minor to 5/extreme)	Past 24 Hours	Current	Next 24 Hours		
Space Weather Activity:	None	None	None		
Geomagnetic Storms	None	None	None		
Solar Radiation Storms	None	None	None		
Radio Blackouts	None	None	None		





FEMA Readiness – Deployable Teams /Assets



Deployable Teams/Assets									
Resource	Status	Total	FMC Available		Partially Available	Not Available	Detailed, Deployed, Activated	Comments	Rating Criterion
FCO		37	15	46%	0	1	21		OFDC Readiness: <u>FCO</u> Green Yellow Red Type 1 3+ 2 1 Type 2 4+ 3 2
FDRC		9	9	100%	0	0	0		Type 2 4 3 2 Type 3 4 3 2 FDRC 3 2 1
US&R		28	27	96%	0	1	0	NM-TF1 (Red – Personnel shortages)	Green = Available/FMC Yellow = Available/PMC Red = Out-of-Service Blue = Assigned/Deployed
National IMAT		3	2	66%	0	0	1	IMAT East 2 – Deployed to GA	Green: 3 avail Yellow: 1-2 avail Red: 0 avail (Individual N-IMAT red if 50% of Section Chiefs and/or Team Leader is unavailable for deployment.)
Regional IMAT		13	9	69%	0	3	1	Region III – Deployed to WV <u>Not Mission Capable (NMC):</u> • Regions IV-3, VI-3 & IX-1	Green: 7 or more avail Yellow: 4 - 6 teams available Red: > 8 teams deployed/unavailable <i>R-IMAT also red if TL Ops/Log Chief is unavailable & has no qualified replacement</i>
MCOV		60	56	93%	0	4	0		• Green = 80 – 100% avail • Yellow = 60 – 79% avail • Red = 59% or below avail • Readiness remains 95%

FEMA Readiness – National/Regional Teams



National/Regional Teams											
Resource	Status	Total	FMC Available				Partially Available	Not Available	Deployed/ Activated	Comments	Rating Criterion
NWC		5	5	100%	0	0	Not Activated		• Green = FMC		
NRCC		2	344	89%	0	44	Not Activated		• Yellow = PMC • Red = NMC		
HLT		1	N/A	N/A	0	0	Not Activated				
DEST							Not Activated				
RRCCs		10	10	100%	0	0	Not Activated				
RWCs/MOCs		10	10	100%	0	0	Not Activated				



FEMA's mission is to support our citizens and first responders to ensure that as a nation we work together to build, sustain, and improve our capability to prepare for, protect against, respond to, recover from, and mitigate all hazards.