The Disaster Center is dedicated to the idea that disaster mitigation is cost effective and individuals pursuing their own interest are the greatest potential force for disaster reduction.

Please consider making a small donation to the Disaster Center



When disaster mitigation is cost effective, we are on the road to bringing disasters to an end.



FEMA

Daily Operations Briefing Sunday, April 8, 2018 8:30 a.m. EDT

Significant Activity – April 7-8



Significant Events: None

Tropical Activity:

• Western Pacific – no activity affecting U.S. interests

Significant Weather:

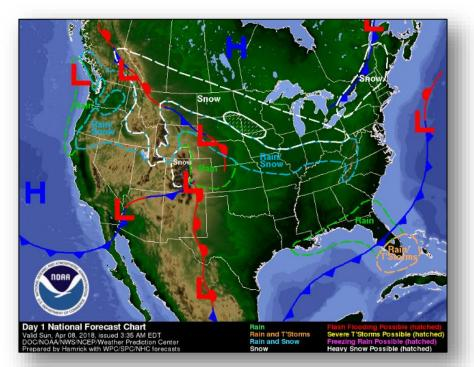
- Heavy snow possible Northern Plains and Upper Mississippi Valley
- Critical/elevated fire weather AZ, NM, TX, CO & UT
- Red Flag Warnings AZ, NM, TX & CO
- Space Weather Past 24 hours: none observed; next 24 hours: none predicted

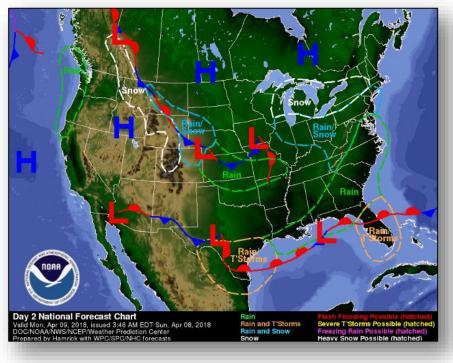
Earthquake Activity: No significant activity

Declaration Activity: None

National Weather Forecast





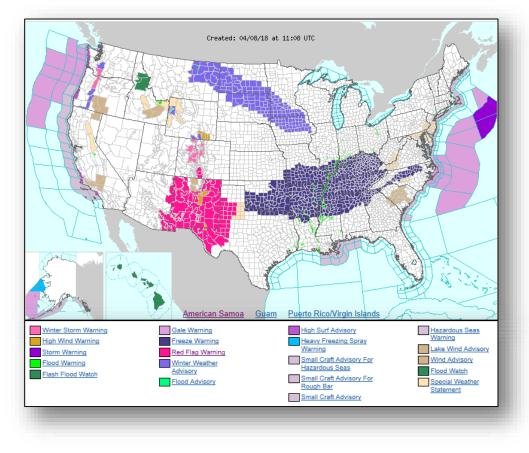


Tomorrow

Today

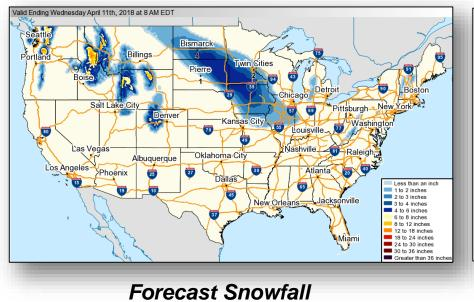
Active Watches and Warnings





Winter Precipitation Outlook



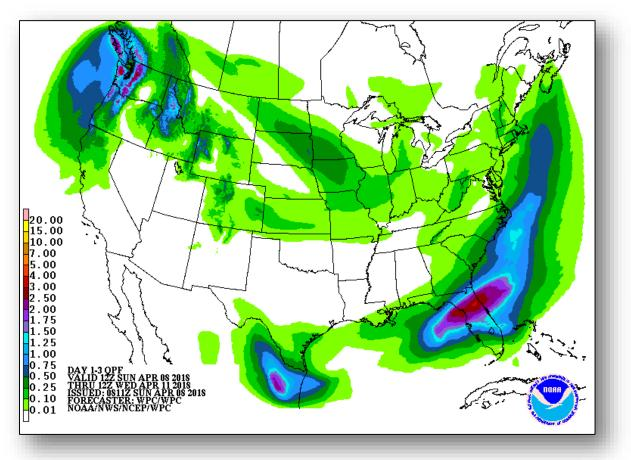


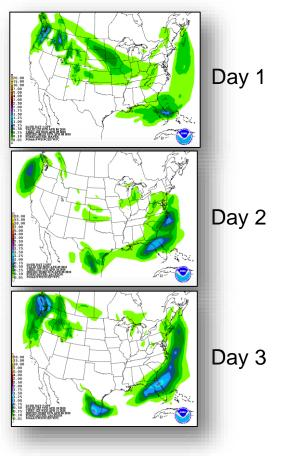


Forecast Ice Accumulation

Precipitation Forecast

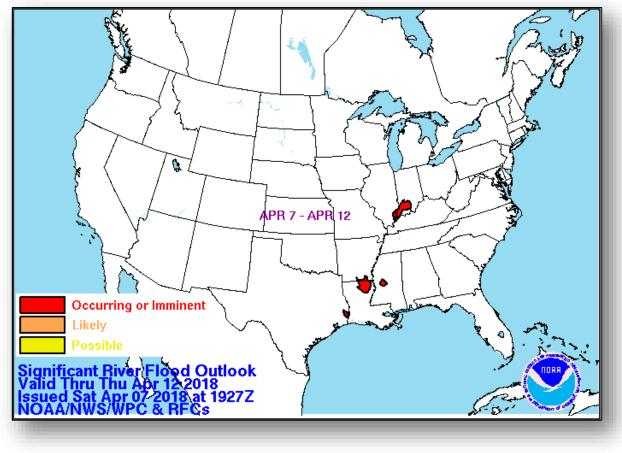






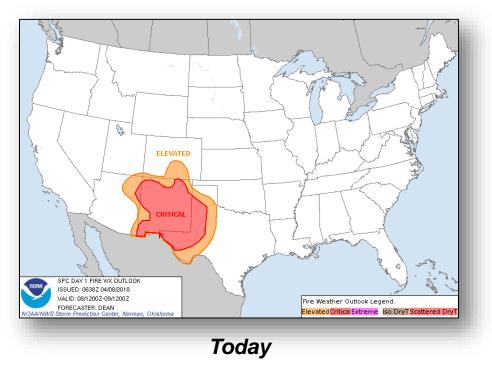
Significant River Flood Outlook

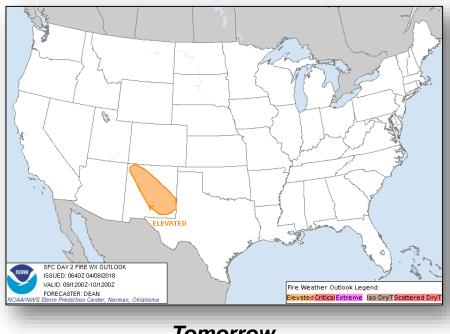




Fire Weather Outlook



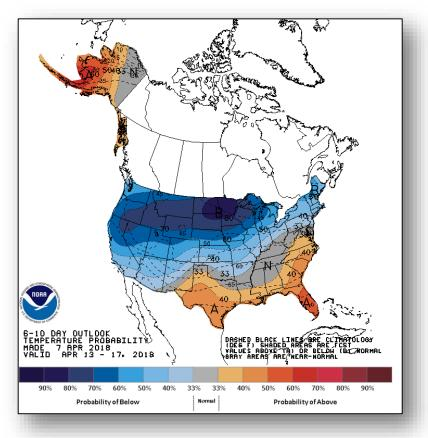




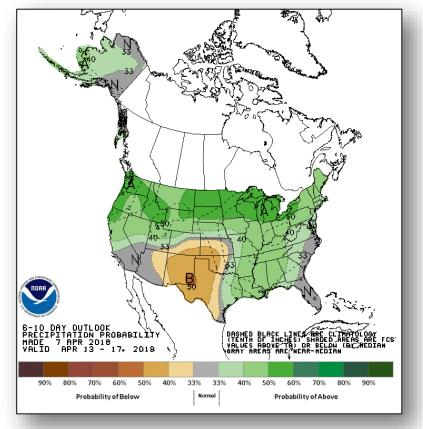
Tomorrow

6-10 Day Outlooks





6-10 Day Temperature Probability

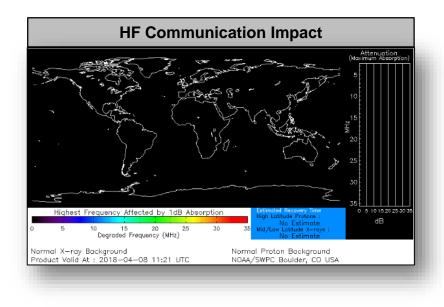


6-10 Day Precipitation Probability

Space Weather



	Space Weather Activity	Geomagnetic Storms	Solar Radiation	Radio Blackouts		
Past 24 Hours	None	None	None	None		
Next 24 Hours	None	None	None	None		
For further information on NOAA Space Weather Scales refer to: <u>http://www.swpc.noaa.gov/noaa-scales-explanation</u>						





Joint Preliminary Damage Assessments



Pagion	State / Location	Event	IA / PA	Number of Counties		Start – End
Region		Event		Requested	Completed	Start – End
I	MA	Nor'easter/Severe Storm March 2-4, 2018	IA	7	7	3/12 - 3/20
			PA	9	4	3/15 – TBD
	NH	Snow March 13-14, 2018	IA	0	0	N/A
			PA	3	0	3/29 –TBD
IV	ΔΙ	Severe Storms and Flooding March 19, 2018 and continuing	IA	3	3	4/5 – <mark>4/6</mark>
	AL		PA	4	4	4/5 – 4/6
V	IN	Flooding February 14 – March 4, 2018	IA	9	9	3/19 - 4/4
			PA	36	36	3/26 – 4/5

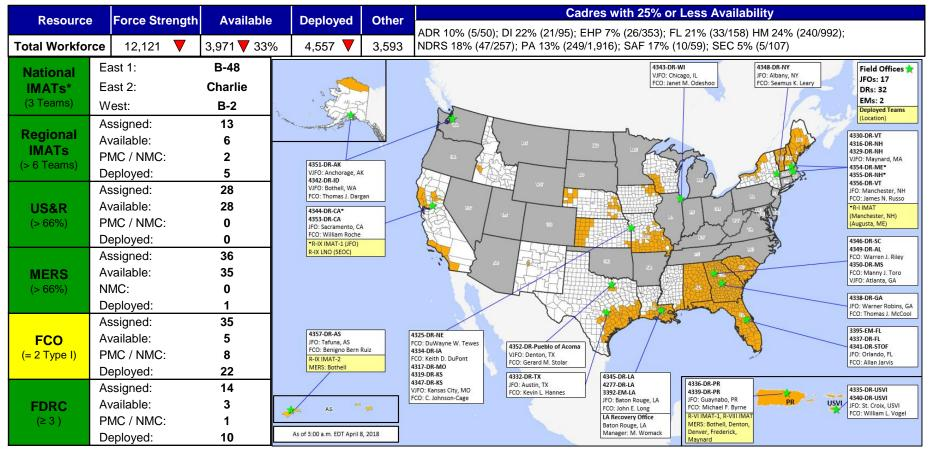
Disaster Requests & Declarations



Declaration Requests in Process	Requests APPROVED (since last report)	Requests DENIED (since last report)				
7	IA	ΡΑ	нм	Date Requested	0	0
AK – DR Severe Storm		х	х	January 25, 2018		
MT – (Appeal) Wildfires		х	х	January 26, 2018		
KY – DR Severe Storm, Flooding, Landslides, and Mudslides		х	х	March 8, 2018		
WV – DR Severe Storm, Flooding, Landslides, and Mudslides		х	х	March 16, 2018		
OH – DR Severe Storms, Tornadoes, Flooding, and Landslides		Х	х	March 26, 2018		
ME – DR Severe Storms and Flooding		х	х	March 30, 2018		
NH – DR Severe Storms and Flooding		х	х	April 5, 2018		

Readiness – Deployable Teams and Assets





* B-2 Status: Assemble ≤ 2-hrs, On Site ≤ 18-hrs; B-48 Status: Assemble and deploy ≤ 48hrs; Charlie Status: No team assemble time requirement

FEMA Readiness – Activation Teams



Resource	Status	Total	Status	Activated Team	Activation Level	Activation Times	Reason / Comments
NWC		5	Steady State				
NRCC		2	Available				
HLT		1	Available				
RWCs/MOCs		10	Steady State				
RRCCs		10	Available				

Backup Regions: V, IV, and III



FEMA's mission is helping people before, during, and after disasters.