The Disaster Center is dedicated to the idea that disaster mitigation is cost effective and individuals pursuing their own interest are the greatest potential force for disaster reduction.

Please consider making a small donation to the Disaster Center



When disaster mitigation is cost effective, we are on the road to bringing disasters to an end.



# **FEMA**

# Daily Operations Briefing Monday, April 10, 2017 8:30 a.m. EDT

Significant Activity – Apr 8-10



Significant Events: None

#### Significant Weather:

- Severe thunderstorms possible Southern Plains to Lower Mississippi Valley & Middle Mississippi Valley to Great Lakes
- Flash flooding possible Southern Plains to Lower Mississippi Valley
- Heavy snow possible Northern Intermountain
- Freezing rain possible northern Michigan
- Elevated Fire Weather KY, OH, WV & VA
- Space Weather:
  - o Past 24 hours: none observed
  - Next 24 hours: none predicted

Tropical Activity: No activity affecting U.S. interests

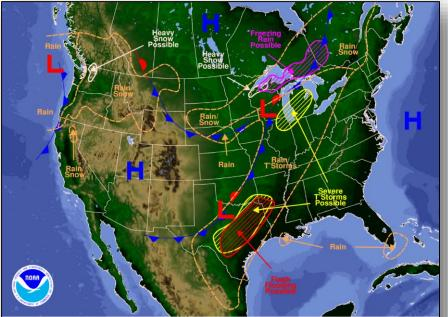
Earthquake Activity: No significant activity

**Declaration Activity:** 

Major Disaster Declaration Request - UT

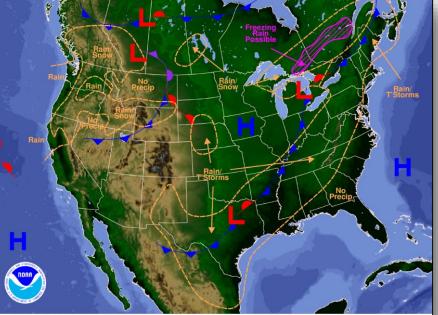
### National Weather Forecast





Today

Weather Forecast for Mon, Apr 10, 2017, issued 4:41 AM EDT DOC/NOAA/NWS/NCEP/Weather Prediction Center Prepared by Mcreynolds based on WPC, SPC and NHC forecasts

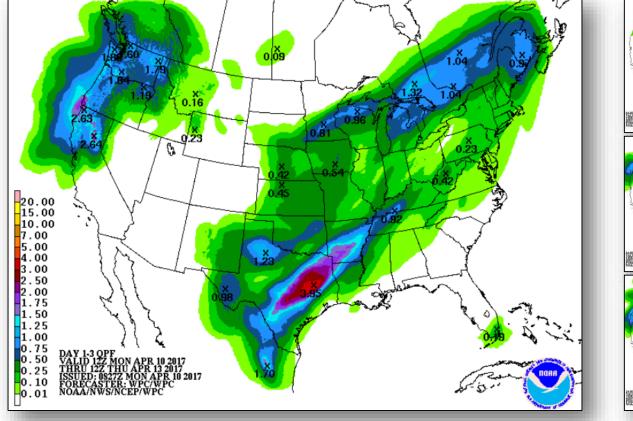


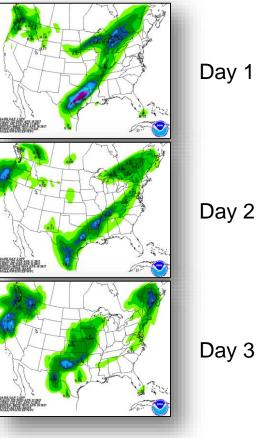
Weather Forecast for Tue, Apr 11, 2017, issued 4:46 AM EDT Mon, Apr 10, 2017 DOC/NOAA/NWS/NCEP/Weather Prediction Center Prepared by Mcreynolds based on WPC, SPC and NHC forecasts



### Precipitation Forecast – Days 1-3

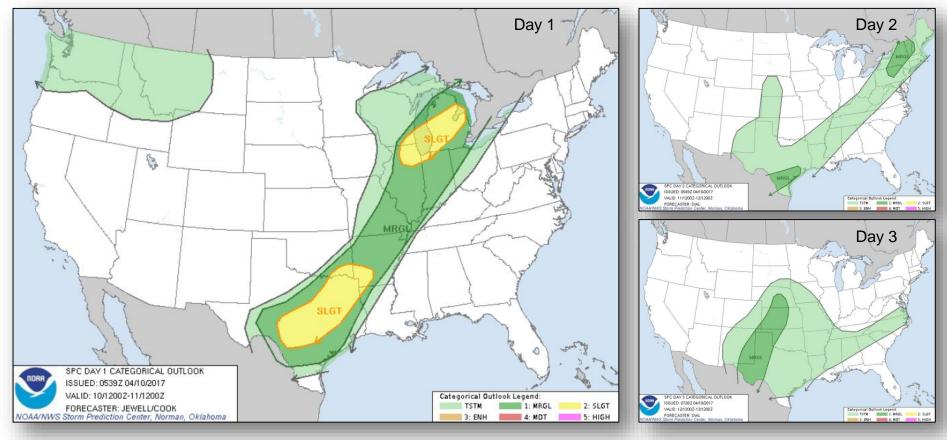






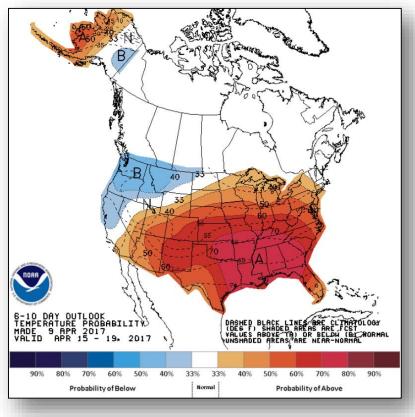
#### Severe Weather Outlook – Days 1-3



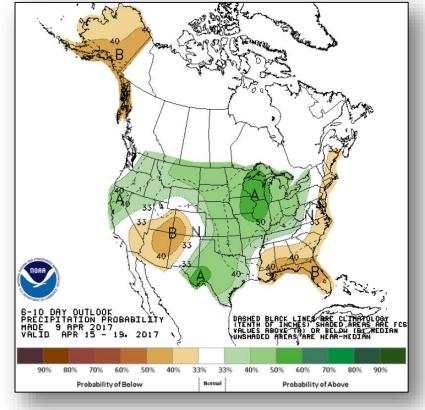


### 6-10 Day Outlooks





6-10 Day Temperature Probability

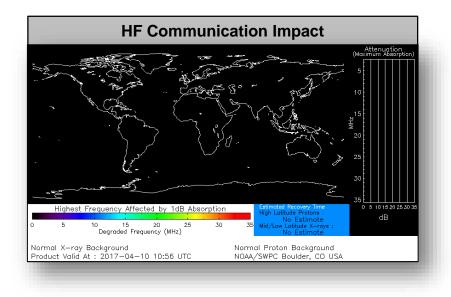


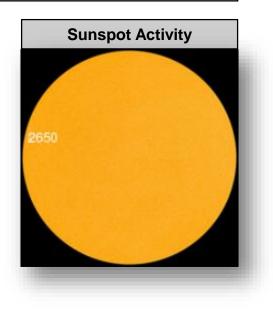
6-10 Day Precipitation Probability

# Space Weather



	Space Weather Activity	Geomagnetic Storms	Radio Blackouts					
Past 24 Hours	None	None	None	None				
Next 24 Hours None None None None								
For further information on NOAA Space Weather Scales refer to http://www.swpc.noaa.gov/noaa-scales-explanation								





# Joint Preliminary Damage Assessments



Region		State /	Event	IA/PA	Number of	Stort End		
Ret	JION	Location	Event	IAVPA	Requested	Completed	Start – End	
			Winter Storm Event	IA	0	0	N/A	
	11	New York	March 13 – 15, 2017	PA	30	3	Mar 30 – TBD	

# **Declaration Request**





#### <u>Utah</u>

- Governor requested a Major Disaster Declaration on April 6, 2017
- For heavy rain, snow, and extensive snowmelt that occurred February 7 27, 2017
- Requesting:
  - o Public Assistance for two counties
  - Hazard Mitigation statewide

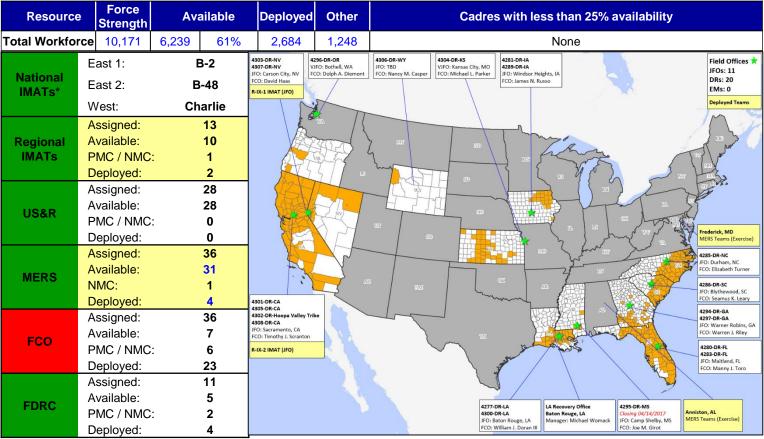
### Disaster Requests & Declarations



Declaration Requests in Process	Requests APPROVED (since last report)	Requests DENIED (since last report)	
5	Date Requested	0	0
OR – DR Severe Winter Storms, Flooding, Landslides, and Mudslides	March 9, 2017		
ID – DR Severe Storms and Flooding	March 30, 2017		
Resighini Rancheria Tribe – DR Flooding	April 3, 2017		
WA – DR Severe Winter Storms, Flooding, Landslides, and Mudslides	April 5, 2017		
UT – DR Heavy Rain, Snow, and Extensive Snowmelt	April 6, 2017		

# Readiness – Deployable Teams and Assets





\*B-2 Status: Assemble  $\leq$  2-hrs, On Site  $\leq$  18-hrs; B-48 Status: Assemble and deploy  $\leq$  48hrs; Charlie Status: No team assemble time requirement

# Regional Back-up Slide



Criteria	Definition	Weighting		FEMA Region										
Critena	Denniuon			I	II	III	IV	V	VI	VII	VIII	IX	X	
All-Hazard Threats	Likelihood of imminent disaster that will exhaust the staffing resources of the region.	Steady State (15)	Localized (9)	Multiple (3)	15	15	9	3	3	9	15	9	15	15
Personnel Capabilities (IMAT, DA Work Force, etc.)			Extra Team (12)	<1 Full Team (4)	12	12	12	20	12	20	12	12	4	12
Number of JFOs Open in Region	Number of open or potential JFOs within the region that require staffing over the next 2 weeks relative to the number of states in the region.	≤ 25% (5)	≤ 50% ≥ (3)	≥ 75% (1)	5	5	5	3	5	5	3	5	3	5
Number of Declared Disasters or Emergencies in the Region	Number of active or potential disasters/emergencies being worked within the region that require staffing over the next 2 weeks relative to the number of states in the	≤ 25% (10)	≤ 50% ≥ (6)	≥ 75% (2)	10	10	10	2	10	10	6	10	2	10
	Totals		42	42	36	28	30	44	36	36	24	42		

Back-up Regions (April 10-16): VI, I, and II

### Readiness – Activation Teams



Resource	Status	Total	Status	Activated Team	Activation Level	Activation Times	Reason/Comments
NWC		5	Not Activated				
NRCC		2	Not Activated				NRCS Blue Team – April primary
HLT		1	Not Activated				Deactivated for the season
RWCs/MOCs		9	Not Activated				
RRCCs		10	Not Activated				

#### Back-up Regions (April 10-16): VI, I, and II





FEMA's mission is to support our citizens and first responders to ensure that as a nation we work together to build, sustain, and improve our capability to prepare for, protect against, respond to, recover from, and mitigate all hazards.