The Disaster Center is dedicated to the idea that disaster mitigation is cost effective and individuals pursuing their own interest are the greatest potential force for disaster reduction.

Please consider making a small donation to the Disaster Center



When disaster mitigation is cost effective, we are on the road to bringing disasters to an end.



FEMA

Daily Operations Briefing

Thursday, April 16, 2015

8:30 a.m. EDT

Significant Activity: April 15-16



Significant Events: None

Significant Weather:

- Severe thunderstorms Central/Southern Plains
- Flash flooding possible Gulf Coast & Southeast
- Rain & thunderstorms Central/Southern Plains, Southeast to Ohio Valley & Northeast
- Snow/heavy snow Rockies
- Critical/Elevated Fire Weather southern CA, Southwest & Southern Plains
- Isolated dry thunderstorms Southern Plains
- Red Flag Warnings Southern CA
- Space Weather Storms:
 - Past 24 hours Minor, G1 geomagnetic storms occurred
 - Next 24 hours Minor, G1 geomagnetic storms expected

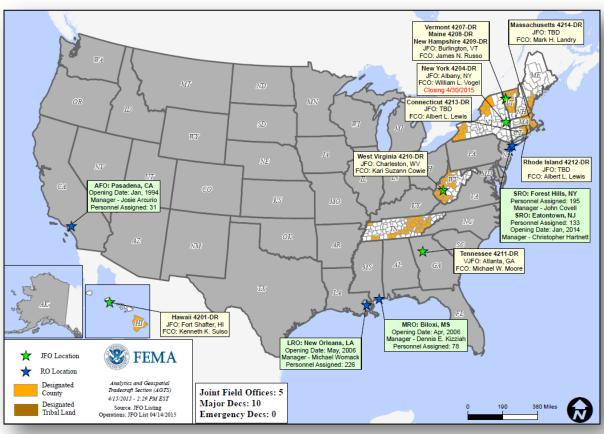
Tropical Activity: None

Disaster Activity: None

FEMA Readiness: No activity

Open Field Offices as of April 16





Disaster Requests & Declarations



Declaration Requests in Process	Requests APPROVED (since last report)	Requests DENIED (since last report)	
1	Date Requested	0	0
GA – DR Severe Winter Storm	April 6, 2015		

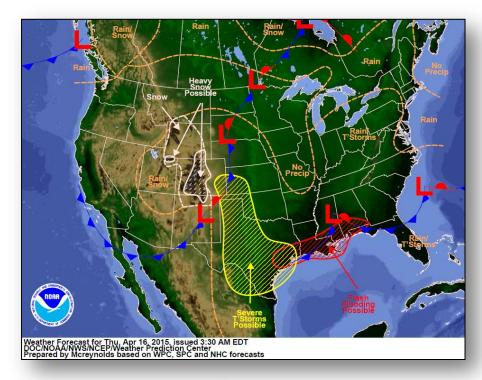
Joint Preliminary Damage Assessments

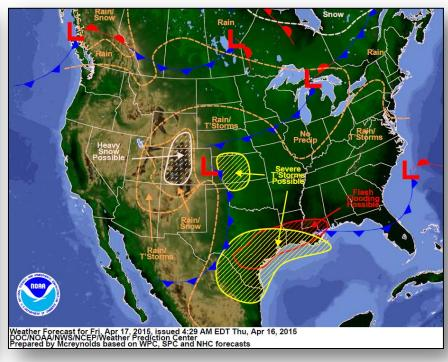


Region	State /	Front	IA/PA	Number of Counties		Ctout Fuel
	Location	Event		Requested	Complete	Start – End
III	WV	Rain & Flooding Apr 4-5, 2015	PA	6	0	4/13 - TBD
IV KY	I/V	Flooding	IA	10 (-1)	7 (+1)	4/13 - TBD
	Νī	Apr 2-3, 2015	PA	16	2	4/14 - TBD

National Weather Forecast



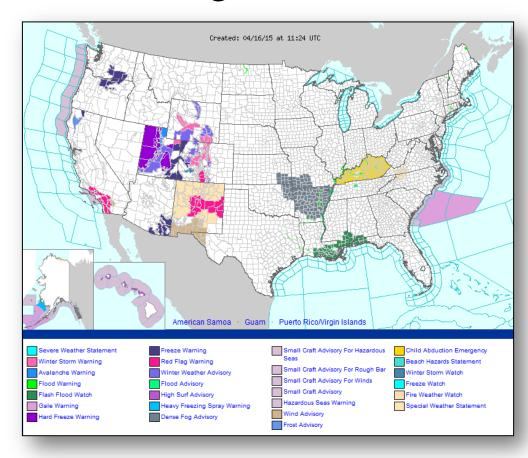




Today Tomorrow

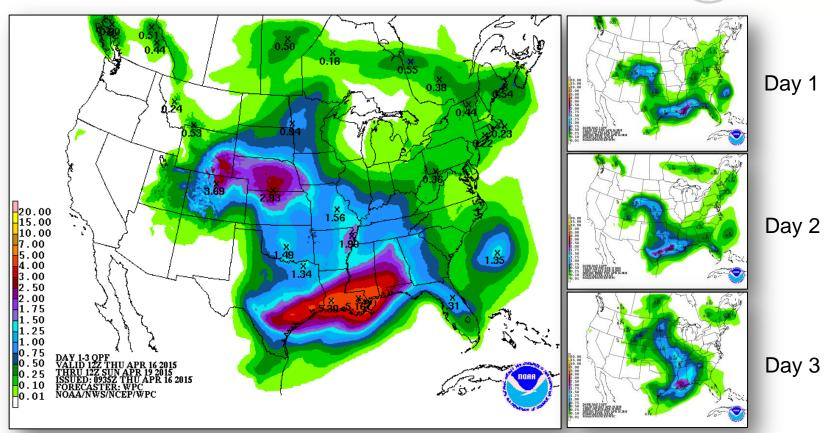
Active Watches/Warnings





Precipitation Forecast 1-3 Day





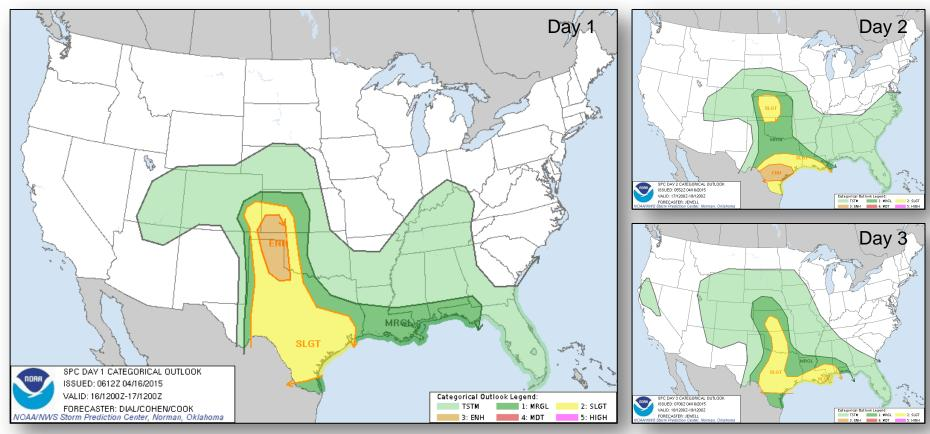
River Forecast





Convective Outlook, Days 1-3



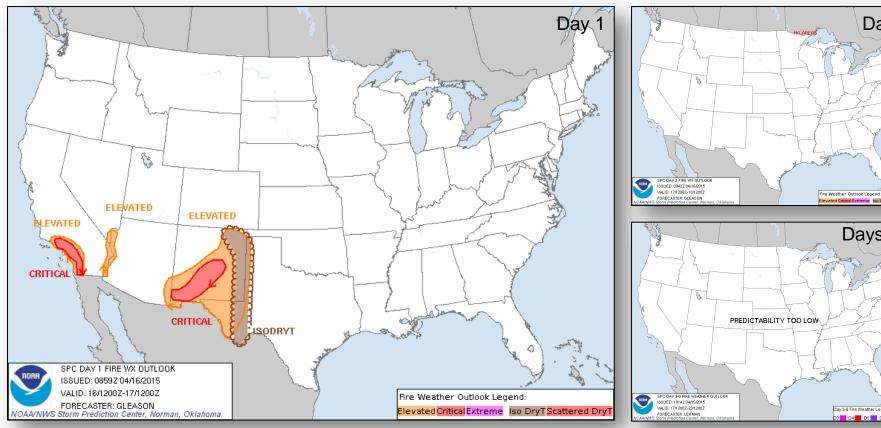


Fire Weather Outlook, Days 1-8



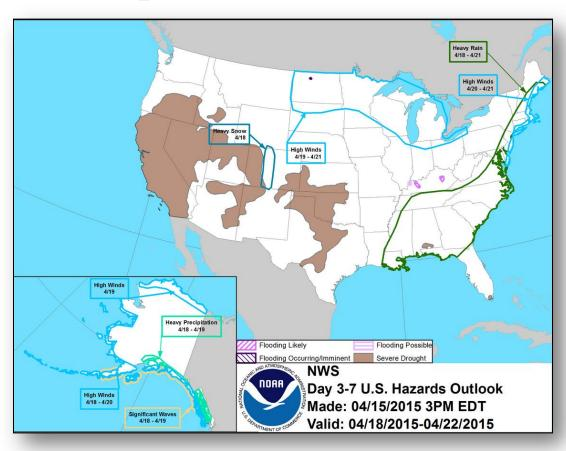
Day 2

Days 3-8



Hazard Outlook, Apr 18-22

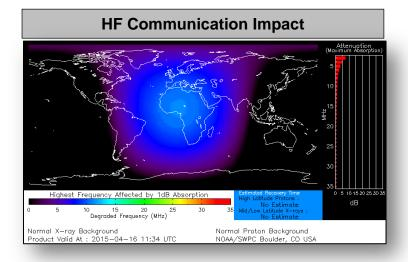


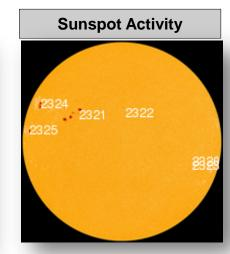


Space Weather



None	Past 24 Hours	Current	Next 24 Hours
Space Weather Activity:	Minor	None	Minor
Geomagnetic Storms	G1	None	G1
Solar Radiation Storms	None	None	None
Radio Blackouts	None	None	None





FEMA Readiness – Deployable Teams /Assets



Deployable Teams/Assets										
Resource	Status	Total	FMC Available		Partially Available	Not Available	Detailed, Deployed, Activated	Comments	Rating Criterion	
FCO		37	18	48%	0	1	18		OFDC Readiness: <u>FCO Green Yellow Red</u> Type 1 3+ 2 1 Type 2 4+ 3 2	
FDRC		9	9	100%	0	0	0		Type 2 4+ 3 2 Type 3 4 3 2 FDRC 3 2 1	
US&R		28	27	96%	0	1	0	NM-TF1 (Red – Personnel shortages)	Green = Available/FMC Yellow = Available/PMC Red = Out-of-Service Blue = Assigned/Deployed	
National IMAT		3	2	66%	0	0	1	IMAT East 2 – Deployed to GA	Green: 3 avail Yellow: 1-2 avail Red: 0 avail (Individual N-IMAT red if 50% of Section Chiefs and/or Team Leader is unavailable for deployment.)	
Regional IMAT		13	9	69%	0	3	1	Region III – Deployed to WV Not Mission Capable (NMC) Regions IV-3, VI-3 & IX-1	Green: 7 or more avail Yellow: 4 - 6 teams available Red: > 8 teams deployed/unavailable R-IMAT also red if TL Ops/Log Chief is unavailable & has no qualified replacement	
MCOV		60	55	92%	0	5	0		Green = 80 – 100% avail Yellow = 60 – 79% avail Red = 59% or below avail Readiness remains 95%	

FEMA Readiness – National/Regional Teams



National/Regional Teams											
Resource	Status	Total	FMC Available		_		Partially Available	Not Available	Deployed/ Activated	Comments	Rating Criterion
NWC		5	5	100%	0	0	Not Activated		• Green = FMC		
NRCC		2	344	89%	0	44	Not Activated		• Yellow = PMC • Red = NMC		
HLT		1	N/A	N/A	0	0	Not Activated				
DEST							Not Activated				
RRCCs		10	10	100%	0	0	Not Activated				
RWCs/MOCs		10	10	100%	0	0	Not Activated				



FEMA's mission is to support our citizens and first responders to ensure that as a nation we work together to build, sustain, and improve our capability to prepare for, protect against, respond to, recover from, and mitigate all hazards.