The Disaster Center is dedicated to the idea that disaster mitigation is cost effective and individuals pursuing their own interest are the greatest potential force for disaster reduction.

Please consider making a small donation to the Disaster Center



When disaster mitigation is cost effective, we are on the road to bringing disasters to an end.



## **FEMA**

### Daily Operations Briefing Tuesday, April 24, 2018 8:30 a.m. EDT

Significant Activity – April 23-24



Significant Events: None

Tropical Activity: No significant activity

#### **Significant Weather:**

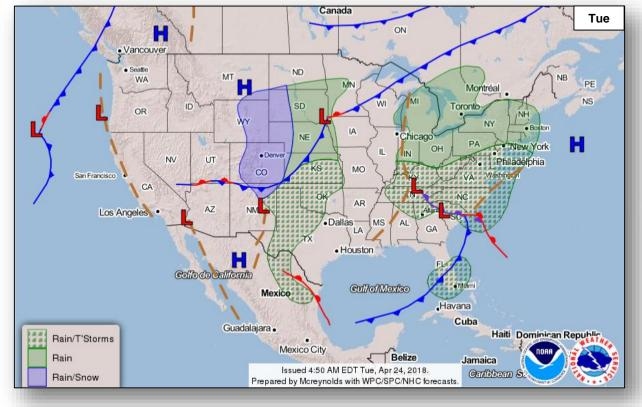
- Space Weather:
  - o Past 24 hours: None observed
  - $\circ~$  Next 24 hours: None predicted

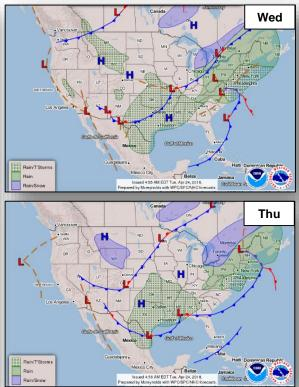
Earthquake Activity: No significant activity

Declaration Activity: None

#### National Weather Forecast

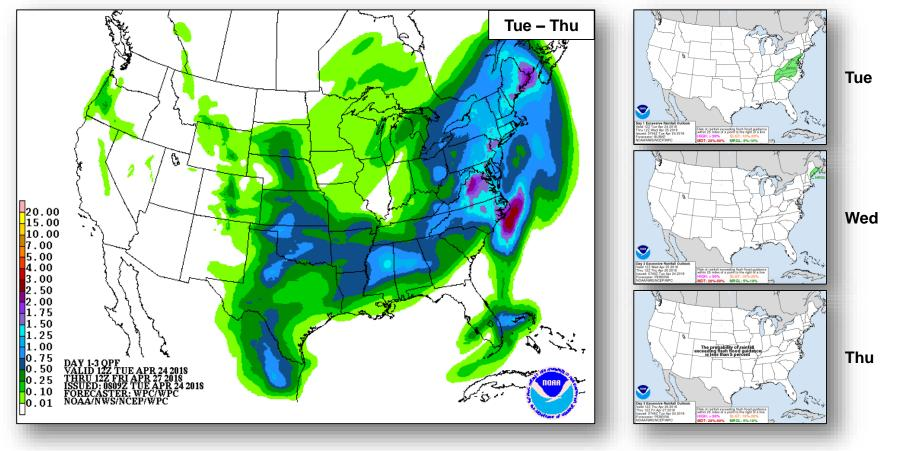






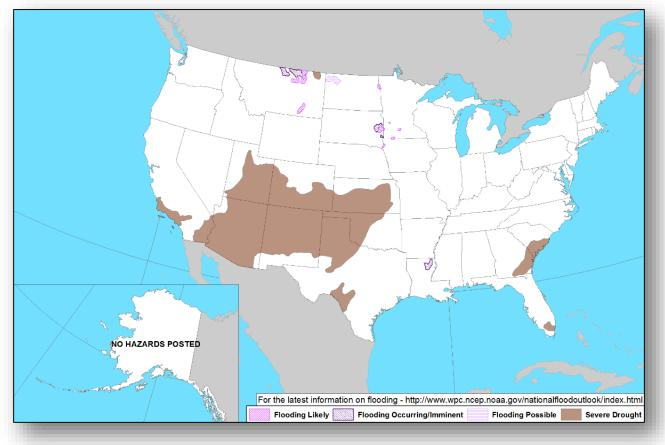
#### Precipitation / Excessive Rainfall Forecast





#### Hazards Outlook – Apr 26-30

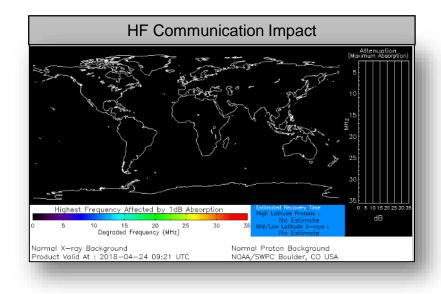


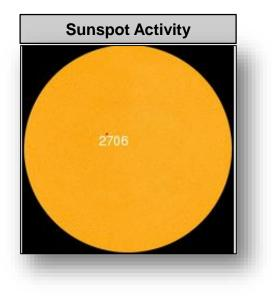


#### Space Weather



	Space Weather Activity	Geomagnetic Storms					
Past 24 Hours	None	None	None	None			
Next 24 Hours	None	None	None	None			
For further information on NOAA Space Weather Scales refer to: <u>http://www.swpc.noaa.gov/noaa-scales-explanation</u>							





#### Joint Preliminary Damage Assessments



Region	State /	Event	IA / PA	Number o	f Counties	Start – End	
Region	Location	Event		Requested	Completed		
	NILI	Snow	IA	0	0	N/A	
	I NH March 13-14, 2018	PA	3	0	3/29 – TBD		
	II NJ Winter Storm March 7, 2018	IA	0	0	N/A		
		March 7, 2018	PA	9	0	4/23 – TBD	
	1/0	Severe Weather	IA	6	2	4/23 – TBD	
	III VA April 15	April 15, 2018	PA	0	0	N/A	
	н	Flooding and Landslides	IA	2	1	4/22 – TBD	
IX		April 13-15, 2018		2	0	4/23 – TBD	

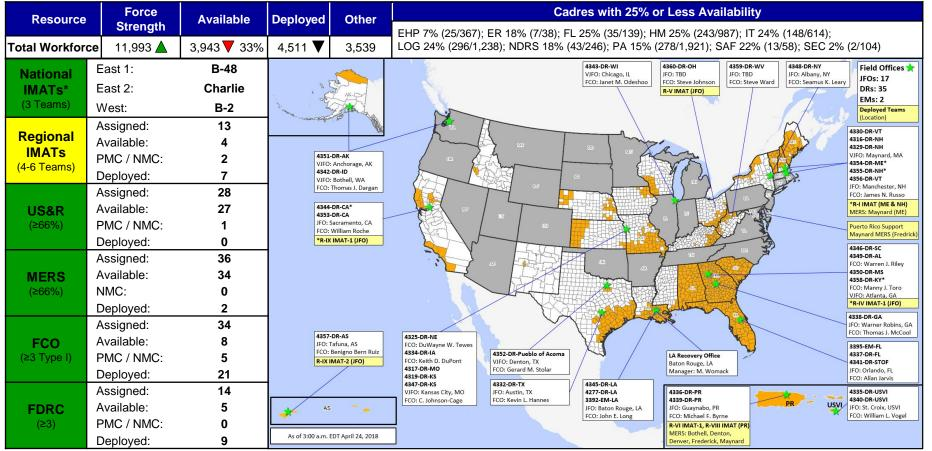
#### **Disaster Requests and Declarations**



Declaration Requests in Process	Requests APPROVED (since last report)	Requests DENIED (since last report)					
7	7 IA PA HM Date Requested						
AK – DR Severe Storm		х	х	January 25, 2018			
MT – (Appeal) Wildfires		х	х	January 26, 2018			
ME – DR Severe Storms and Flooding		х	х	March 30, 2018			
NH – DR Severe Storms and Flooding		х	х	April 5, 2018			
KY – DR Severe Storms, Tornadoes, Flooding, Landslides, and Mudslides	x	х	х	April 10, 2018			
IL – DR Severe Storms and Flooding	x		х	April 11, 2018			
AL – DR Severe Storms and Tornadoes	x	Х	Х	April 12, 2018			

#### Readiness – Deployable Teams and Assets





\* B-2 Status: Assemble ≤ 2-hrs, On Site ≤ 18-hrs; B-48 Status: Assemble and deploy ≤ 48hrs; Charlie Status: No team assemble time requirement

#### FEMA Readiness – Activation Teams



Status		Activated Team	Activation Level	Activation Times	Reason / Comments
<b>NWC</b> (5 Teams)	Steady State				
<b>NRCC</b> (2 Teams)	Available				Gold Team on call for April
<b>HLT</b> (1 Team)	Available				
RWCs/MOCs (10 Regions)	Steady State				
<b>RRCCs</b> (10 Regions)	Available				

Backup Regions: III, VI, & II

#### Public Assistance Grant Program

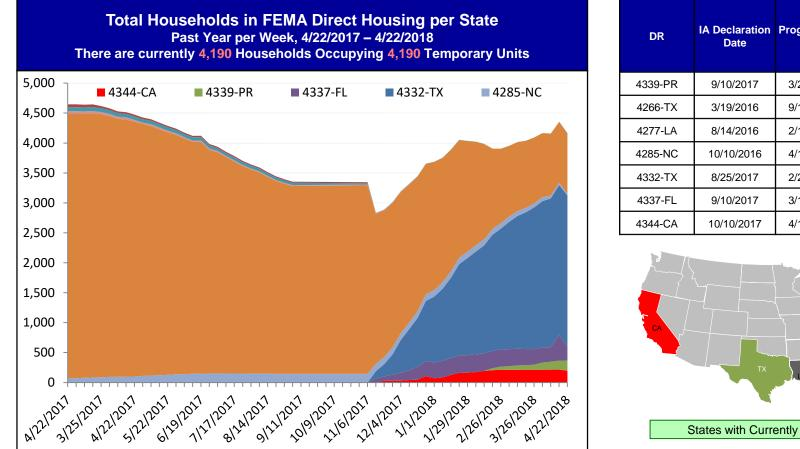


		PA Project Worksheets Obligated in past week, as of 04/23/18 at 1500 EDT										
	Emergen	cy Work			Permanent Work	1						
PA Category	A - Debris Removal	B - Protective Measures	C - Roads & Bridges	Control   Recreational			Recreational or	H - Fire Management	Z - State Management	Total		
Number Of PWs Obligated	82	52	81	10	48	17	28	0	16	334		
Federal Share Obligated	\$7,357,069.52	\$73,715,884.79	\$12,576,149.78	\$2,230,858.91	\$8,895,659.10	\$1,277,526.38	\$15,798,910.10	\$0.00	\$13,645,676.26	\$135,497,734.84		

	Obligated per Category I/9/2018 through 4/23/2018	This weeks PA Highlights
\$250,000,000	Z - State Management	<ul> <li>Over \$37.5 Million was obligated to Protective Measures for the Virgin Islands.</li> </ul>
\$150,000,000	H - Fire Management G - Recreational or Other	<ul> <li>\$13.9 Million was obligated to Recreational or Other for Louisiana.</li> </ul>
\$100,000,000	F - Public Utilities     E - Public Buildings	<ul> <li>\$12 Million was obligated to State Management for New Jersey.</li> </ul>
\$50,000,000 \$0 Last Week Thi	D - Water Control Facilities C - Roads & Bridges	<ul> <li>\$5 Million was obligated to Roads and Bridges for California.</li> </ul>
	5,497,735	

#### **Direct Housing**





DR	DR IA Declaration Date		Current # of Households in Direct Housing (Weekly Change)		
4220 DD	9/10/2017	3/20/2019			
4339-PR	9/10/2017	3/20/2019	172 (+21)		
4266-TX	3/19/2016	9/19/2017	0 (0)		
4277-LA	8/14/2016	2/14/2018	1,002 (-15)		
4285-NC	10/10/2016	4/10/2018	31 (-7)		
4332-TX	8/25/2017	2/25/2018	2,529 (+25)		
4337-FL	9/10/2017	3/10/2018	228 (-228)		
4344-CA	10/10/2017	4/10/2018	197 (-19)		



States with Currently Occupied Units

#### Individual Assistance Activity



	Individuals and	Households	Program Activ	vity As Of:	4/23/18		proved per C	ategory in the Pa	ast 2 Wooks
		In Pas	st 7 Days	Cum	ulative	4/9/2018 through 4/2			
		Applicants Approved	Amount Approved	Applicants Approved	Amount Approved		4/9/2018	through 4/23/201	ŏ
	4336-PR De	clared 09-10-	2017 End Of R	eg Period 06-1	8-2018	\$20,000,000			_
	Housing Assistance	6	\$84,551.85	1,002	\$6,422,009.32				
Open Degistration	Other Needs Assistance	2	\$5,421.42	1,008	\$1,626,135.91	\$18,000,000	-		-
Registration Period	Total IHP	\$89,	973.27	\$8,048	8,145.23				Housing - Rental
renou	Average IHP				5,401	\$16,000,000			_
	Total Max Grants				146				Housing -
	4339-PR De	clared 09-20-	2017 End Of R	eg Period 06-1	8-2018	\$14,000,000	_		-
	Housing Assistance	1,742	\$5,633,890.19	208,380	\$622,262,199.97				Repair/Replace
Open Registration	Other Needs Assistance	2,058	\$2,890,010.42	374,246	\$505,126,381.73	\$12,000,000	_	_	Housing - Other
Period	Total IHP	\$8,52	3,900.61	\$1,127,3	388,581.70				
	Average IHP			\$2	\$2,500 \$10,000,000	\$10,000,000	_		_ 🔲 Other Needs -
	Total Max Grants			3056		¢10,000,000			Personal Property
	4357-AS De	clared 03-02-		eg Period 05-0					Other Needs -
	Housing Assistance	613	\$2,316,483.45	2,689	\$9,565,355.90	\$8,000,000	_		
Open	Other Needs Assistance	853	\$1,133,345.47	3,244	\$4,404,333.69				Medical/Dental
Registration Period	Total IHP	\$3,44	9,828.92	\$13,96	9,689.59	\$6,000,000	-		Other Needs -
renou	Average IHP				9,374				Transportation
	Total Max Grants				18	\$4,000,000	_		Other Needs -
	9 Declarations IHP Prog Regi	rammatically	Open - Closed						Other
Other IHP	Housing Assistance	942	\$3,543,240.73			\$2,000,000			_
Active	Other Needs Assistance	778	\$1,670,661.60						
	Total IHP	otal IHP \$5,213,902.33		\$0 ⊥		This M/s sh	_		
	Total IHP Approved in Past Week	\$17,27	77,605.13				Last Week \$19.023.205	This Week \$17.277.605	



# FEMA's mission is helping people before, during, and after disasters.