The Disaster Center is dedicated to the idea that disaster mitigation is cost effective and individuals pursuing their own interest are the greatest potential force for disaster reduction.

Please consider making a small donation to the Disaster Center



When disaster mitigation is cost effective, we are on the road to bringing disasters to an end.



# FEMA Daily Operations Briefing Saturday, May 2, 2015 8:30 a.m. EDT

## Significant Activity: May 1-2



- Significant Events: No significant events
- **Significant Weather:**
- Showers & thunderstorms Central Great Basic to Southwest, Northern Plains and Middle/Upper Mississippi valleys
- Red Flag Warnings ND, SD & MN
- Critical/Elevated Fire Weather MT, ND, SD & MN
- Space Weather past 24 hours/next 24 hours no space weather storms observed or predicted
- Tropical Activity: No activity affecting U.S. territories or interests

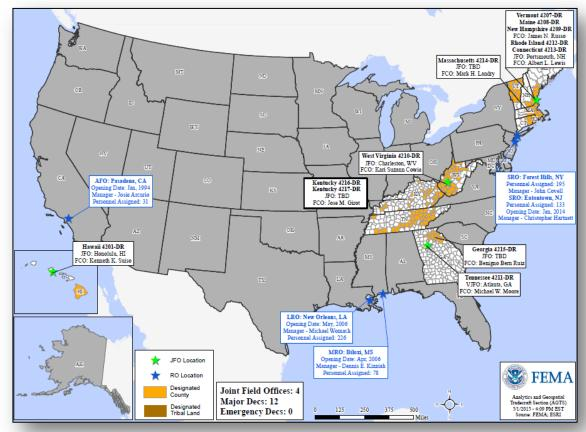
#### **Declaration Activity:**

- Major Disaster Declaration Approved KY
- Major Disaster Declaration Request WV

FEMA Readiness: No activity

#### Open Field Offices as of May 2



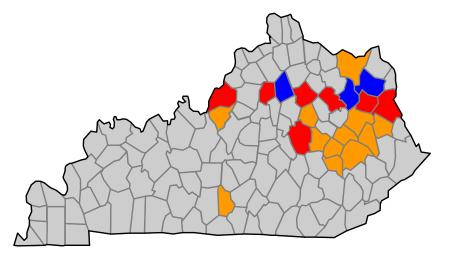


## Major Disaster Declaration – KY



#### FEMA-4217-DR-KY

- Major Disaster Declaration was declared May 1, 2015 for the Commonwealth of Kentucky
- For severe storms, tornadoes, flooding, landslides and mudslides that occurred April 2-17, 2015
- Provides:
  - Public Assistance for 19 counties
  - o Individual Assistance for 10 counties
  - Hazard Mitigation for entire commonwealth
- FCO is Joe M. Girot



PA Declared Counties
IA Declared Counties
PA & IA Declared Counties

## Major Disaster Declaration Request – WV



#### April 30, 2015

- Request for a Major Disaster Declaration for State of West Virginia
- For severe storms, flooding, landslides, & mudslides that occurred April 3-5, 2015
- Requesting:
  - o Individual Assistance for 4 counties
  - o Public Assistance for 6 counties
  - o Hazard Mitigation statewide



IA and PA Requested CountiesPA only Requested Counties

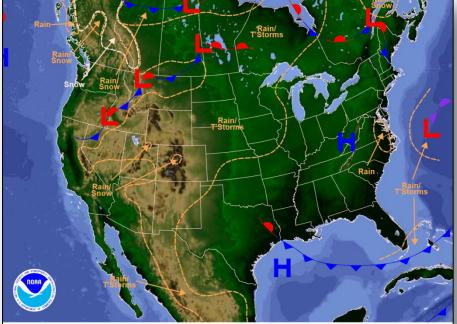
#### Disaster Requests & Declarations



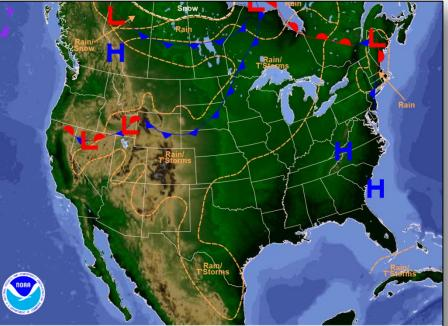
Declaration Requests in Process	Requests APPROVED (since last report)	Requests DENIED (since last report)	
2	Date Requested	1	0
KY – DR Severe Storms, Tornadoes, Flooding, Landslides & Mudslides	April 23, 2015	May 1, 2015	
KY – DR Severe Winter Storm, Flooding, Landslides & Mudslides	April 27, 2015		
WV – DR Severe Storms, Flooding, Landslides & Mudslides	April 30, 2015		

#### National Weather Forecast





Weather Forecast for Sat, May 02, 2015, issued 4:01 AM EDT DOC/NOAA/WS/NCEP/Weather Prediction Center Prepared by Santorelli based on WPC, SPC and NHC forecasts



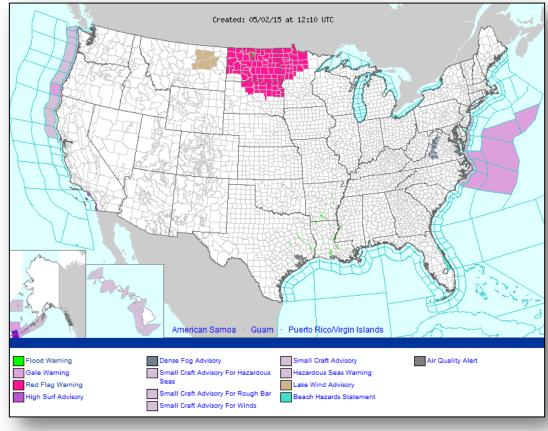
Weather Forecast for Sun, May 03, 2015, issued 4:07 AM EDT Sat, May 02, 2015 DOC/NOAA/NWS/NCEP/Weather Frediction Center Prepared by Santorelli based on WPC, SPC and NHC forecasts

**Tomorrow** 

Today

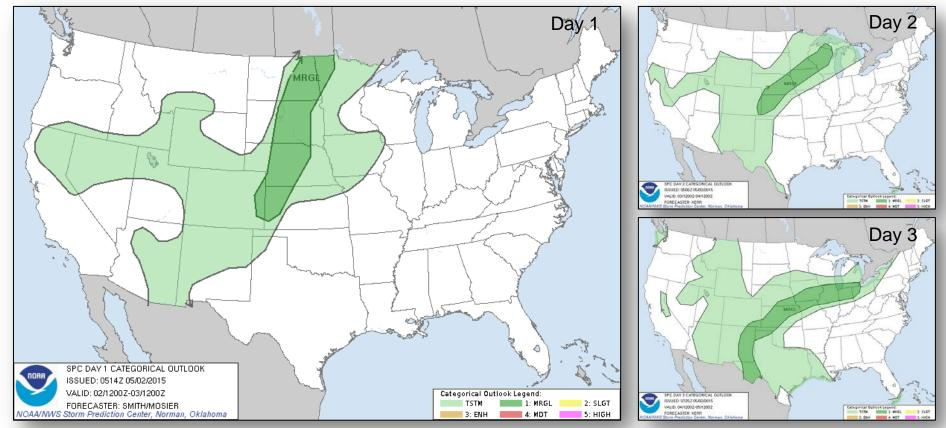
### Active Watches/Warnings





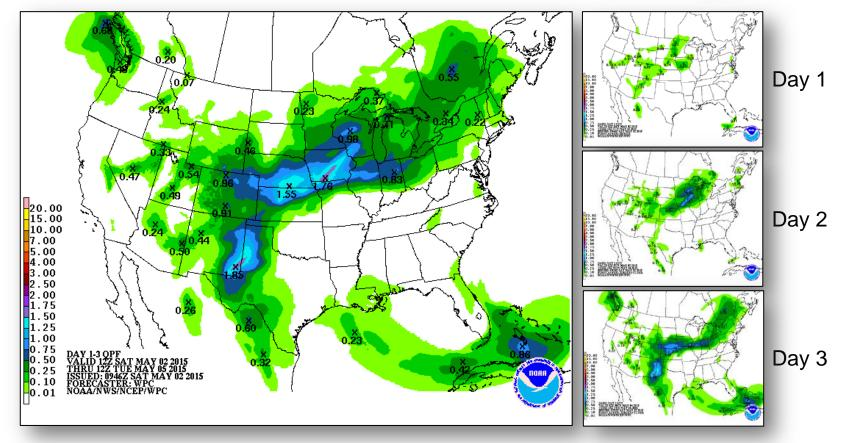
#### Convective Outlook, Days 1-3





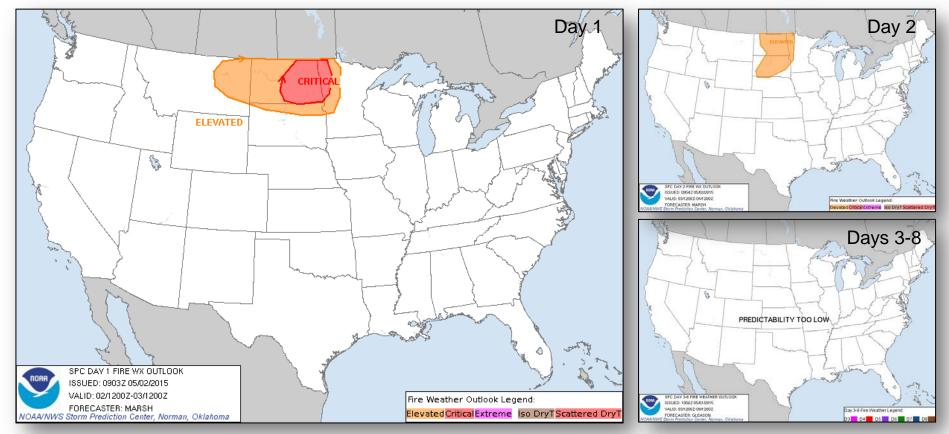
#### Precipitation Forecast, 1-3 Day





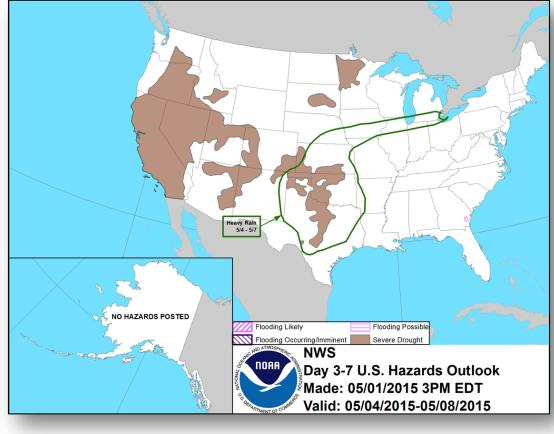
### Fire Weather Outlook, Days 1-8





### Hazard Outlook, May 4-8

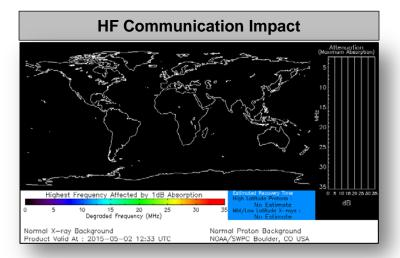





## Space Weather



None	Past 24 Hours	Current	Next 24 Hours
Space Weather Activity:	None	None	None
Geomagnetic Storms	None	None	None
Solar Radiation Storms	None	None	None
Radio Blackouts	None	None	None





#### FEMA Readiness – Deployable Teams /Assets



Deployable Teams/Assets															
Resource	Status	Total	FMC Available								Partially Available	Not Available	Detailed, Deployed, Activated	Comments	Rating Criterion
FCO		37	17	46%	0	1	19		OFDC Readiness: <u>FCO</u> Green Yellow Red Type 1 3+ 2 1 Type 2 4+ 3 2						
FDRC		9	9	100%	0	0	0		Type 3         4         3         2           FDRC         3         2         1						
US&R		28	25	89%	2	1	0	<ul> <li>NM-TF1 (Red) – Personnel shortages</li> <li>VA TF1 &amp; CA TF2 (Yellow) – Deployed (Type 3 capability remains in U.S.)</li> </ul>	Green = Available/FMC     Yellow = Available/PMC     Red = Out-of-Service     Blue = Assigned/Deployed						
National IMAT		3	2	66%	0	1	0	IMAT East 2 – Reconstituting	Green: 3 avail     Yellow: 1-2 avail     Red: 0 avail (Individual N-IMAT red if     50% of Section Chiefs and/or Team     Leader is unavailable for deployment.)						
Regional IMAT		13	8	62%	1	3	1	Region II (Yellow) – Personnel shortages Region III (Blue) – Deployed to WV <u>Not Mission Capable (NMC)</u> • Regions IV-3, VI-3 & IX-1	Green: 7 or more avail     Yellow: 4 - 6 teams available     Red: > 8 teams deployed/unavailable     R-IMAT also red if TL Ops/Log Chief is     unavailable & has no qualified replacement						
MCOV		60	56	93%	0	4	0		• Green = 80 - 100% avail • Yellow = 60 - 79% avail • Red = 59% or below avail • Readiness remains 95%						

#### FEMA Readiness – National/Regional Teams



National/Regional Teams											
Resource	Status	Total	FMC Available		-		Partially Available	Not Available	Deployed/ Activated	Comments	Rating Criterion
NWC		5	5	100%	0	0	Not Activated		• Green = FMC		
NRCC		2	344	89%	0	44	Not Activated		• Yellow = PMC • Red = NMC		
HLT		1	N/A	N/A	0	0	Not Activated				
DEST							Not Activated				
RRCCs		10	10	100%	0	0	Not Activated				
RWCs/MOCs		10	10	100%	0	0	Not Activated	Region III – Enhanced Watch (beginning 10:00 am May 2)			



FEMA's mission is to support our citizens and first responders to ensure that as a nation we work together to build, sustain, and improve our capability to prepare for, protect against, respond to, recover from, and mitigate all hazards.