The Disaster Center is dedicated to the idea that disaster mitigation is cost effective and individuals pursuing their own interest are the greatest potential force for disaster reduction.

Please consider making a small donation to the Disaster Center



When disaster mitigation is cost effective, we are on the road to bringing disasters to an end.



FEMA

Daily Operations Briefing Tuesday, May 23, 2017 8:30 a.m. EDT

Significant Activity – May 22-23



Significant Events: None

Significant Weather:

- Severe Thunderstorms Southern TX, and Southeastern U.S
- Flash Flooding Southeastern U.S to Mid-Atlantic
- Rain and Thunderstorms Plains through the Great Lakes; Lower Mississippi to the Southeast, Mid-Atlantic, and Northeast
- Space Weather:
 - Past 24 hours: None observed
 - Next 24 hours: None predicted

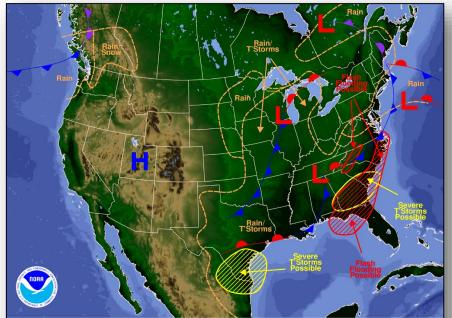
Tropical Activity: No activity affecting U.S. interests

Earthquake Activity: No significant activity

Declaration Activity: Major Disaster Declaration approved for Mississippi

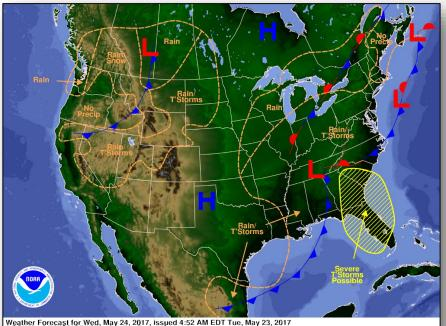
National Weather Forecast





Weather Forecast for Tue, May 23, 2017, issued 4:48 AM EDT DOC/NOAA/NWS/NCEP/Weather Prediction Center Prepared by Mcreynolds based on WPC, SPC and NHC forecasts

Today

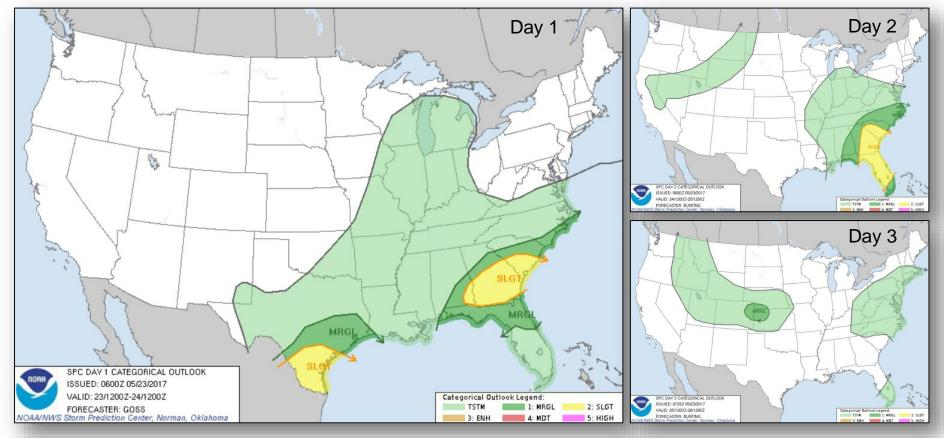


Weather Forecast for Wed, May 24, 2017, issued 4:52 AM EDT Tue, May 23, 2017 DOC/NOAA/NWS/NCEP/Weather Prediction Center Prepared by Mcreynolds based on WPC, SPC and NHC forecasts



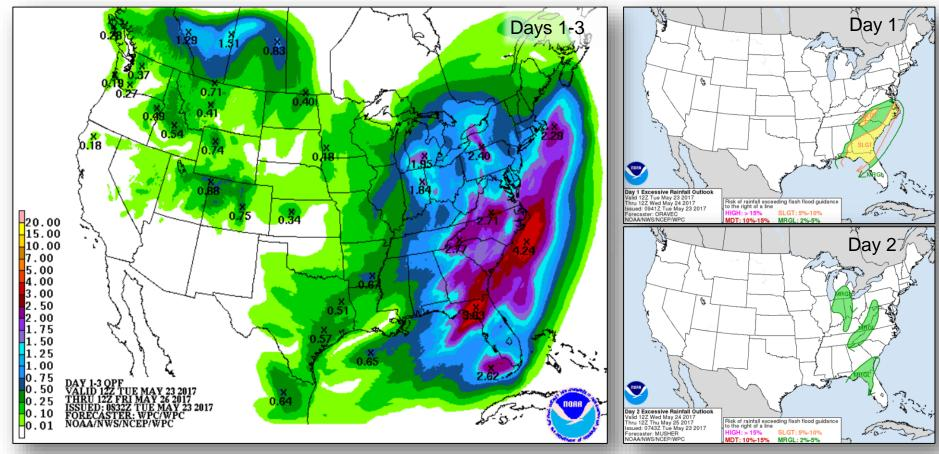
Severe Weather Outlook – Days 1-3





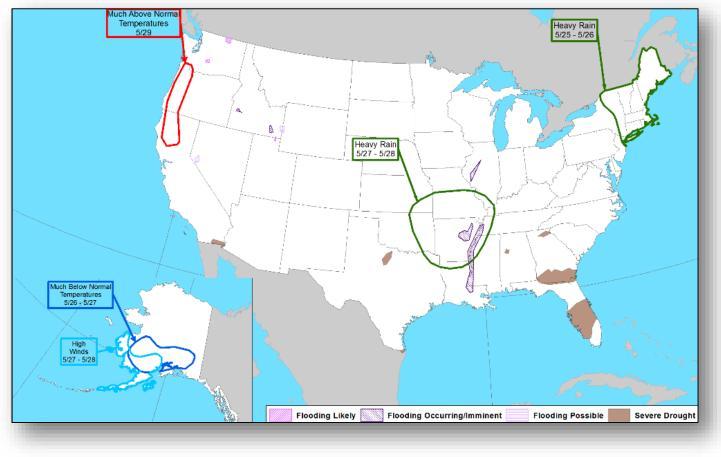
Precipitation Forecast / Flash Flood Risk





Hazards Outlook – May 25-29

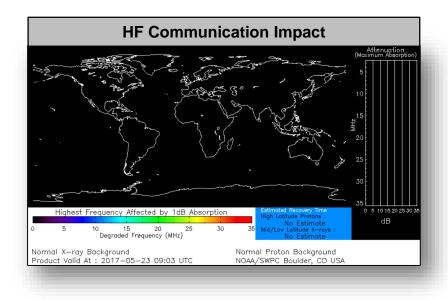





Space Weather



	Space Weather Activity	Geomagnetic Storms	Solar Radiation	Radio Blackouts			
Past 24 Hours	None	None	None				
Next 24 Hours None None None None							
For further information on NOAA Space Weather Scales refer to <u>http://www.swpc.noaa.gov/noaa-scales-explanation</u>							





Joint Preliminary Damage Assessments



Region	State /	Event		Number o	f Counties	Start – End
Region	Location			Requested	Completed	Start – End
	Arkansas	Severe Storms, Tornadoes, and Flooding April 28, 2017 and continuing		21	21	May 10 – May 19
	Arkansas			31	14 (+1)	May 15 – TBD
VI	Oklahoma	Severe Storms, Straight-line Winds, and Flooding April 28-May 2, 2017		5	5	May 8 – May 11
VI				31	31 (+11)	May 8 – May 17
	Okianoma	Tornadoes, Straight-line Winds, Flooding, and Severe Storms	IA	1	0	May 24 – TBD
		May 16, 2017	PA	0	0	N/A
VIII	North Dakota	Spring Flooding	IA	0	0	NA
	NUTIT Dakula	Feb 17 – April 29, 2017	PA	10+1*	0	May 23 – TBD

* Includes 1 PA PDA for the Turtle Mountain Tribe

Declaration Approved

FEMA-4314-DR-MS

- Major Disaster Declaration approved on May 22, 2017
- For severe storms, tornadoes, straight-line winds, and flooding that occurred April 30, 2017
- Provides:
 - o Public Assistance for 9 counties
 - $\circ~$ Hazard Mitigation statewide
- FCO is Joe M. Girot





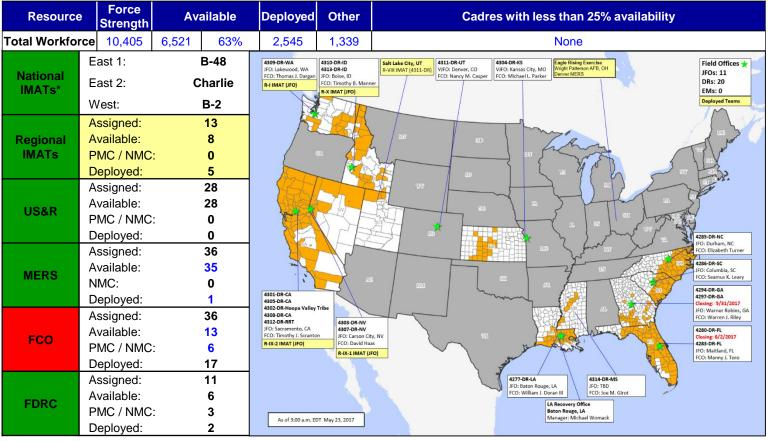
Disaster Requests & Declarations



Declaration Requests in Process	Requests APPROVED (since last report)	Requests DENIED (since last report)	
2	Date Requested	1	0
MS – DR Severe Storms, Tornadoes, Straight-line Winds, and Flooding	May 11, 2017	Declared May 22, 2017	
NH – DR Severe Winter Storm	May 11, 2017		
OK – DR Flooding, Straight-line Winds, Tornadoes, Severe Storms, and Snow	May 16, 2017		

Readiness – Deployable Teams and Assets





*B-2 Status: Assemble ≤ 2-hrs, On Site ≤ 18-hrs; B-48 Status: Assemble and deploy ≤ 48hrs; Charlie Status: No team assemble time requirement

Readiness – Activation Teams



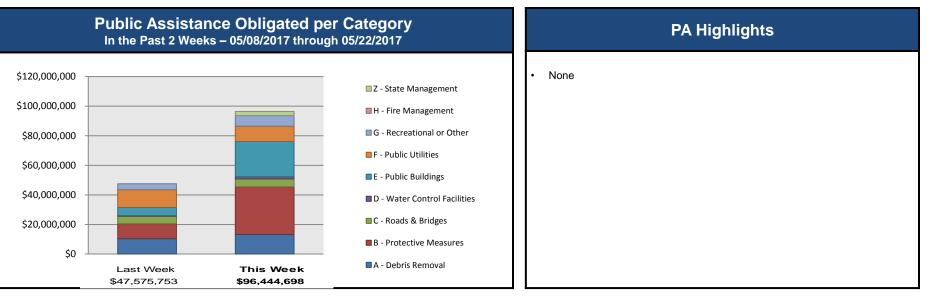
Resource	Status	Total	Status	Activated Team	Activation Level	Activation Times	Reason/Comments
NWC		5	Not Activated				
NRCC		2	Not Activated				NRCS Gold Team – May primary
HLT		1	Not Activated				Deactivated for the season
RWCs/MOCs		10	Not Activated				
RRCCs		10	Not Activated				

Back-up Regions (May 22-28): II, III, and V

Public Assistance Grant Program



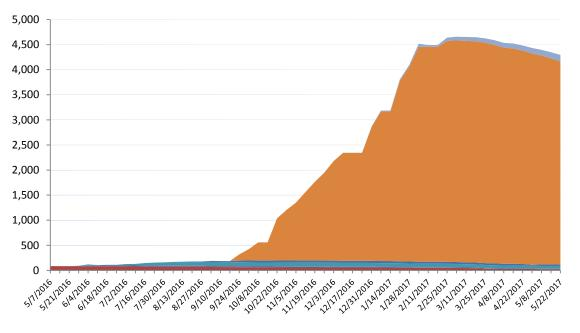
	PA Project Worksheets Obligated in past week, as of 05/22/17 at 1500 EDT										
	Emergeno	Emergency Work Permanent Work									
PA Category	A - Debris Removal	B - Protective Measures	C - Roads & Bridges	- Roads & Bridges D - Water Control Facilities E - Public Buildings F - Public Utilities G - Recreational or Other H					Z - State Management	Total	
Number Of PWs Obligated	89	63	67	10	52	32	29	0	4	346	
Federal Share Obligated	\$13,276,668	\$32,169,606	\$5,359,561	\$1,453,650	\$23,880,257	\$10,290,903	\$7,199,466	\$0	\$2,814,586	\$96,444,698	



Direct Housing

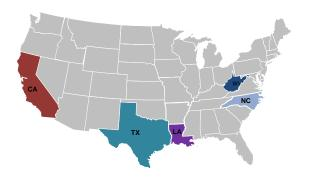


Total Households in FEMA Direct Housing per State Past Year per Week, 05/07/2016 – 05/22/2017, There are currently 4,295 Households Occupying 4,295 Temporary Units



■ 4240-CA ■ 4263-LA ■ 4266-TX ■ 4273-WV ■ 4277-LA ■ 4285-NC

DR	IA Declaration Date		
4240-CA	9/22/2015	3/22/2017	24 ()
4263-LA	3/13/2016	9/13/2017	7 ()
4266-TX	3/19/2016	9/19/2017	57 ()
4273-WV	6/25/2016	12/26/2017	32 ()
4277-LA	8/14/2016	2/14/2018	4051 (-55)
4285-NC	10/10/2016	4/10/2018	129 (+7)



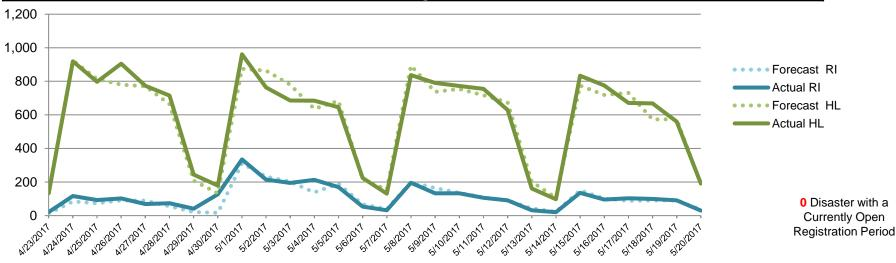
States with Currently Occupied Units

NPSC Activity



5/14/2017 through 5/20/2017							
Call Type	Projected Calls	Actual Calls	Average Speed of Answer	Maximum Delay Time			
Registration Intake:	581	575	:13	2:32			
Helpline:	3,663	3,796	:12	1:31			
Combined:	4,244	4,371	:12	2:32			

NPSC Call Forecasting and Actual Calls Over the Past 4 Weeks 04/23/2017 through 05/20/2017



Individual Assistance Activity



	Individuals and H	ity As Of:	5/22/17	IHP Approved per Category in the Past 2 Weeks – 05/08/2017 through 05/22/2017					
		In Past 7 Days		Cumu	Cumulative		\$900,000		_
		Applicants Approved	Amount Approved	Applicants Approved	Amount Approved	\$800,000	_		_
									Housing - Rental
			# 0.00	0	\$ 0.00	\$700,000	-		Housing -
	Housing Assistance Other Needs	0	\$0.00	0	\$0.00	\$600,000			Repair/Replace
Open	Assistance	0	\$0.00	0	\$0.00	\$600,000			Housing - Other
Registration Period	Total IHP	\$0.00		\$0.00		\$500,000	_		_
	Average IHP								Other Needs -
	Total Max Grants					\$400,000	_		Personal Property Other Needs -
	16 Declarations IHP Pro	ogrammatically Open - Closed				4200 000			Medical/Dental
		gistration *				\$300,000			Other Needs -
Other IHP Active	Housing Assistance Other Needs	199	\$609,237.88			\$200,000	_		Transportation
//01/0	Assistance	49	\$113,618.95						Other Needs - Other
	Total IHP	\$722,856.83				\$100,000			_
						\$0 ⊥	Last Week	This Week	_
	Total IHP Approved in Past Week	\$722,8	356.83				\$796,061	\$722,857	





FEMA's mission is to support our citizens and first responders to ensure that as a nation we work together to build, sustain, and improve our capability to prepare for, protect against, respond to, recover from, and mitigate all hazards.