The Disaster Center is dedicated to the idea that disaster mitigation is cost effective and individuals pursuing their own interest are the greatest potential force for disaster reduction.

Please consider making a small donation to the Disaster Center



When disaster mitigation is cost effective, we are on the road to bringing disasters to an end.



## **FEMA**

### Daily Operations Briefing Sunday, June 24, 2018 8:30 a.m. EDT

Significant Activity – June 23-24



#### Significant Events: None

#### **Tropical Activity:**

- Atlantic Tropical cyclone activity is not expected in the next 48 hours
- Eastern Pacific Tropical Depression Five-E; Disturbance 1 Medium (40%); Disturbance 2 Medium (50%)
- Central Pacific Tropical cyclone activity is not expected in the next 48 hours
- Western Pacific No activity affecting U.S. interests

#### Significant Weather:

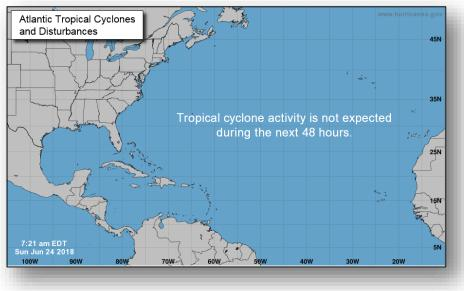
- Severe Thunderstorms Central Rockies and Central Plains into Southern Plains; Upper/Middle Mississippi Valley
- Flash flooding possible Northern/Central Plains; Central/Southern Plains; Upper/Middle Mississippi Valley
- Elevated/Critical fire weather CA, NV, UT, CO, AZ, NM, and TX
- Red Flag Warnings CA, AZ, UT, & CO
- Space Weather Past 24 hours: none; next 24 hours: none

Earthquake Activity: No significant activity

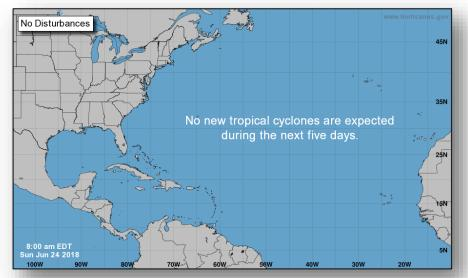
Declaration Activity: None

#### Tropical Outlook – Atlantic





48 Hour Outlook



5 Day Outlook

### Tropical Outlook – Eastern Pacific

#### Tropical Depression Five-E (Advisory 2 as of 8:00 a.m. EDT)

- 655 miles SW off southern tip of Baja California Peninsula, Mexico
- Moving N at 10 mph; max sustained winds 35 mph
- Expected to become a tropical storm today
- Weakening forecast to begin Monday
- No threat to U.S. interests

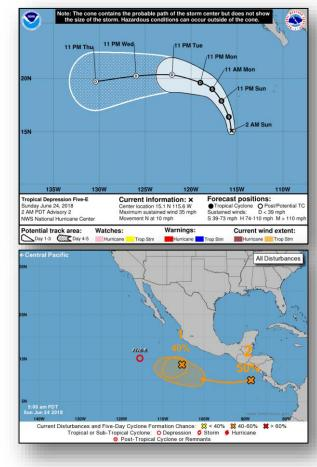
#### Disturbance 1 (as of 8:00 a.m. EDT)

- Several hundred miles SW of Zihuatanejo, Mexico
- Formation chance through 48 hours: Low (20%)
- Formation chance through 5 days: Medium (40%)
- No threat to U.S. interests

#### Disturbance 2 (as of 8:00 a.m. EDT)

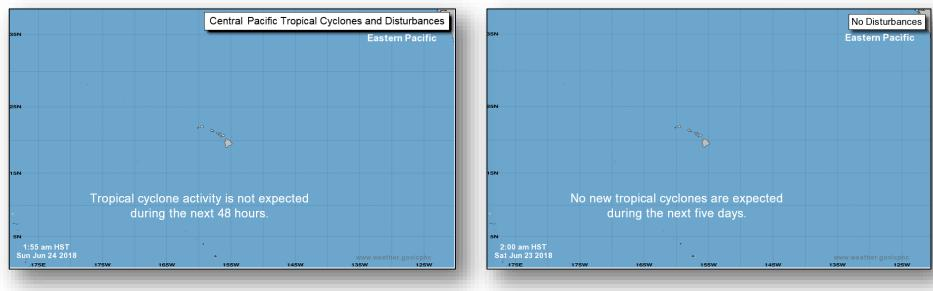
- Tropical wave W of Costa Rica and Nicaragua
- Formation chance through 48 hours: Low (near 0%)
- Formation chance through 5 days: Medium (50%)
- No threat to U.S. interests





### Tropical Outlook – Central Pacific



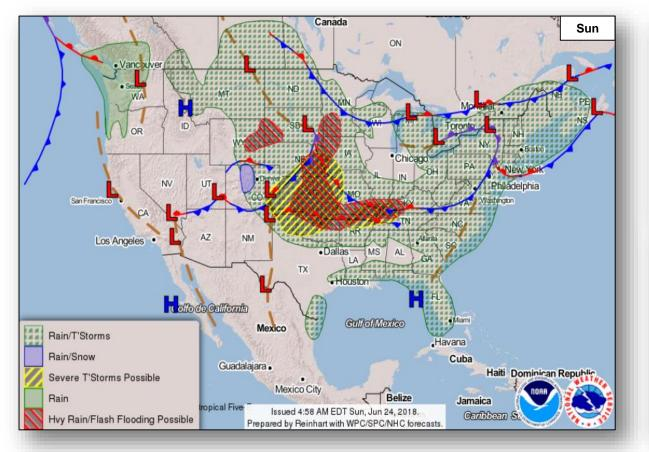


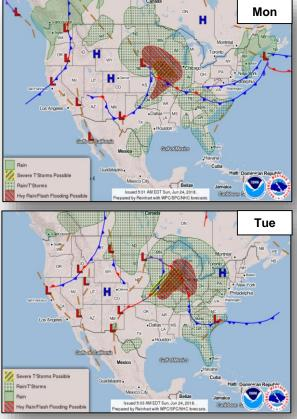
48 Hour Outlook

5 Day Outlook

#### National Weather Forecast

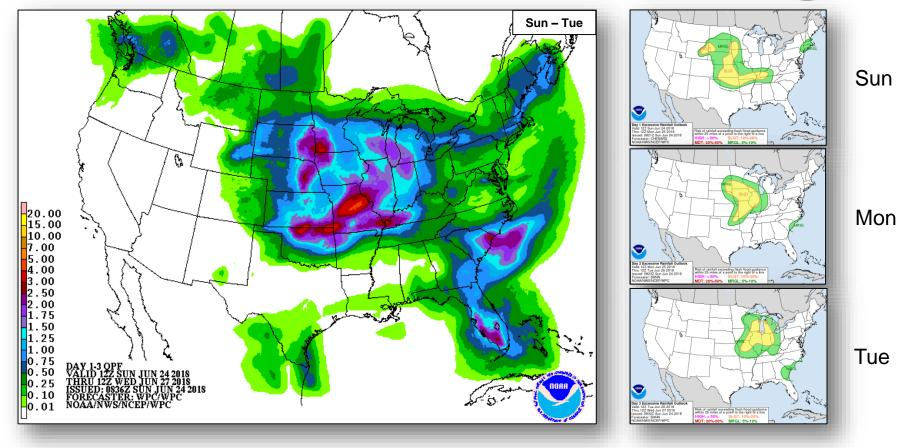






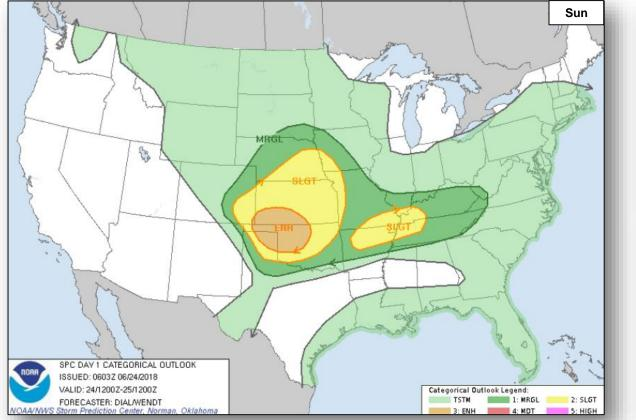
#### Precipitation / Excessive Rainfall Forecast

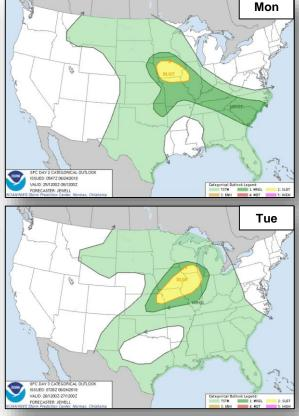




#### Severe Weather Outlook

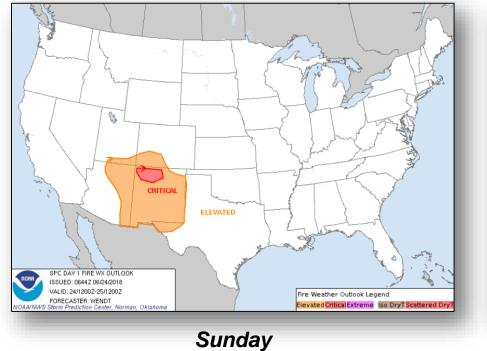


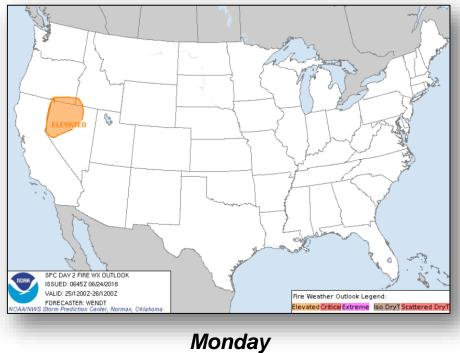




#### Fire Weather Outlook

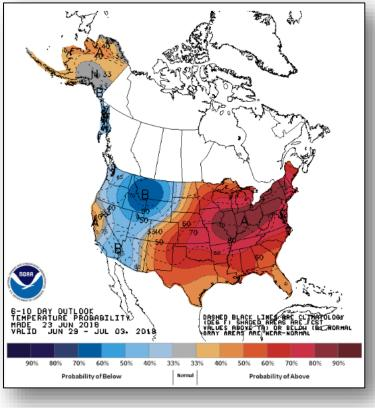




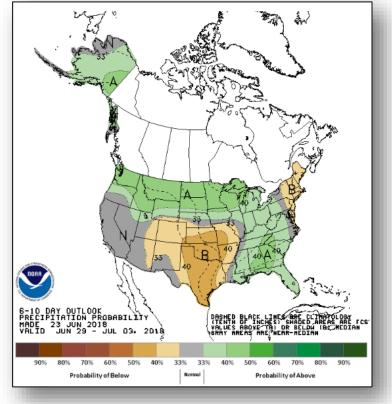


#### Long Range Outlooks – Jun 29 – Jul 3





Temperature Probability




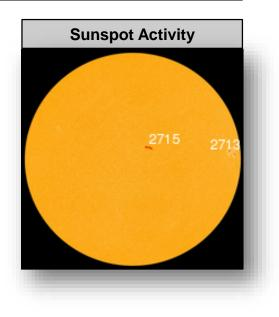
**Precipitation Probability** 

### Space Weather



	Space Weather Activity	Geomagnetic Storms	Solar Radiation	Radio Blackouts		
Past 24 Hours	None	None	None	None		
Next 24 Hours	None	None	None			
For further information on NOAA Space Weather Scales refer to: <u>http://www.swpc.noaa.gov/noaa-scales-explanation</u>						





### Wildfire Summary



Fire Name	FMAG #	Acres	Percent	Evacuations		Fatalities /			
(County)	FIWIAG #	Burned	Contained	(Residents)	Threatened	Damaged	Destroyed	Injuries	
	Oregon (1)								
Graham (Jefferson) <i>FINAL</i>	5243-FM-OR	2,143 (+143)	60% (+60)	Mandatory	204 (200 homes)	0	11 (2 homes)	0 / 0	

#### **Disaster Requests and Declarations**



Declaration Requests in Process	Requests APPROVED (since last report)	Requests DENIED (since last report)				
11	IA	PA	нм	Date Requested	0	0
MA – DR Severe Winter Storm		х	х	April 30, 2018		
NE – DR Severe Winter Storm and Straight-line Winds		Х	Х	May 16, 2018		
OK – DR Severe Storms and Wildfires	x	х	X	May 25, 2018		
MA – DR Severe Winter Storm and Snowstorm		х	х	June 12, 2018		
Federated States of Micronesia (FSM) – Flooding *Request made pursuant to the Compacts of Free Association, not under Stafford Act.				June 13, 2018		
MD – DR Severe Storms and Flooding		х	x	June 13, 2018		
SD – DR Severe Storms and Flooding		Х	Х	June 14, 2018		
MT – DR Flooding		Х	x	June 18, 2018		
VT – DR Severe Storm and Flooding		х	Х	June 21, 2018		
PA – DR Severe Storms, Flooding, and Landslides		Х	Х	June 22, 2018		
LA – DR Severe Storms, Tornadoes, and Straight-line Winds (Appeal)		x	x	June 22, 2018		

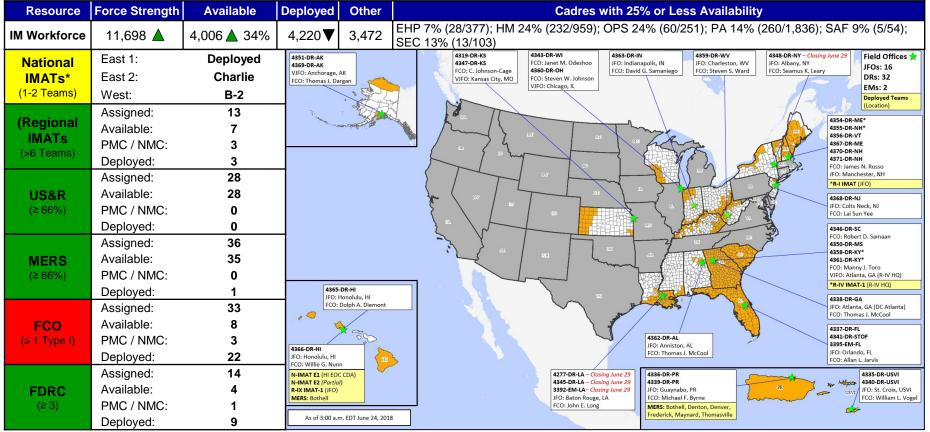
### Joint Preliminary Damage Assessments



Pagian	State /	Event	IA / PA	Number of Counties		Start – End	
Region	Location	Event		Requested	Completed		
	СТ	Tornadoes and Severe Storms	IA	3	3	6/11 – 6/15	
		May 15, 2018	PA	3	0	6/11 – TBD	
MD		Severe Weather	IA	0	0	N/A	
		May 27, 2018 and continuing	PA	3	2	5/31 – TBD	
	WV	Severe Weather and Flooding May 28, 2018	IA	0	0	N/A	
			PA	8	8	6/18 – <mark>6/22</mark>	
V	V MI	Severe Storms and Flooding	IA	3	0	6/26 – TBD	
V		June 17, 2018	PA	3	0	6/26 – TBD	
x	AK	Ice Jam	IA	0	0	N/A	
^		May 11, 2018	PA	1	0	6/21 – TBD	

### Readiness – Deployable Teams and Assets





\* B-2 Status: Assemble  $\leq$  2-hrs, On Site  $\leq$  18-hrs; B-48 Status: Assemble and deploy  $\leq$  48hrs; Charlie Status: No team assemble time requirement

### FEMA Readiness – Activation Teams



Sta	tus	Activated Team	Activation Level	Activation Times	Reason / Comments
<b>NWC</b> (5 Teams)	Steady State				
<b>NRCC</b> (2 Teams)	Available				
<b>HLT</b> (1 Team)	Activated				
RWC / MOCs (10 Regions)	Steady State				
<b>RRCCs</b> (10 Regions)	Available				

Backup Regions: VII, V, and VIII



# FEMA's mission is helping people before, during, and after disasters.