The Disaster Center is dedicated to the idea that disaster mitigation is cost effective and individuals pursuing their own interest are the greatest potential force for disaster reduction.

Please consider making a small donation to the Disaster Center



When disaster mitigation is cost effective, we are on the road to bringing disasters to an end.



# **FEMA**

## Daily Operations Briefing Saturday, December 16, 2017 8:30 a.m. EST

Significant Activity – Dec 15-16



Significant Events: Wildfires - southern California

**Tropical Activity:** 

• Western Pacific - No activity affecting U.S. interests

Significant Weather:

- Elevated to Critical Fire Weather conditions CA, Central and Southern Plains
- Red Flag Warnings CA
- Space Weather:
  - Past 24 hours: None
  - o Next 24 hours: None

Earthquake Activity: No significant activity

Declaration Activity: None

### Thomas Fire – California



Fire Name	FMAG #	Acres	Percent	Evacuations		Fatalities		
(County)	(Approved Date)	Burned	Contained	(Residents)	Threatened	Damaged	Destroyed	/ Injuries
Thomas (Ventura and Santa Barbara)	5224-FM-CA Dec 5, 2017	252,600 (+3,000)	35%	Mandatory 93k	18,000	185 Homes 44 Other	746 Homes 241 Other	2/0

Situation: Burning in Santa Barbara (pop. 445k) and Ventura (pop. 851k) counties

#### Impacts

- · Evacuations remain in effect for over 93k residents
- Shelters: 2 open / 283 (+4) occupants (ARC Shelter Count as of 6:16 a.m. EST)
- · A boil water advisory remains in effect for both counties

#### State/Local Response

- · Governor declared a State of Emergency; National Guard deployed
- CA & NV EOCs at Partial Activation (CA wildfires)
- UT EOC at Monitoring (CA wildfires)

#### FEMA Response

- Emergency Disaster Declaration approved on December 8, 2017
- Region IX RWC at Steady State; RRCC not activated
- Region IX IMAT-1 & 2 deployed to CA EOC
- Region IX LNO & Bothell MERS deployed to Southern Regional EOC
- Defense Coordinating Element (DCE) activated
- IA PDAs for four counties began December 15, 2017



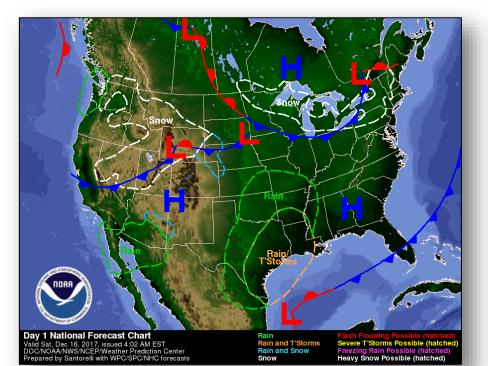
### Wildfire Summary



Fire Name	FMAG #	Acres	Percent	Evacuations		Fatalities				
(County)	(Approved Date)	Burned	Contained	(Residents)	Threatened	Damaged	Destroyed	/ Injuries		
	South Dakota (1)									
Legion Lake (Custer) <b>FINAL</b>	5229-FM-SD Dec 13 ,2017	53,875	80%	Mandatory	72 Homes 3 Other	0	3 Other	0 / 1		

#### National Weather Forecast





Today



Day 2 National Forecast Chart Valid Sun, Dec 17, 2017, issued 4:10 AM EST Sat, Dec 16, 2017 DOC/NOANWS/NCEP/Weather Prediction Center Prepared by Santorelli with WPC/SPC/NHC forecasts

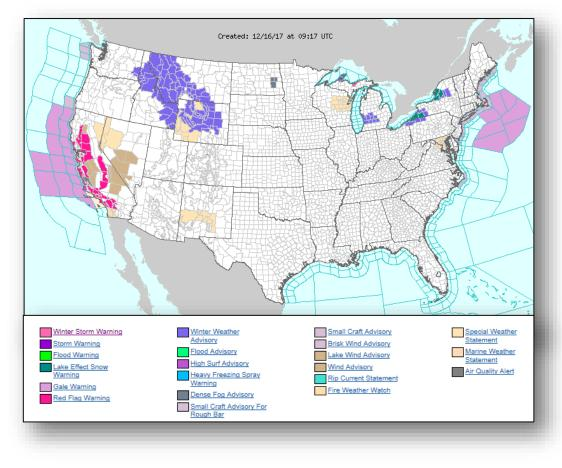
Rain and T'Storms Rain and Snow Snow

Severe T'Storms Possible (hatche Freezing Rain Possible (hatched) Heavy Snow Possible (hatched)

#### **Tomorrow**

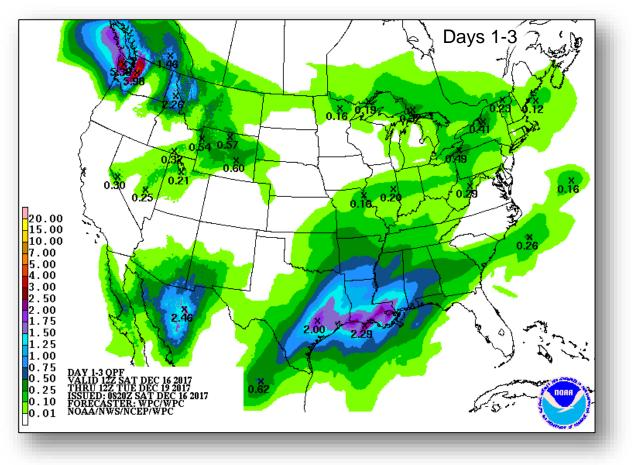
### Active Watches and Warnings

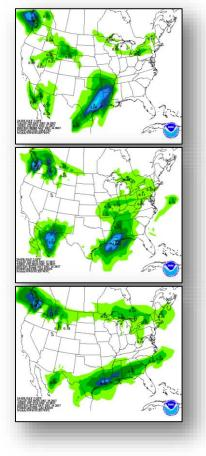




#### **Precipitation Forecast**







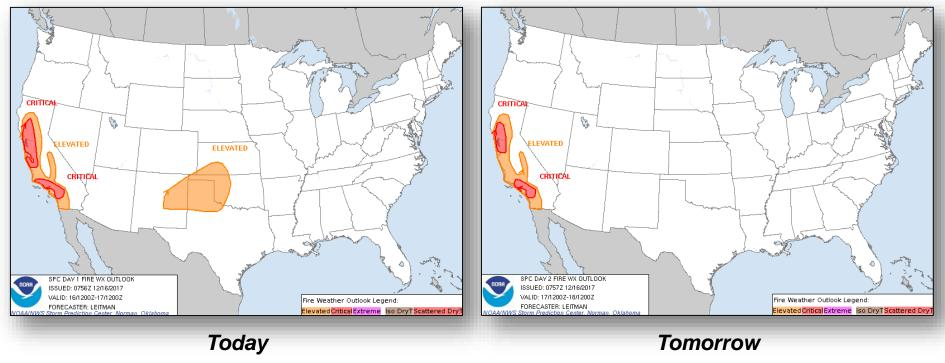
Day 1

Day 2

Day 3

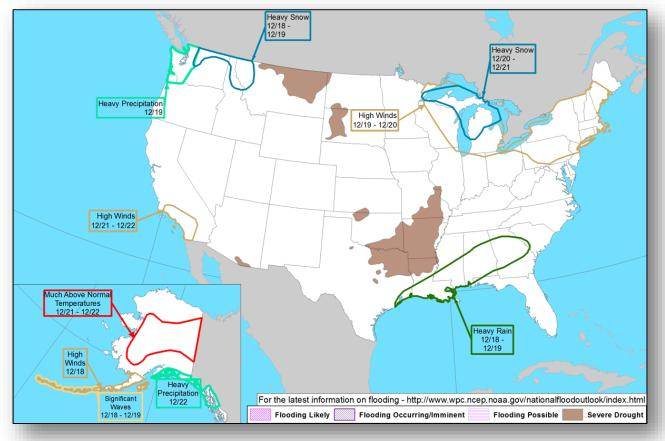
#### Fire Weather Outlook





#### Hazards Outlook – Dec 18-22






### Space Weather



	Space Weather Activity	Geomagnetic Storms	Solar Radiation	Radio Blackouts				
Past 24 Hours	None	None	None	None				
Next 24 Hours None None None None								
For further information on NOAA Space Weather Scales refer to <u>http://www.swpc.noaa.gov/noaa-scales-explanation</u>								





### Joint Preliminary Damage Assessments



Region	State /	Event		Number o	f Counties	Start – End	
	Location			Requested	Completed		
IX	CA Wildfires December 4, 2017 and continuing		IA	4	0	12/15-TBD	
			PA	0	0	N/A	

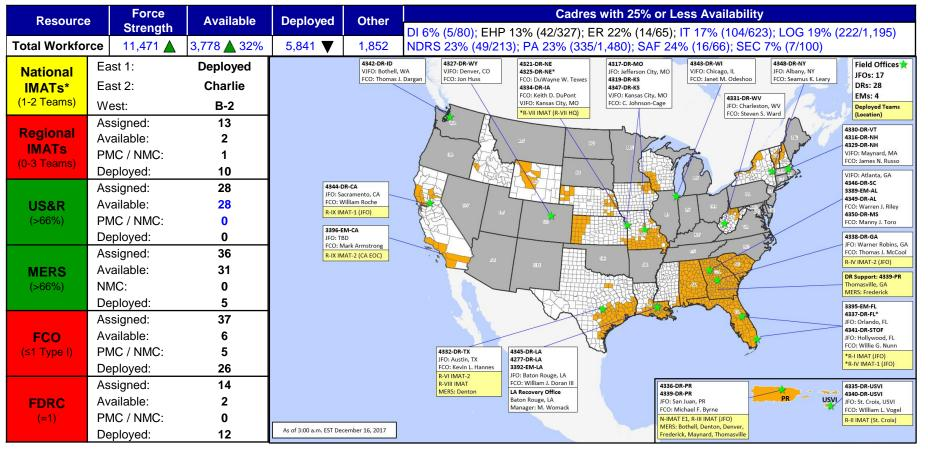
#### Disaster Requests & Declarations



Declaration Requests in Pro	Requests APPROVED (since last report)	Requests DENIED (since last report)				
6	IA	PA	нм	Date Requested	0	0
MT – DR Wildfires		х	x	November 15, 2017		
NH – DR Severe Storms and Flooding		х	x	November 27, 2017		
VT – DR Severe Storms and Flooding		х	x	November 27, 2017		
AK – DR Severe Storm		х	x	November 27, 2017		
ME – DR Severe Storms and Flooding		х	x	November 30, 2017		
Pueblo of Acoma – DR Severe Storms and Flooding			x	November 30, 2017		

### Readiness – Deployable Teams and Assets





\*B-2 Status: Assemble  $\leq$  2 hours, On Site  $\leq$  18 hours; B-48 Status: Assemble and deploy  $\leq$  48 hours; Charlie Status: No team assemble time requirement

#### FEMA Readiness – Activation Teams



Resource	Status	Total	Status	Activated Team	Activation Level	Activation Times	Reason / Comments
NWC		5	Steady State				
NRCC		2	Not Activated				
HLT		1	Not Activated				
RWCs/MOCs		10	Steady State				
RRCCs		10	Not Activated				

#### Back-up Regions: V and VI





FEMA's mission is to support our citizens and first responders to ensure that as a nation we work together to build, sustain, and improve our capability to prepare for, protect against, respond to, recover from, and mitigate all hazards.