The Disaster Center is dedicated to the idea that disaster mitigation is cost effective and individuals pursuing their own interest are the greatest potential force for disaster reduction.

Please consider making a small donation to the Disaster Center



When disaster mitigation is cost effective, we are on the road to bringing disasters to an end.



FEMA Daily Operations Briefing Wednesday, December 17, 2014 8:30 a.m. EST

Significant Activity: Dec 16 – 17



Significant Events: No significant activity

Significant Weather:

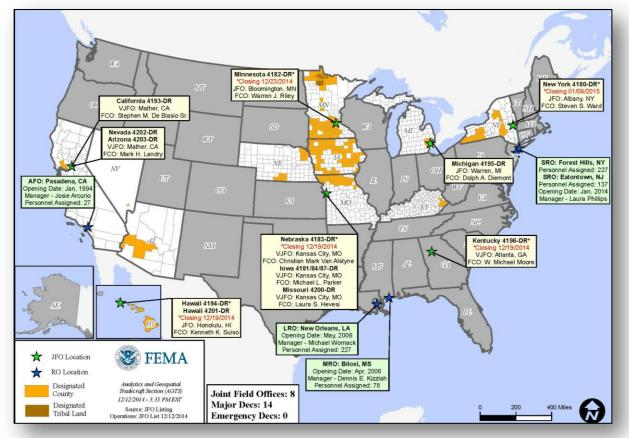
- Heavy snow possible Central Plains and Northeast
- Snow Northern Intermountain/Central Great Basin to Rockies and Ohio Valley
- Rain and thunderstorms Southern Plains to Lower Mississippi Valley
- Rain and snow West Coast to Southwest; Southern Rockies; Tennessee Valley; southern New England
- Critical Fire Weather Areas: none; Red Flag Warnings: none
- Space Weather: Past 24 hours Moderate: R2/Radio blackouts observed; next 24 hours Minor: R1/Radio blackouts predicted

Disaster Activity: None

FEMA Readiness: No significant changes

Open Field Offices as of Dec 17





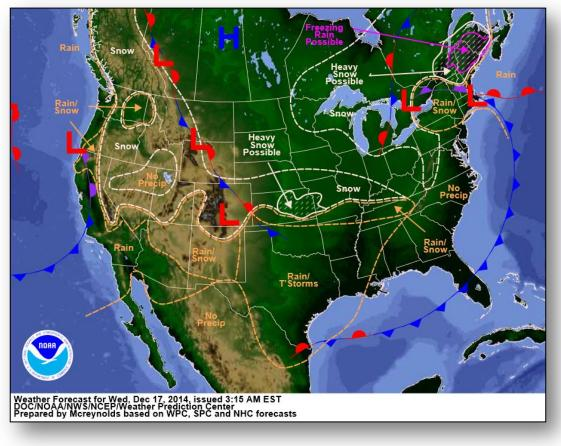
Disaster Requests & Declarations



Declaration Requests in Process	Requests APPROVED (since last report)	Requests DENIED (since last report)	
1	Date Requested	0	0
NY – DR Severe Winter Storms, Snowstorm, and Flooding	December 11, 2014		

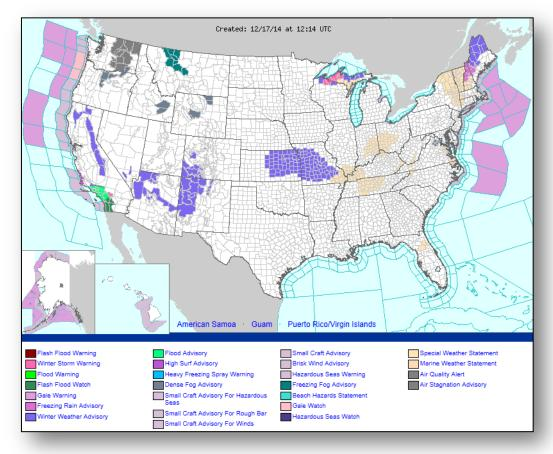
National Weather Forecast





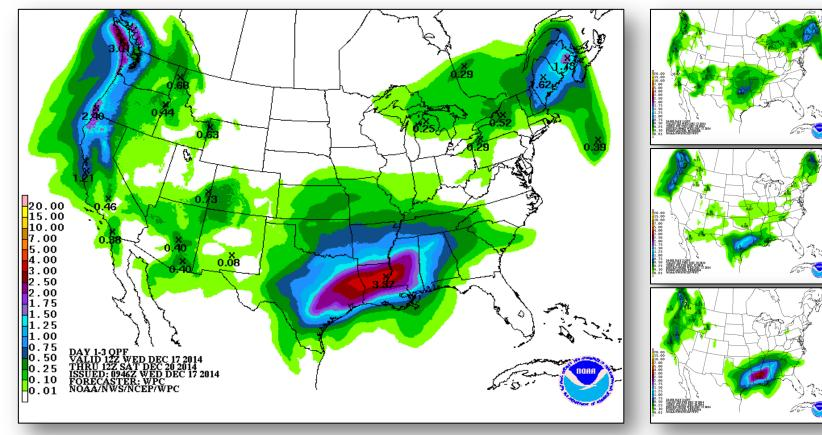
Active Watches/Warnings





Precipitation Forecast – 3 Day





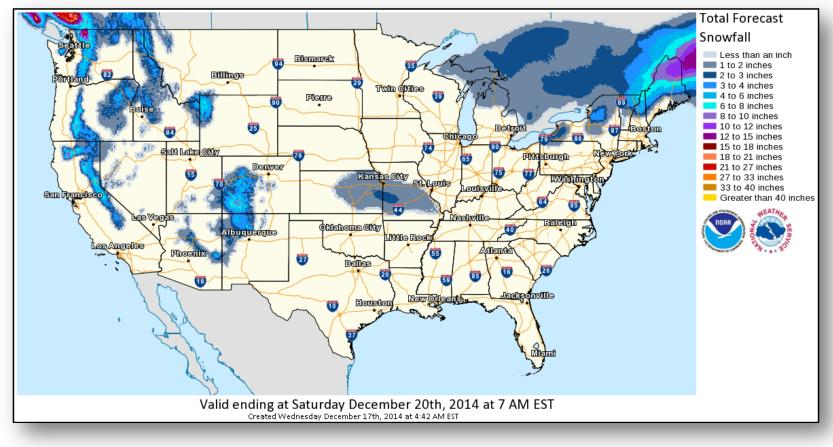
Day 1

Day 2

Day 3

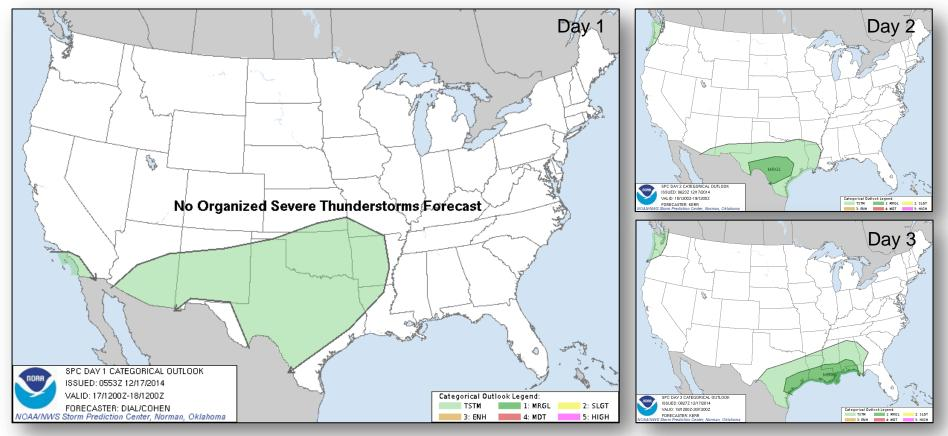
Total Forecast Snowfall





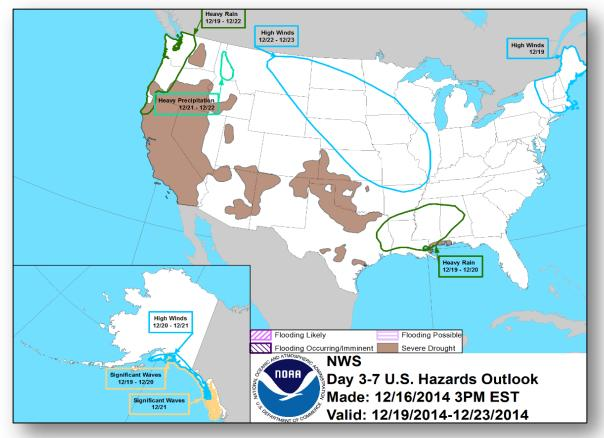
Convective Outlook, Days 1-3





Hazard Outlook: Dec 19-23

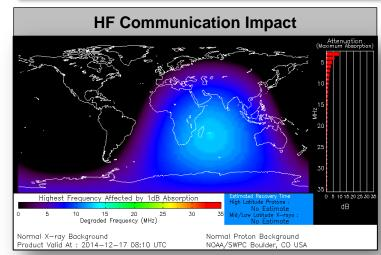


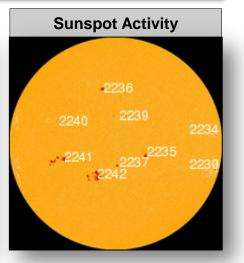


Space Weather



NOAA Scales Activity (Range: 1/minor to 5/extreme)	Past 24 Hours	Current	Next 24 Hours
Space Weather Activity:	Moderate	None	Minor
Geomagnetic Storms	None	None	None
Solar Radiation Storms	None	None	None
Radio Blackouts	R2	None	R1





FEMA Readiness – Deployable Teams /Assets



Deployable Teams/Assets											
Resource	Status	Total	FMC Available				Partially Available	Not Available	Detailed Deployed Activated	Comments	Rating Criterion
FCO		40	15	38%	0	3	22		OFDC Readiness: <u>FCO Green Yellow Red</u> Type 1 3+ 2 1 Type 2 4+ 3 2		
FDRC		10	7	70%	0	0	3		Type 2 4+ 3 2 Type 3 4 3 2 EDRC 3 2 1		
US&R		28	27	96%	0	1	0	NM-TF1 (Red – Personnel shortages)	Green = Available/FMC Yellow = Available/PMC Red = Out-of-Service Blue = Assigned/Deployed		
National IMAT		3	1	33%	0	0	2	 IMAT East 1 – Deployed to FEMA HQ IMAT West – Deployed to GA 	Green: 3 avail Yellow: 1-2 avail Red: 0 avail (Individual N-IMAT red if 50% of Section Chiefs and/or Team Leader is unavailable for deployment.)		
Regional IMAT		13	8	62%	1	3	1	Partially Mission Capable (PMC): • Region VI-1 <u>Not Mission Capable (NMC):</u> • Regions IV-3, V & IX-1 (personnel shortages) <u>Deployed</u> • Region IX-2 to CA	 Green: 7 or more avail Yellow: 4 - 6 teams available Red: > 8 teams deployed/unavailable <i>R-IMAT also red if TL Ops/Log Chief is unavailable and has no qualified replacement.</i> 		
MCOV		60	59	98%	0	1	0		Green = 80 – 100% avail Yellow = 60 – 79% avail Red = 59% or below avail Readiness remains 95%		

FEMA Readiness – National/Regional Teams



National/Regional Teams																	
Resource	Status	Total	FMC Available		-		-				al		Partially Available	Not Available	Deployed/ Activated	Comments	Rating Criterion
NWC		5	5	100%	0	0	Activated	Enhanced Watch (day only)	- • Green = FMC								
NRCC		2	344	89%	0	44	Not Activated		• Yellow = PMC • Red = NMC								
HLT		1	N/A	N/A	0	0	Not Activated										
DEST							Not Activated										
RRCCs		10	10	100%	0	0	Not Activated										
RWCs/MOCs		10	10	100%	0	0	Not Activated										



FEMA's mission is to support our citizens and first responders to ensure that as a nation we work together to build, sustain, and improve our capability to prepare for, protect against, respond to, recover from, and mitigate all hazards.