The Disaster Center is dedicated to the idea that disaster mitigation is cost effective and individuals pursuing their own interest are the greatest potential force for disaster reduction.

Please consider making a small donation to the Disaster Center



When disaster mitigation is cost effective, we are on the road to bringing disasters to an end.



FEMA Daily Operations Briefing Saturday, December 6, 2014 8:30 a.m. EST

Significant Activity: Dec 5-6



Significant Events: None

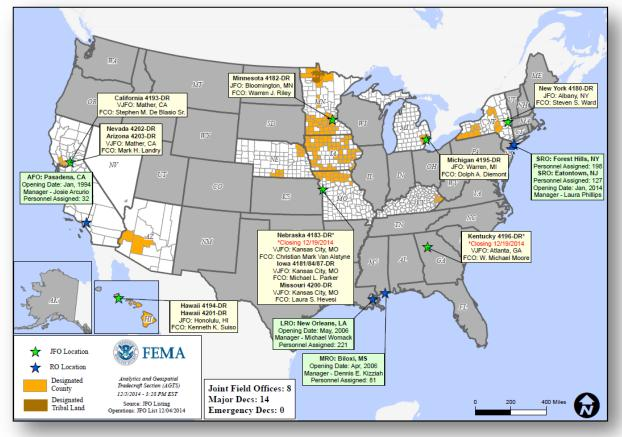
Significant Weather:

- Freezing rain possible Pacific Northwest; Northeast/Mid Atlantic
- Heavy snow possible Northeast; Northern/Central Rockies
- Scattered thunderstorms Southeastern U.S., Mid-Atlantic
- Critical/Elevated Fire Weather Areas: None; Red Flag Warnings: None
- Space Weather: Past 24 hours minor, R1 radio blackouts occurred; next 24 hours no space weather predicted

FEMA Readiness: No changes

Open Field Offices as of Dec 6





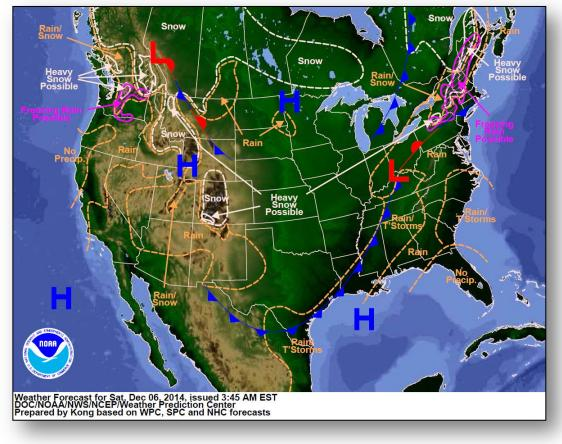
Joint Preliminary Damage Assessments



_ ·	State /			Number o			
Region	Location	Event	IA/PA	Requested	Complete	Start – End	
II	NY	Lake Effect Snow and Flooding Nov 16 – 25, 2014	PA	3	3	12/1 – 12/5	

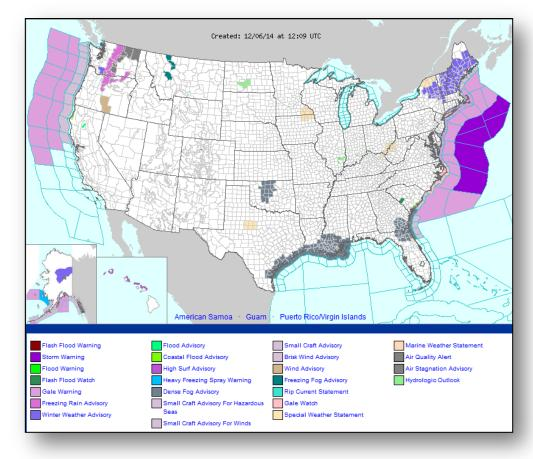
National Weather Forecast





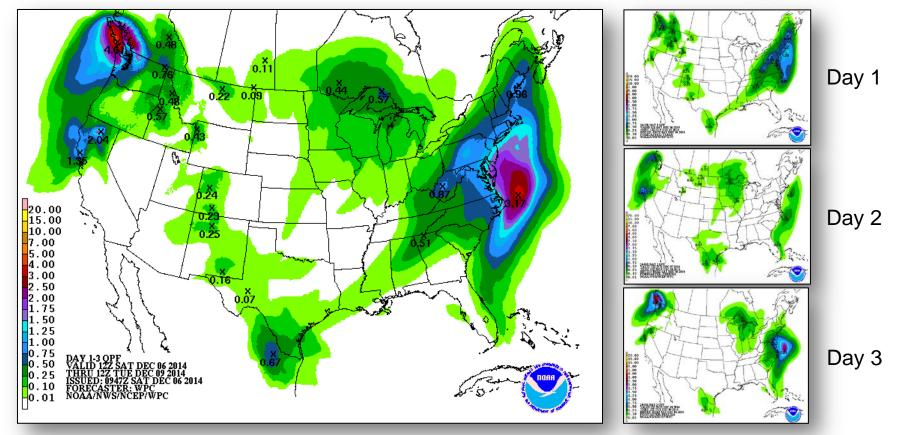
Active Watches/Warnings





Precipitation Forecast – 3 Day





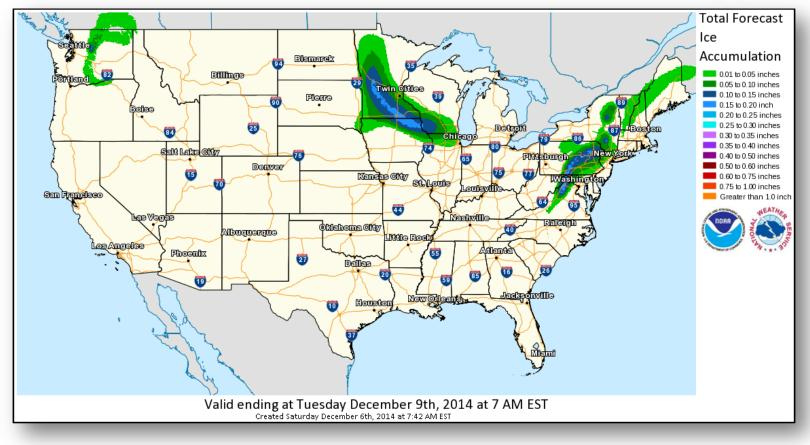
Total Forecast Snowfall





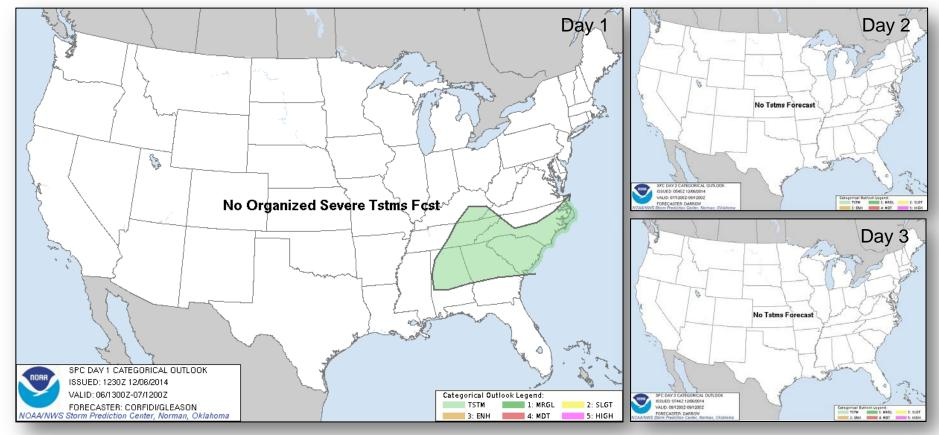
Total Forecast Ice Accumulation





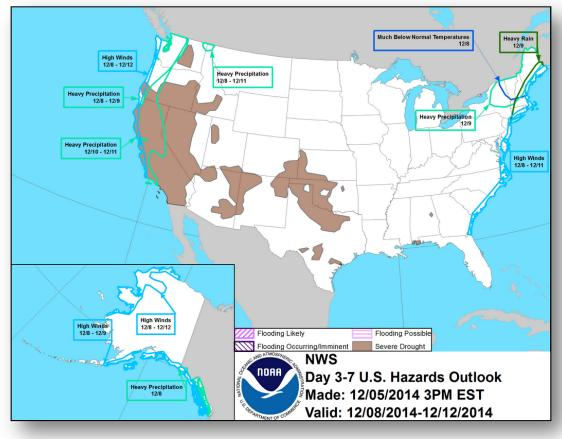
Convective Outlook, Days 1-3





Hazard Outlook: Dec 8-12

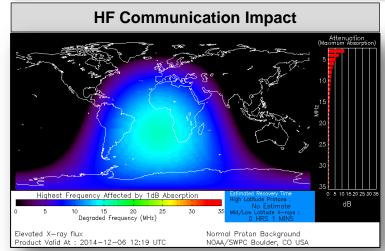





Space Weather



NOAA Scales Activity (Range: 1/minor to 5/extreme)	Past 24 Hours	Current	Next 24 Hours
Space Weather Activity:	Minor	None	None
Geomagnetic Storms	None	None	None
Solar Radiation Storms	None	None	None
Radio Blackouts	R1	None	None



Sunspot Activity



FEMA Readiness – Deployable Teams /Assets



	Deployable Teams/Assets										
Resource	Status	Total	FMC Available		Partially Available	Not Available	Detailed Deployed Activated	Comments	Rating Criterion		
FCO		40	15	38%	0	2	23		OFDC Readiness: <u>FCO Green Yellow Red</u> Type 1 3+ 2 1 Type 2 4+ 3 2		
FDRC		10	7	70%	0	0	3		Type 2 4+ 3 2 Type 3 4 3 2 FDRC 3 2 1		
US&R		28	27	96%	0	1	0	 NM-TF1 (Red – Personnel shortages) 	Green = Available/FMC Yellow = Available/PMC Red = Out-of-Service Blue = Assigned/Deployed		
National IMAT		3	1	33%	0	0	2	 IMAT East 1 – Deployed to FEMA HQ IMAT West – Deployed to GA 	Green: 3 avail Yellow: 1-2 avail Red: 0 avail (Individual N-IMAT red if 50% of Section Chiefs and/or Team Leader is unavailable for deployment.)		
Regional IMAT		13	8	62%	1	3	1	Partially Mission Capable (PMC): • Region VI-1 Not Mission Capable (NMC): • Regions IV-3, V & IX-1 (personnel shortages) <u>Deployed</u> • Region IX-2 to CA	 Green: 7 or more avail Yellow: 4 - 6 teams available Red: > 8 teams deployed/unavailable <i>R-IMAT also red if TL Ops/Log Chief is unavailable and has no qualified replacement.</i> 		
MCOV		60	60	100%	0	0	0		• Green = 80 – 100% avail • Yellow = 60 – 79% avail • Red = 59% or below avail • Readiness remains 95%		

FEMA Readiness – National/Regional Teams



	National/Regional Teams											
Resource	Status	Total	FMC Available		Partially Available	Not Available	Deployed/ Activated	Comments	Rating Criterion			
NWC		5	5	100%	0	0	Activated	Enhanced Watch (day only)	•Green = FMC			
NRCC		2	344	89%	0	44	Not Activated		• Yellow = PMC • Red = NMC			
HLT		1	N/A	N/A	0	0	Not Activated					
DEST							Not Activated					
RRCCs		10	10	100%	0	0	Not Activated					
RWCs/MOCs		10	10	100%	0	0	Not Activated					



FEMA's mission is to support our citizens and first responders to ensure that as a nation we work together to build, sustain, and improve our capability to prepare for, protect against, respond to, recover from, and mitigate all hazards.