The Disaster Center is dedicated to the idea that disaster mitigation is cost effective and individuals pursuing their own interest are the greatest potential force for disaster reduction.

Please consider making a small donation to the Disaster Center



When disaster mitigation is cost effective, we are on the road to bringing disasters to an end.



# **FEMA**

# **Daily Operations Briefing**

Tuesday, December 9, 2014

8:30 a.m. EST

## Significant Activity: Dec 8 – 9



Significant Events: None

#### **Significant Weather:**

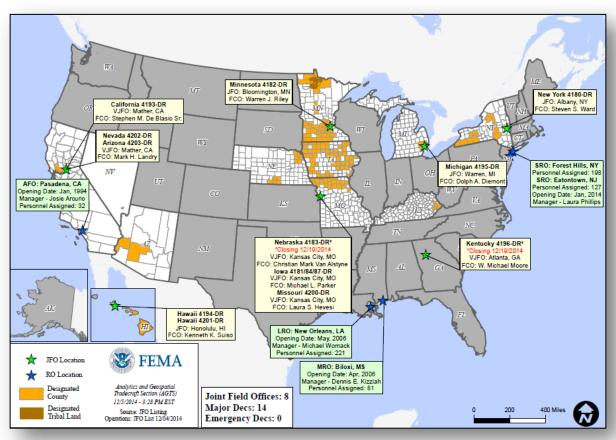
- Freezing rain possible Northern Intermountain/Northern Rockies; Great Lakes to Northeast
- Heavy rain Northern CA to Pacific Northwest and Northern Intermountain
- Flash flooding possible Pacific Northwest; Mid-Atlantic to New England
- Heavy snow Great Lakes to Northeast
- Snow Ohio Valley to Great Lakes
- Critical/Elevated Fire Weather Areas: none; Red Flag Warnings: none
- Space Weather: Past 24 hours none; next 24 hours none

**Declaration Activity: None** 

**FEMA Readiness:** No significant changes

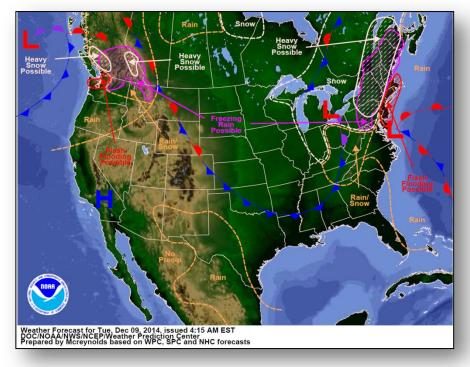
## Open Field Offices as of Dec 9

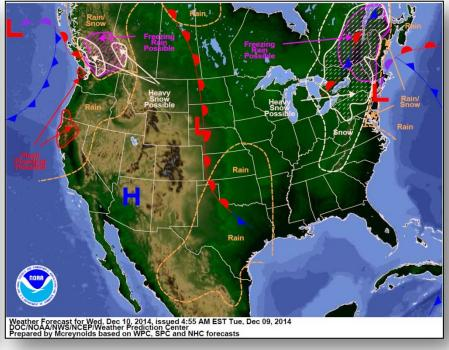




### National Weather Forecast

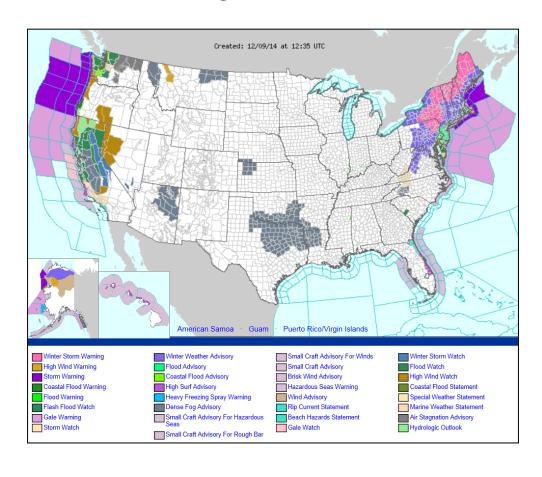






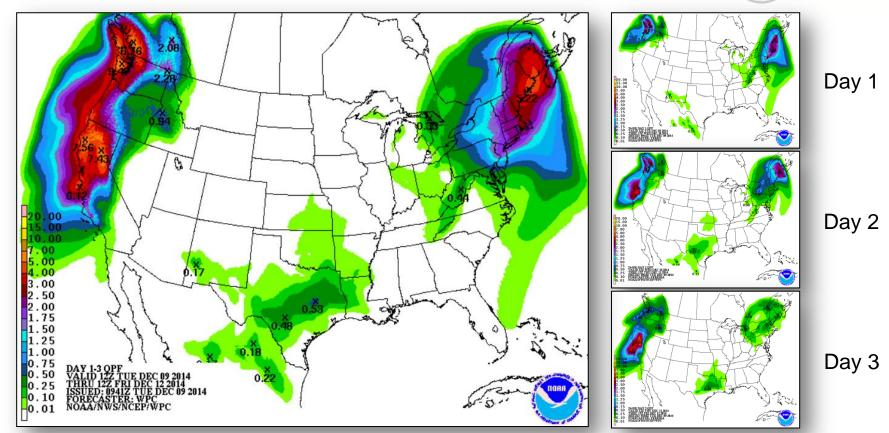
## Active Watches/Warnings





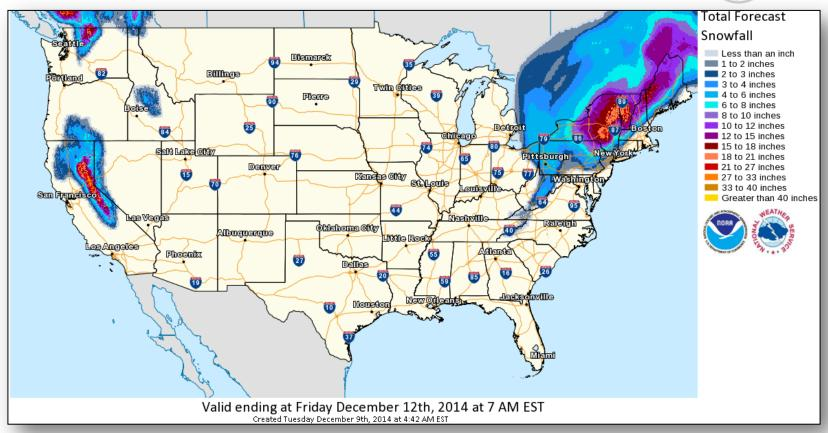
## Precipitation Forecast – 3 Day





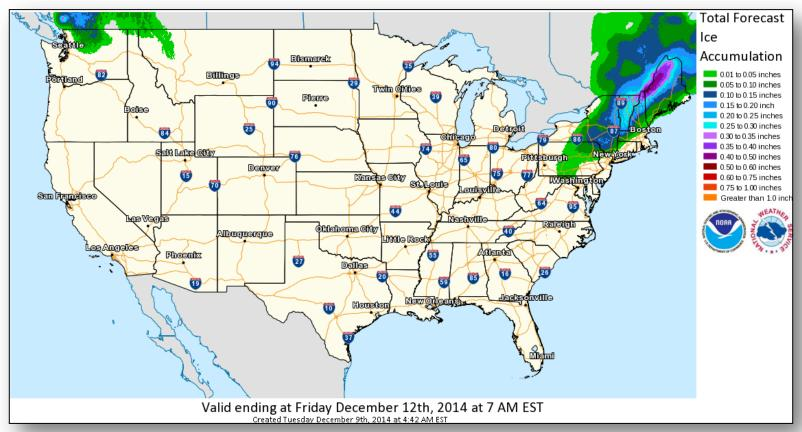
#### Total Forecast Snowfall





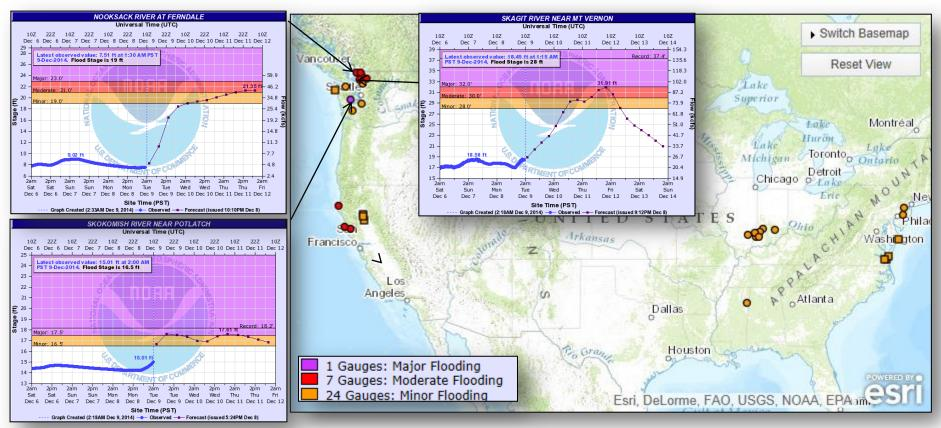
#### Total Forecast Ice Accumulation





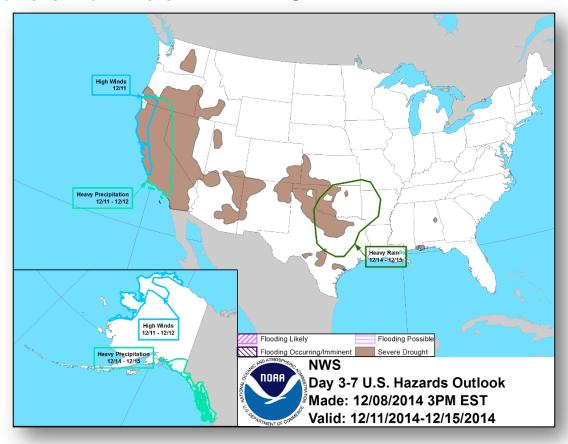
#### River Forecast





## Hazard Outlook: Dec 11 - 15

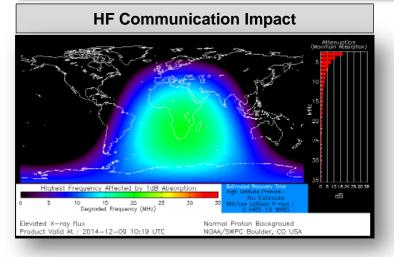





## Space Weather



NOAA Scales Activity (Range: 1/minor to 5/extreme)	Past 24 Hours	Current	Next 24 Hours
Space Weather Activity:	None	None	None
Geomagnetic Storms	None	None	None
Solar Radiation Storms	None	None	None
Radio Blackouts	None	None	None

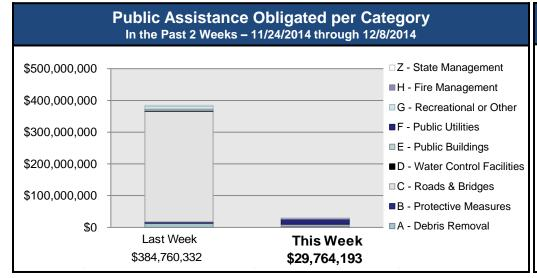




## Public Assistance Grant Program



		PA Project Worksheets Obligated in past week, as of 12/8/2014 at 1400 EDT										
	Emerger	ncy Work		P	ermanent Wor	k						
PA Category	A - Debris Removal	B - Protective Measures	C - Roads & Bridges	D - Water Control Facilities	E - Public Buildings	F - Public Utilities	G - Recreational or Other	H - Fire Management	Z - State Management	Total		
Number Of PWs Obligated	22	20	96	7	9	10	5	0	0	169		
Federal Share Obligated	\$2,759,309.48	\$495,830.52	\$5,050,812.24	\$313,853.12	\$1,232,605.91	\$16,525,325.73	\$358,109.92	\$3,027,390.69	\$955.76	\$29,764,193.37		



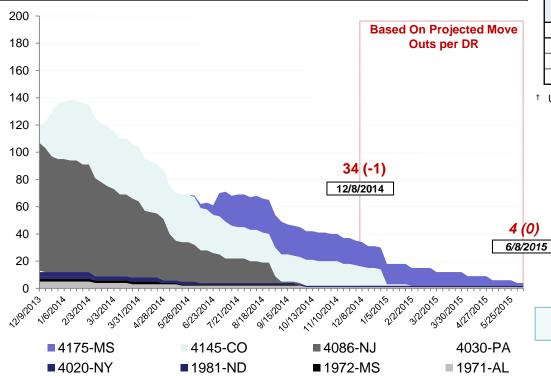
#### **PA Highlights**

 On 12/05 the Cimarron Electric Cooperative was obligated approximately \$10 Million in Public Utilities costs under PA Category F to make repairs to the Watonga Substation damaged as a result of DR-4109

## **Direct Housing**



Total Households in FEMA Direct Housing per State Past Year per Week, 12/9/2013 –12/8/2014, Projected to 6/8/2015 There are currently 34 Households Occupying 37 Temporary Units



DR	IA Declaration Date	Program End Date	Current # of Households in Direct Housing (Weekly Change)
4175-MS	04/30/2014	10/30/2015	18 (0)
4145-CO	09/14/2013	03/14/2015	14 (-1)
4020-NY <sup>†</sup>	08/31/2011	06/01/2013	1 (0)
1971-AL <sup>†</sup>	04/28/2011	10/28/2012	1 (0)

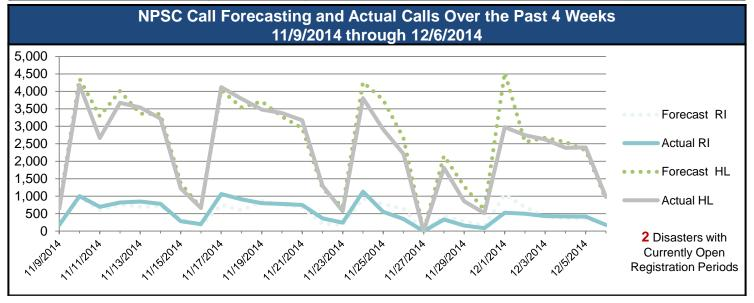
<sup>†</sup> Units are under authority of Department of Justice



## **NPSC** Activity



NPSC Call Activity in the Past Week 11/30/2014 through 12/6/2014									
Call Type Projected Calls Actual Calls Average Answer Maximum Minimum A									
Registration Intake	3,199	2,550	:12	:17	:06				
Helpline	16,143	14,623	:11	:57	:07				
All Calls	19,342	17,173	:11	:37	:07				

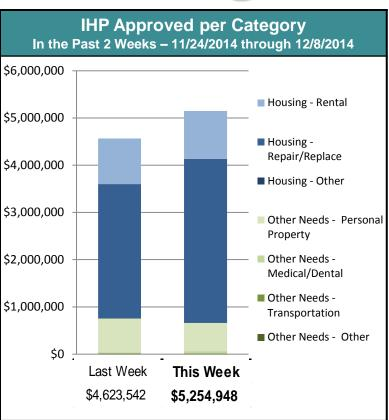


## Individual Assistance Activity



	Individuals and Households Program Activity as of December 8, 2014 at 1500 EDT										
	In Past 7 Days Cumulative										
	Applicants Amount Applicants Amount Approved										
	DR-4193-California	Dec 10/27/1	4   End of Re	g. Period - 12/	26/14						
tion	Housing Assistance	183	\$580,725	2,280	\$7,436,276						
stra	Other Needs Assistance	115	\$67,911	865	\$540,699						
Registration Period	DR-4195-Michigan   I	Dec 9/24/14	End of Reg.	Period – 12/1	4/14*						
A G	Housing Assistance	1,025	\$3,974,939	54,233	\$107,019,155						
Open	Other Needs Assistance	809	\$631,375	39,651	\$30,237,782						
J	Total IHP	\$5,25	4,948	\$145,2	33,913						

<sup>\*</sup> Extended



### FEMA Readiness – Deployable Teams /Assets



	Deployable Teams/Assets										
Resource	Status	Total	FMC Available				Partially Available	Not Available	Detailed Deployed Activated	Comments	Rating Criterion
FCO		40	15	38%	0	3	22		OFDC Readiness:           FCO         Green         Yellow         Red           Type 1         3+         2         1           Type 2         4+         3         2		
FDRC		10	7	70%	0	0	3		Type 3 4 3 2  FDRC 3 2 1		
US&R		28	27	96%	0	1	0	NM-TF1 (Red – Personnel shortages)	Green = Available/FMC     Yellow = Available/PMC     Red = Out-of-Service     Blue = Assigned/Deployed		
National IMAT		3	1	33%	0	0	2	IMAT East 1 – Deployed to FEMA HQ     IMAT West – Deployed to GA	Green: 3 avail     Yellow: 1-2 avail     Red: 0 avail (Individual N-IMAT red if 50% of Section Chiefs and/or Team Leader is unavailable for deployment.)		
Regional IMAT		13	8	62%	1	3	1	Partially Mission Capable (PMC): Region VI-1 Not Mission Capable (NMC): Regions IV-3, V & IX-1 (personnel shortages) Deployed Region IX-2 to CA	Green: 7 or more avail Yellow: 4 - 6 teams available Red: > 8 teams deployed/unavailable R-IMAT also red if TL Ops/Log Chief is unavailable and has no qualified replacement.		
MCOV		60	60	100%	0	0	0		Green = 80 – 100% avail     Yellow = 60 – 79% avail     Red = 59% or below avail     Readiness remains 95%		

## FEMA Readiness – National/Regional Teams



	National/Regional Teams										
Resource	Status	Total	FMC Available				Partially Available	Not Available	Deployed/ Activated	Comments	Rating Criterion
NWC		5	5	100%	0	0	Activated	Enhanced Watch (day only)	- • Green = FMC		
NRCC		2	344	89%	0	44	Not Activated		• Yellow = PMC • Red = NMC		
HLT		1	N/A	N/A	0	0	Not Activated				
DEST							Not Activated				
RRCCs		10	10	100%	0	0	Not Activated				
RWCs/MOCs		10	10	100%	0	0	Not Activated				



FEMA's mission is to support our citizens and first responders to ensure that as a nation we work together to build, sustain, and improve our capability to prepare for, protect against, respond to, recover from, and mitigate all hazards.